Medstar Mobile Healthcare

Fort Worth, TX Client 6511





1515 Center Street Lansing, Mi 48096 1 (877) 583-3100 service@EMSSurveyTeam.com www.EMSSurveyTeam.com

EMS System Report

April 1, 2018 to April 30, 2018

Your Score

95.87

Number of Your Patients in this Report

125

Number of Patients in this Report

7,143

Number of Transport Services in All EMS DB

146

Executive Summary

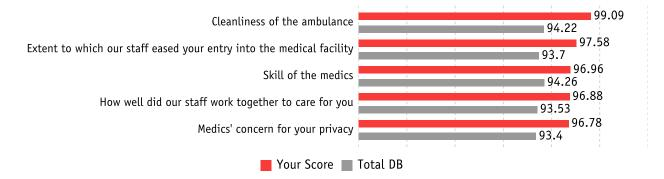
This report contains data from **125 Medstar Mobile Healthcare** patients who returned a questionnaire between **04/01/2018** and **04/30/2018**.

The overall mean score for the standard questions was **95.87**; this is a difference of **3.24** points from the overall EMS database score of **92.63**.

The current score of **95.87** is a change of **0.26** points from last period's score of **95.61**. This was the **17th** highest overall score for all companies in the database.

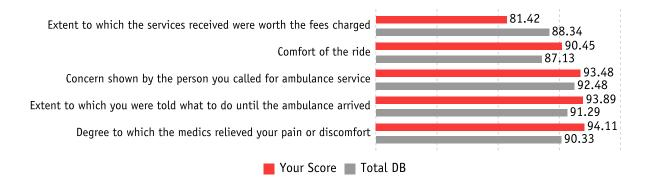
You are ranked **1st** for comparably sized companies in the system.

89.41% of responses to standard questions had a rating of Very Good, the highest rating. **98.38%** of all responses were positive.



5 Highest Scores

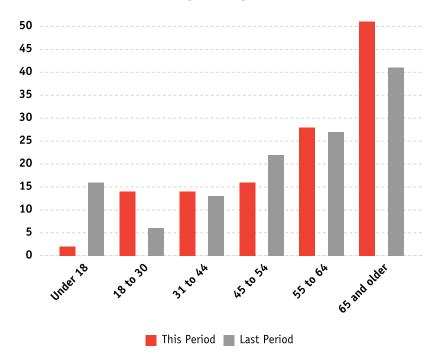
5 Lowest Scores





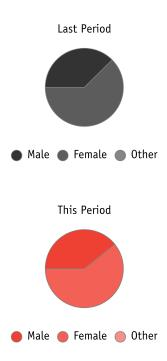
Demographics — This section provides demographic information about the patients who responded to the survey for the current and the previous periods. The information comes from the data you submitted. Compare this demographic data to your eligible population. Generally, the demographic profile will approximate your service population.

		Las	st Period			This	Period	
	Total	Male	Female	Other	Total	Male	Female	Other
Under 18	16	8	8	0	2	0	2	0
18 to 30	6	2	4	0	14	1	13	0
31 to 44	13	7	6	0	14	9	5	0
45 to 54	22	6	16	0	16	5	11	0
55 to 64	27	12	15	0	28	12	16	0
65 and older	41	12	29	0	51	22	29	0
Total	125	47	78	0	125	49	76	0



Age Ranges

Gender

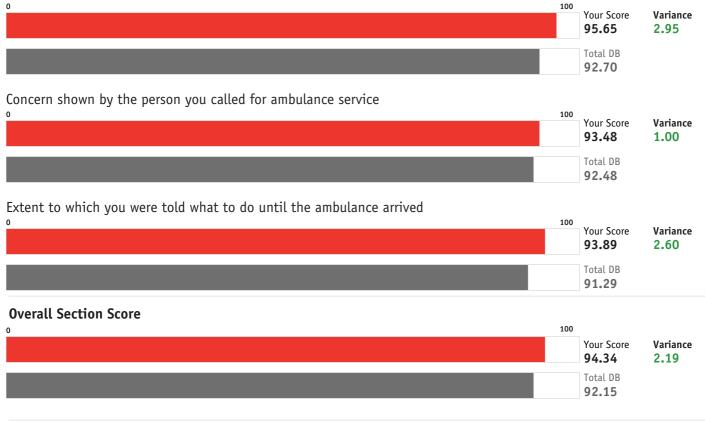




Dispatch Analysis

This report details results concerning dispatch performance. The report contains the mean scores for each survey item. The first column shows the organization score and the total EMS national database score; the second column is your difference from the database score.

Helpfulness of the person you called for ambulance service

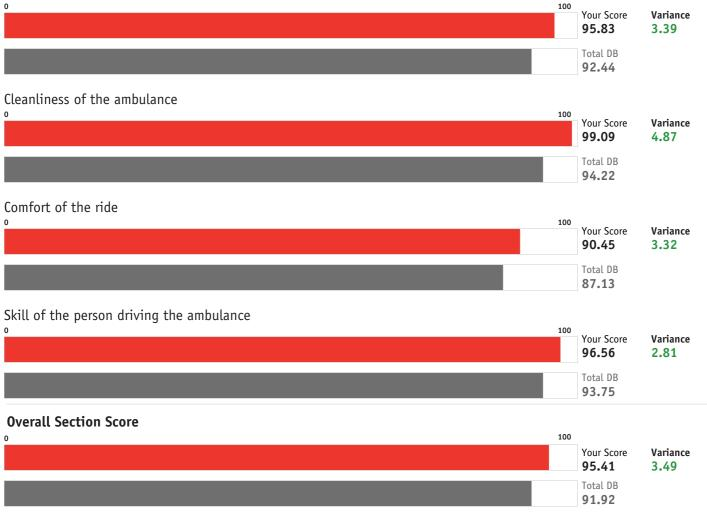




Ambulance Analysis

This report details the section results that concern ambulance performance. The report contains the mean scores for each survey item. The first column shows the organization score and the total database score, the second column is your difference from the database score.

Extent to which the ambulance arrived in a timely manner

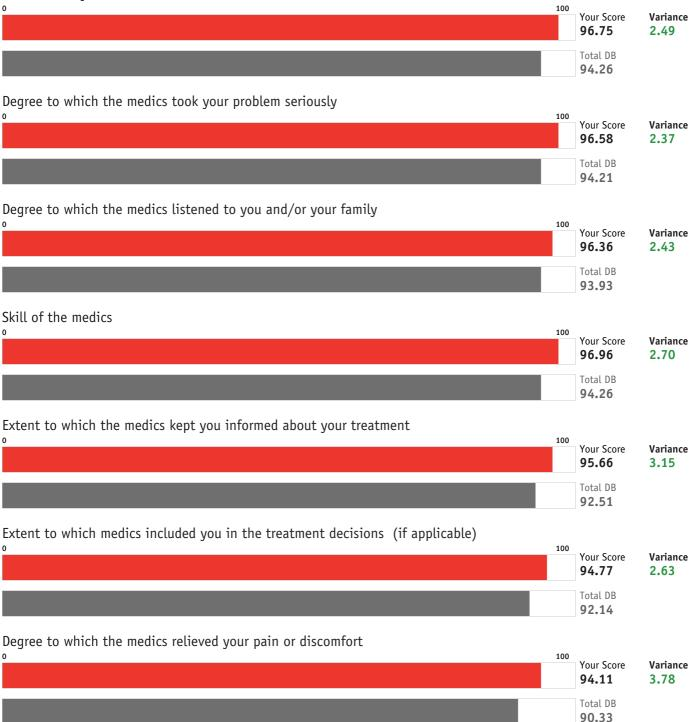




Medic Analysis

This report details the section results that concern medic performance. The report contains the mean scores for each survey item. The first column shows the organization score and the total database score, the second column is your difference from the database score.

Care shown by the medics who arrived with the ambulance





Medic Analysis

This report details the section results that concern medic performance. The report contains the mean scores for each survey item. The first column shows the organization score and the total database score, the second column is your difference from the database score.

Medics' concern for your privacy

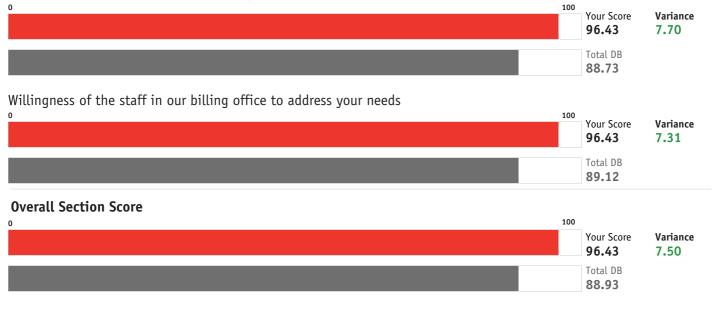




Billing Staff Assessment Analysis

This report details the section results that concern office performance. The report contains the mean scores for each survey item. The first column shows the organization score and the total database score, the second column is your difference from the database score.

Professionalism of the staff in our billing office

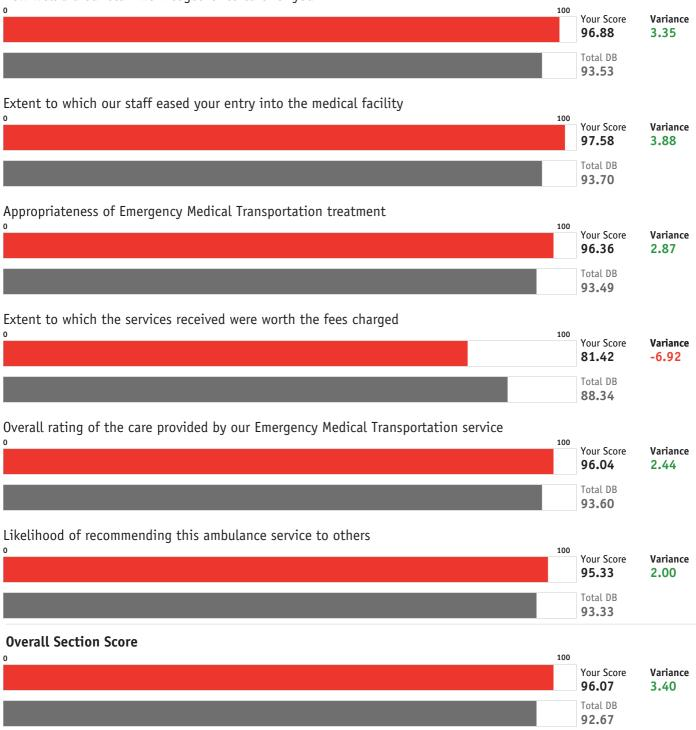




Overall Assessment Analysis

This report details the section results that concern assessment of performance. The report contains the mean scores for each survey item. The first column shows the organization score and the total database score, the second column is your difference from the database score.

How well did our staff work together to care for you





Ý

Question Analysis

This section lists a synopsis of the information about your individual questions and overall scores for this monthly reporting period. The first column shows the company score from the previous period, the second column shows the change, the third column shows your score for this period and the fourth column shows the total Database score.

Dispatch Analysis	Last Period	0	This Period	Total DB
Helpfulness of the person you called for ambulance service	90.87	4.78	95.65	92.70
Concern shown by the person you called for ambulance service	89.32	4.16	93.48	92.48
Extent to which you were told what to do until the ambulance arrived	90.08	3.81	93.89	91.29
Ambulance Analysis	Last Period	-	This Period	Total DB
Extent to which the ambulance arrived in a timely manner	92.37	3.46	95.83	92.44
Cleanliness of the ambulance	98.02	1.07	99.09	94.22
Comfort of the ride	87.51	2.94	90.45	87.13
Skill of the person driving the ambulance	95.80	0.76	96.56	93.75
Medic Analysis	Last Period	Change	This Period	Total DB
Care shown by the medics who arrived with the ambulance	95.98	0.77	96.75	94.26
Degree to which the medics took your problem seriously	96.79	-0.21	96.58	94.21
Degree to which the medics listened to you and/or your family	97.17	-0.81	96.36	93.93
Skill of the medics	96.73	0.23	96.96	94.26
Extent to which the medics kept you informed about your treatment	95.14	0.52	95.66	92.51
Extent to which medics included you in the treatment decisions (if applicable)	93.75	1.02	94.77	92.14
Degree to which the medics relieved your pain or discomfort	90.61	3.50	94.11	90.33
Medics' concern for your privacy	97.40	-0.62	96.78	93.40
Extent to which medics cared for you as a person	96.75	-0.42	96.33	94.22
Billing Staff Assessment Analysis	Last Period	Change	This Period	Total DB
Professionalism of the staff in our billing office	100.00	-3.57	96.43	88.73
Willingness of the staff in our billing office to address your needs	100.00	-3.57	96.43	89.12



Question Analysis (Continued)

Overall Assessment Analysis	Last Period	Change	This Period	Total DB
How well did our staff work together to care for you	96.87	0.01	96.88	93.53
Extent to which our staff eased your entry into the medical facility	98.22	-0.64	97.58	93.70
Appropriateness of Emergency Medical Transportation treatment	96.61	-0.25	96.36	93.49
Extent to which the services received were worth the fees charged	100.00	-18.58	81.42	88.34
Overall rating of the care provided by our Emergency Medical Transportation	97.90	-1.86	96.04	93.60
Likelihood of recommending this ambulance service to others	98.22	-2.89	95.33	93.33

Monthly Breakdown

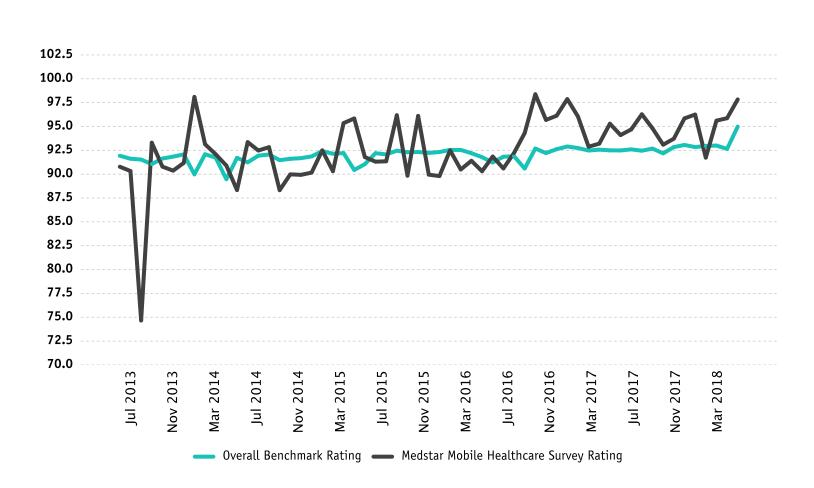
Below are the monthly responses that have been received for your service. It details the individual score for each question as well as the overall company score for that month.

	Apr 2017	May 2017	Jun 2017	Jul 2017	Aug 2017	Sep 2017	0ct 2017	Nov 2017	Dec 2017	Jan 2018	Feb 2018	Mar 2018	Apr 2018
Helpfulness of the person you called for ambulance service	91.32	95.93	92.13	95.00	89.95	94.76	90.47	96.43	92.57	95.97	88.18	90.87	95.65
Concern shown by the person you called for ambulance service	91.29	96.43	91.06	95.93	92.86	96.53	92.65	93.42	90.63	97.41	83.36	89.32	93.48
Extent to which you were told what to do until the ambulance	84.59	96.79	92.94	97.62	92.17	95.03	94.53	92.11	93.18	97.50	89.22	90.08	93.89
Extent to which the ambulance arrived in a timely manner	92.66	95.53	95.61	92.78	92.52	96.03	94.81	93.52	94.92	94.25	90.07	92.37	95.83
Cleanliness of the ambulance	94.16	96.83	96.27	97.79	97.22	97.14	93.63	95.51	98.67	99.45	95.31	98.02	99.09
Comfort of the ride	88.69	88.32	88.82	89.17	92.62	90.09	87.27	85.50	93.07	90.05	85.99	87.51	90.45
Skill of the person driving the ambulance	94.42	94.44	93.86	95.19	98.38	94.40	92.42	93.67	97.04	97.65	94.66	95.80	96.56
Care shown by the medics who arrived with the ambulance	95.05	96.03	94.89	94.83	98.15	95.09	92.19	94.43	97.31	96.96	91.55	95.98	96.75
Degree to which the medics took your problem seriously	95.35	96.45	94.38	96.25	97.72	95.39	91.98	94.72	96.85	98.09	90.93	96.79	96.58
Degree to which the medics listened to you and/or your family	94.40	95.53	95.33	95.31	98.13	95.83	94.41	94.75	97.27	97.23	91.63	97.17	96.36
Skill of the medics	96.40	95.61	95.98	96.40	97.22	95.09	92.96	94.96	96.93	97.12	93.08	96.73	96.96
Extent to which the medics kept you informed about your	91.82	94.85	94.09	94.25	95.62	93.29	91.37	94.83	95.62	95.17	90.93	95.14	95.66
Extent to which medics included you in the treatment decisions	91.91	94.67	95.98	95.46	95.76	95.47	92.93	92.51	93.85	94.48	93.05	93.75	94.77
Degree to which the medics relieved your pain or discomfort	88.35	87.92	89.68	87.52	94.14	89.98	90.78	88.40	90.57	90.86	84.36	90.61	94.11
Medics' concern for your privacy	95.47	95.69	95.23	96.43	98.02	96.46	93.95	93.70	97.12	97.71	94.74	97.40	96.78
Extent to which medics cared for you as a person	95.66	96.00	95.81	96.64	98.04	95.65	93.94	94.46	96.03	97.62	90.73	96.75	96.33
Professionalism of the staff in our billing office	94.05	100.00	84.69	82.21	100.00	89.67	95.83	96.43	94.23	93.18	100.00	100.00	96.43
Willingness of the staff in our billing office to address your	98.75	90.63	83.42	92.31	100.00	91.75	91.67	96.43	94.23	93.18	100.00	100.00	96.43
How well did our staff work together to care for you	94.80	96.70	95.05	96.28	97.27	95.61	94.28	94.75	96.79	96.88	94.91	96.87	96.88
Extent to which our staff eased your entry into the medical	93.42	96.74	95.84	95.83	97.41	96.13	96.14	96.20	97.52	97.62	95.67	98.22	97.58
Appropriateness of Emergency Medical Transportation treatment	94.61	98.09	95.78	95.54	97.99	97.92	94.96	95.68	97.19	95.90	93.64	96.61	96.36
Extent to which the services received were worth the fees	88.43	94.83	84.94	76.93	92.39	89.25	89.17	91.97	92.24	100.00	75.20	100.00	81.42
Overall rating of the care provided by our Emergency Medical	94.13	97.03	94.14	96.22	94.89	94.28	94.81	94.79	96.65	95.48	92.85	97.90	96.04
Likelihood of recommending this ambulance service to others	93.65	96.80	96.11	97.92	97.77	95.30	94.73	95.35	96.29	97.99	92.62	98.22	95.33
Your Master Score	93.20	95.29	94.10	94.69	96.28	94.80	93.09	93.72	95.85	96.25	91.73	95.61	95.87
Your Total Responses	125	125	125	125	125	125	125	125	125	125	125	125	125



Medstar Mobile Healthcare April 1, 2018 to April 30, 2018

Monthly tracking of Overall Survey Score





Greatest Increase and Decrease in Scores by Question

Increases Helpfulness of the person you called for ambulance service	Last Period 90.87	This Period 95.65	Change 4.79	Total DB Score 92.70
Concern shown by the person you called for ambulance service	89.32	93.48	4.16	92.48
Extent to which you were told what to do until the ambulance arrived	90.08	93.89	3.81	91.29
Degree to which the medics relieved your pain or discomfort	90.61	94.11	3.50	90.33
Extent to which the ambulance arrived in a timely manner	92.37	95.83	3.46	92.44
Comfort of the ride	87.51	90.45	2.94	87.13
Cleanliness of the ambulance	98.02	99.09	1.07	94.22
Extent to which medics included you in the treatment decisions (if applicable)	93.75	94.77	1.02	92.14
Care shown by the medics who arrived with the ambulance	95.98	96.75	0.76	94.26
Skill of the person driving the ambulance	95.80	96.56	0.76	93.75
Decreases	Last Period	This Period	Change	Total DB Score
Extent to which the services received were worth the fees charged	100.00	81.42	-18.58	88.34
Willingness of the staff in our billing office to address your needs		06/2	2 5 7	00 10
	100.00	96.43	-3.57	89.12
Professionalism of the staff in our billing office	100.00	96.43	-3.57	88.73
Professionalism of the staff in our billing office Likelihood of recommending this ambulance service to others	100.00 98.22	96.43 95.33	-3.57 -2.89	88.73 93.33
Professionalism of the staff in our billing office	100.00	96.43	-3.57	88.73
Professionalism of the staff in our billing office Likelihood of recommending this ambulance service to others Overall rating of the care provided by our Emergency Medical	100.00 98.22	96.43 95.33	-3.57 -2.89	88.73 93.33
Professionalism of the staff in our billing office Likelihood of recommending this ambulance service to others Overall rating of the care provided by our Emergency Medical Transportation service	100.00 98.22 97.90	96.43 95.33 96.04	-3.57 -2.89 -1.86	88.73 93.33 93.60
Professionalism of the staff in our billing office Likelihood of recommending this ambulance service to others Overall rating of the care provided by our Emergency Medical Transportation service Degree to which the medics listened to you and/or your family	100.00 98.22 97.90 97.17	96.43 95.33 96.04 96.36	-3.57 -2.89 -1.86 -0.81	88.73 93.33 93.60 93.93
Professionalism of the staff in our billing office Likelihood of recommending this ambulance service to others Overall rating of the care provided by our Emergency Medical Transportation service Degree to which the medics listened to you and/or your family Extent to which our staff eased your entry into the medical facility	100.00 98.22 97.90 97.17 98.22	96.43 95.33 96.04 96.36 97.58	-3.57 -2.89 -1.86 -0.81 -0.64	88.73 93.33 93.60 93.93 93.70

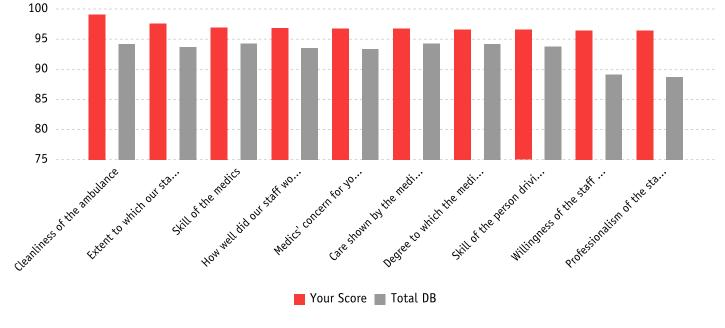


V

Page 14 of 22

Greatest Scores Above Benchmarks by Question

Highest Above Benchmark	This Period	Variance	Total DB Score
Cleanliness of the ambulance	99.09	4.87	94.22
Extent to which our staff eased your entry into the medical facility	97.58	3.88	93.70
Skill of the medics	96.96	2.69	94.26
How well did our staff work together to care for you	96.88	3.36	93.53
Medics' concern for your privacy	96.78	3.38	93.40
Care shown by the medics who arrived with the ambulance	96.75	2.49	94.26
Degree to which the medics took your problem seriously	96.58	2.37	94.21
Skill of the person driving the ambulance	96.56	2.81	93.75
Willingness of the staff in our billing office to address your needs	96.43	7.31	89.12
Professionalism of the staff in our billing office	96.43	7.70	88.73



Your Score 🔳 Total DB



Key Drivers — This section shows the relative importance of each question to the respondents' overall satisfaction. The greater the coefficient number, the more important the issue is to your patients' overall satisfaction. The questions are arranged based on their weighted importance value.

Question	Your Score	Correlation Coeffecient
Professionalism of the staff in our billing office	96.43	.950824498
Willingness of the staff in our billing office to address your needs	96.43	.950824498
Extent to which medics cared for you as a person	96.33	.92631562
Appropriateness of Emergency Medical Transportation treatment	96.36	.901063298
Degree to which the medics listened to you and/or your family	96.36	.891679331
Extent to which you were told what to do until the ambulance arrived	93.89	.877684332
How well did our staff work together to care for you	96.88	.86894059
Medics' concern for your privacy	96.78	.862300627
Extent to which our staff eased your entry into the medical facility	97.58	.860739805
Degree to which the medics relieved your pain or discomfort	94.11	.846869989
Care shown by the medics who arrived with the ambulance	96.75	.803073137
Degree to which the medics took your problem seriously	96.58	.787448606
Concern shown by the person you called for ambulance service	93.48	.78609195
Extent to which medics included you in the treatment decisions (if applicable)	94.77	.785072027
Extent to which the medics kept you informed about your treatment	95.66	.782599828
Helpfulness of the person you called for ambulance service	95.65	.76329331
Skill of the medics	96.96	.740744377
Extent to which the services received were worth the fees charged	81.42	.564453251
Extent to which the ambulance arrived in a timely manner	95.83	.492325518
Skill of the person driving the ambulance	96.56	.479066199
Comfort of the ride	90.45	.46434382
Cleanliness of the ambulance	99.09	.289666459



Company Comparisons — The following chart gives a comparison of the mean score for each question as scored by comparable companies. Your company is highlighted. There is also a green-shaded highlight of the highest score for each question. This will show how you compare to similar companies.

	Your	Comparison Companies					
	Company	А	В	С	D	E	F
Helpfulness of the person you called for ambulance service	95.65	93.18	90.18	94.57	92.65	94.08	95.28
Concern shown by the person you called for ambulance service	93.48	93.41	90.34	91.35	93.75	94.43	95.00
Extent to which you were told what to do until the ambulance	93.89	91.30	90.99	94.32	96.67	92.40	93.32
Extent to which the ambulance arrived in a timely manner	95.83	90.99	89.98	93.52	92.65	91.21	94.73
Cleanliness of the ambulance	99.09	95.08	92.21	95.00	92.65	92.99	95.24
Comfort of the ride	90.45	87.06	84.24	91.67	83.88	88.04	89.48
Skill of the person driving the ambulance	96.56	94.57	92.08	97.92	88.29	92.75	95.18
Care shown by the medics who arrived with the ambulance	96.75	94.68	93.46	97.12	94.23	95.00	95.62
Degree to which the medics took your problem seriously	96.58	94.14	93.20	95.19	94.23	95.83	97.30
Degree to which the medics listened to you and/or your family	96.36	93.63	92.86	97.00	94.23	95.47	96.86
Skill of the medics	96.96	94.27	93.18	96.15	94.23	94.11	96.12
Extent to which the medics kept you informed about your	95.66	92.15	91.67	95.45	91.67	92.37	94.91
Extent to which medics included you in the treatment decisions (if	94.77	92.57	91.67	95.59	91.67	93.25	93.71
Degree to which the medics relieved your pain or discomfort	94.11	91.15	91.36	92.50	90.91	89.26	93.75
Medics' concern for your privacy	96.78	92.76	92.63	96.88	94.23	92.77	94.82
Extent to which medics cared for you as a person	96.33	94.58	93.57	96.15	96.15	94.38	95.65
Professionalism of the staff in our billing office	96.43	89.56	87.82	92.19	84.38	88.00	93.98
Willingness of the staff in our billing office to address your needs	96.43	89.77	88.67	95.00	82.14	89.33	93.98
How well did our staff work together to care for you	96.88	93.59	92.32	97.00	92.31	93.64	95.66
Extent to which our staff eased your entry into the medical facility	97.58	94.55	92.42	95.45	92.31	93.22	95.73
Appropriateness of Emergency Medical Transportation treatment	96.36	93.58	92.59	97.92	92.31	91.32	95.98
Extent to which the services received were worth the fees charged	81.42	91.05	88.29	92.50	90.38	87.65	93.56
Overall rating of the care provided by our Emergency Medical	96.04	93.98	92.42	98.08	92.31	91.06	96.35
Likelihood of recommending this ambulance service to others	95.33	94.35	92.07	98.00	92.31	93.40	95.66
Overall score	95.87	92.92	91.39	95.39	91.93	92.49	94.99
National Rank	17	50	69	23	65	58	30
Comparable Size (Large) Company Rank	1	11	15	3	14	12	5



Medstar Mobile Healthcare April 1, 2018 to April 30, 2018

Benchmark Comparison

	Your Company	Total DB	Similar Sized	Texas	C.A.A.S.
Total Score	95.87	92.63	92.25	94.15	91.96
Helpfulness of the person you called for ambulance service	95.65	92.70	92.65	94.19	92.18
Concern shown by the person you called for ambulance service	93.48	92.48	92.45	94.23	92.17
Extent to which you were told what to do until the ambulance	93.89	91.29	91.22	93.54	90.63
Extent to which the ambulance arrived in a timely manner	95.83	92.44	92.12	94.43	91.59
Cleanliness of the ambulance	99.09	94.22	94.02	95.48	93.85
Comfort of the ride	90.45	87.13	86.97	90.34	86.22
Skill of the person driving the ambulance	96.56	93.75	93.58	95.29	93.33
Care shown by the medics who arrived with the ambulance	96.75	94.26	94.06	95.59	93.94
Degree to which the medics took your problem seriously	96.58	94.21	94.14	95.55	94.01
Degree to which the medics listened to you and/or your family	96.36	93.93	93.68	95.56	93.50
Skill of the medics	96.96	94.26	94.05	95.83	93.90
Extent to which the medics kept you informed about your	95.66	92.51	92.32	94.24	92.07
Extent to which medics included you in the treatment decisions	94.77	92.14	91.95	94.25	91.64
Degree to which the medics relieved your pain or discomfort	94.11	90.33	90.22	92.45	89.72
Medics' concern for your privacy	96.78	93.40	93.23	95.04	93.03
Extent to which medics cared for you as a person	96.33	94.22	93.99	95.72	93.81
Professionalism of the staff in our billing office	96.43	88.73	88.70	91.06	88.67
Willingness of the staff in our billing office to address your	96.43	89.12	89.09	91.84	88.86
How well did our staff work together to care for you	96.88	93.53	93.40	95.29	93.15
Extent to which our staff eased your entry into the medical	97.58	93.70	93.63	95.42	93.34
Appropriateness of Emergency Medical Transportation treatment	96.36	93.49	93.40	94.51	93.11
Extent to which the services received were worth the fees	81.42	88.34	88.37	89.98	88.03
Overall rating of the care provided by our Emergency Medical	96.04	93.60	93.48	94.54	93.36
Likelihood of recommending this ambulance service to others	95.33	93.33	93.36	95.31	93.02

Number of Surveys for the period

125



V

Page 18 of 22

Cumulative Comparisons

This section lists a synopsis of the information about your individual questions and overall scores over the entire lifetime of the dataset. The first column shows the company score and the second column details the total database score.

Overall Facility Rating	Your Score 92.57	Total DB 91.87
Dispatch	92.31	91.66
Helpfulness of the person you called for ambulance service	92.56	92.37
Concern shown by the person you called for ambulance service	92.61	92.12
Extent to which you were told what to do until the ambulance	91.77	90.48
Ambulance	92.45	91.45
Extent to which the ambulance arrived in a timely manner	93.13	91.77
Cleanliness of the ambulance	95.09	93.98
Comfort of the ride	88.11	87.13
Skill of the person driving the ambulance	93.46	92.92
Medic	93.41	92.86
Care shown by the medics who arrived with the ambulance	94.20	93.90
Care shown by the medics who arrived with the ambulance Degree to which the medics took your problem seriously	94.20 94.21	93.90 93.81
-		
Degree to which the medics took your problem seriously	94.21	93.81
Degree to which the medics took your problem seriously Degree to which the medics listened to you and/or your family	94.21 93.95	93.81 93.52
Degree to which the medics took your problem seriously Degree to which the medics listened to you and/or your family Skill of the medics	94.21 93.95 94.52	93.81 93.52 93.93
Degree to which the medics took your problem seriously Degree to which the medics listened to you and/or your family Skill of the medics Extent to which the medics kept you informed about your treatment	94.21 93.95 94.52 92.90	93.81 93.52 93.93 92.04
Degree to which the medics took your problem seriously Degree to which the medics listened to you and/or your family Skill of the medics Extent to which the medics kept you informed about your treatment Extent to which medics included you in the treatment decisions (if	94.21 93.95 94.52 92.90 92.65	93.81 93.52 93.93 92.04 91.82
Degree to which the medics took your problem seriously Degree to which the medics listened to you and/or your family Skill of the medics Extent to which the medics kept you informed about your treatment Extent to which medics included you in the treatment decisions (if Degree to which the medics relieved your pain or discomfort	94.21 93.95 94.52 92.90 92.65 89.79	93.81 93.52 93.93 92.04 91.82 90.19



Medstar Mobile Healthcare April 1, 2018 to April 30, 2018

V

Cumulative Comparisons (Continued)

Overall Facility Rating	Your Score 92.57	Total DB 91.87
Billing Staff Assessment	87.68	88.27
Professionalism of the staff in our billing office	87.67	88.22
Willingness of the staff in our billing office to address your needs	87.70	88.32
Overall Assessment	93.17	91.98
How well did our staff work together to care for you	94.26	92.99
Extent to which our staff eased your entry into the medical facility	94.02	93.17
Appropriateness of Emergency Medical Transportation treatment	94.18	92.93
Extent to which the services received were worth the fees charged	88.39	87.00
Overall rating of the care provided by our Emergency Medical	94.11	93.08
Likelihood of recommending this ambulance service to others	94.06	92.70



Top Box Comparisons

The Top Box Analysis displays the number of responses for the entire survey by question and rating. The Top Box itself shows the percentage of "Very Good" responses, the highest rating, for each question. Next to the company rating is the entire EMS DB rating for those same questions.

	Very Poor	Poor	Fair	Good	Very Good	Company % Very Good	EMS DB % Very Good
Overall Company Rating	17	16	38	144	1816	89.41%	76.07%
Dispatch	0	0	8	15	114	83.21%	74.48%
Helpfulness of the person you called for ambulance service	0	0	2	4	40	86.96%	76.17%
Concern shown by the person you called for ambulance service	0	0	2	8	36	78.26%	74.99%
Extent to which you were told what to do until the ambulance arrived	0	0	4	3	38	84.44%	72.28%
Ambulance	0	3	11	36	315	86.30%	74.39%
Extent to which the ambulance arrived in a timely manner	0	1	3	10	100	87.72%	75.81%
Cleanliness of the ambulance	0	0	0	3	79	96.34%	79.44%
Comfort of the ride	0	2	8	12	67	75.28%	63.53%
Skill of the person driving the ambulance	0	0	0	11	69	86.25%	78.79%
Medic	10	9	13	64	918	90.53%	79.15%
Care shown by the medics who arrived with the ambulance	0	1	2	9	111	90.24%	81.50%
Degree to which the medics took your problem seriously	1	1	2	6	114	91.94%	82.33%
Degree to which the medics listened to you and/or your family	2	1	1	5	114	92.68%	81.36%
Skill of the medics	1	1	1	6	114	92.68%	81.49%
Extent to which the medics kept you informed about your treatment	1	1	2	9	102	88.70%	76.80%

Top Box Comparisons (Continued)

	Very Poor	Poor	Fair	Good	Very Good	Company % Very Good	EMS DB % Very Good
Overall Company Rating	17	16	38	144	1816	89.41%	76.07%
Extent to which medics included you in the treatment decisions (if applicable)	1	1	0	6	54	87.10%	76.30%
Degree to which the medics relieved your pain or discomfort	1	1	3	12	89	83.96%	71.80%
Medics' concern for your privacy	1	1	1	6	107	92.24%	78.49%
Extent to which medics cared for you as a person	2	1	1	5	113	92.62%	82.24%
Billing Staff Assessment	0	0	0	2	12	85.71%	64.10%
Professionalism of the staff in our billing office	0	0	0	1	6	85.71%	63.69%
Willingness of the staff in our billing office to address your needs	0	0	0	1	6	85.71%	64.51%
Overall Assessment	7	4	6	27	457	91.22%	77.35%
How well did our staff work together to care for you	1	0	2	5	96	92.31%	78.76%
Extent to which our staff eased your entry into the medical facility	0	1	1	4	87	93.55%	79.11%
Appropriateness of Emergency Medical Transportation creatment	1	1	0	6	81	91.01%	78.78%
Extent to which the services received were worth the fees charged	2	0	0	1	9	75.00%	67.70%
Overall rating of the care provided by our Emergency Medical Transportation service	1	1	2	6	97	90.65%	79.81%
ikelihood of recommending this ambulance service to others	2	1	1	5	87	90.62%	79.94%

