Medstar Mobile Healthcare

Fort Worth, TX Client 6511





1515 Center Street Lansing, Mi 48096 1 (517) 318-3800 support@EMSSurveyTeam.com www.EMSSurveyTeam.com

EMS System Report

July 1, 2019 to July 31, 2019

Your Score

95.35

Number of Your Patients in this Report

125

Number of Patients in this Report

7,037

Number of Transport Services in All EMS DB

154





Executive Summary

This report contains data from 125 Medstar Mobile Healthcare patients who returned a questionnaire between 07/01/2019 and 07/31/2019.

The overall mean score for the standard questions was **95.35**; this is a difference of **1.87** points from the overall EMS database score of **93.48**.

The current score of **95.35** is a change of **-1.22** points from last period's score of **96.57**. This was the **29th** highest overall score for all companies in the database.

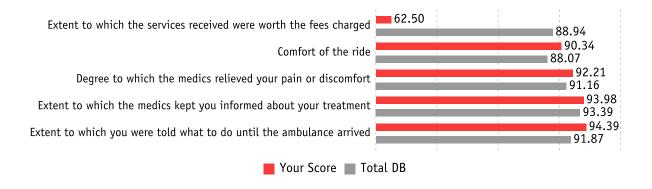
You are ranked **2nd** for comparably sized companies in the system.

86.38% of responses to standard questions had a rating of Very Good, the highest rating. **98.68%** of all responses were positive.

5 Highest Scores



5 Lowest Scores

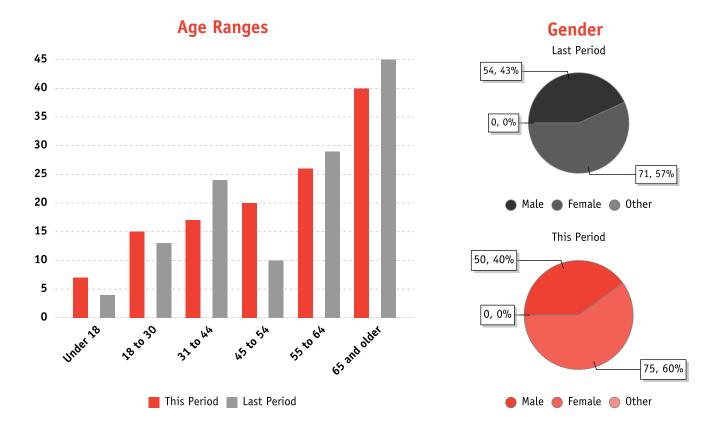






Demographics — This section provides demographic information about the patients who responded to the survey for the current and the previous periods. The information comes from the data you submitted. Compare this demographic data to your eligible population. Generally, the demographic profile will approximate your service population.

		Las	st Period			Period		
	Total	Male	Female	Other	Total	Male	Female	Other
Under 18	4	2	2	0	7	3	4	0
18 to 30	13	6	7	0	15	9	6	0
31 to 44	24	9	15	0	17	4	13	0
45 to 54	10	3	7	0	20	12	8	0
55 to 64	29	14	15	0	26	9	17	0
65 and older	45	20	25	0	40	13	27	0
Total	125	54	71	0	125	50	75	0

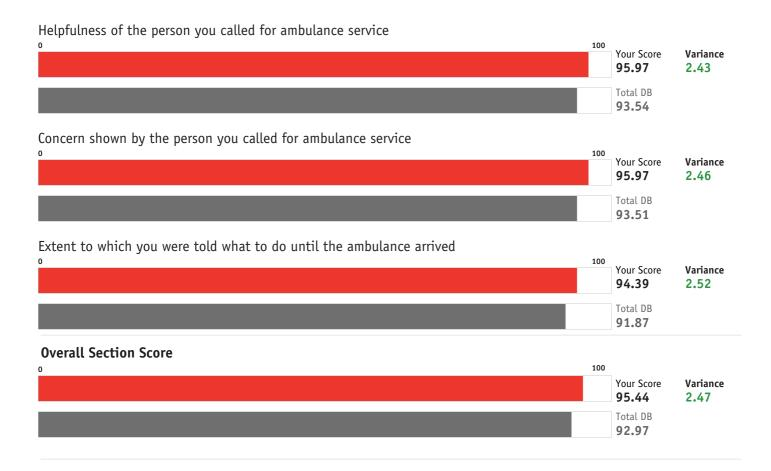






Dispatch Analysis

This report details results concerning dispatch performance. The report contains the mean scores for each survey item. The first column shows the organization score and the total EMS national database score; the second column is your difference from the database score.

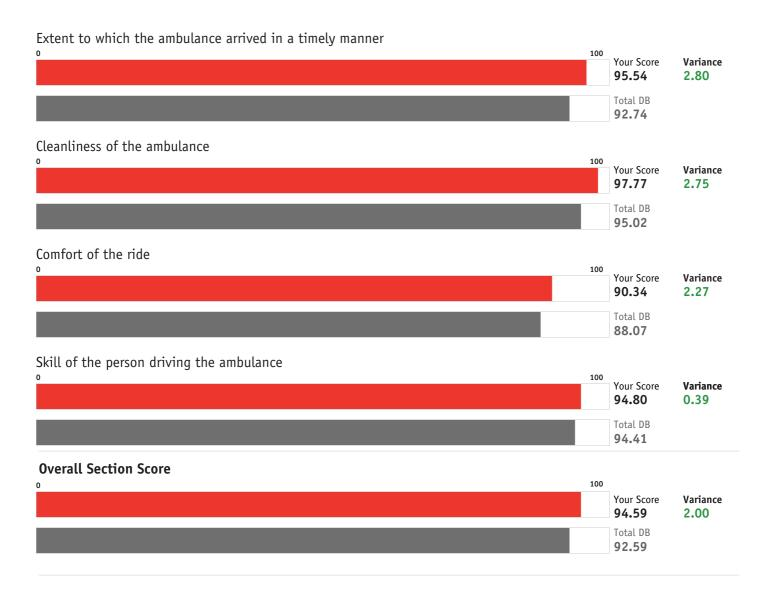






Ambulance Analysis

This report details the section results that concern ambulance performance. The report contains the mean scores for each survey item. The first column shows the organization score and the total database score, the second column is your difference from the database score.








Medic Analysis

This report details the section results that concern medic performance. The report contains the mean scores for each survey item. The first column shows the organization score and the total database score, the second column is your difference from the database score.



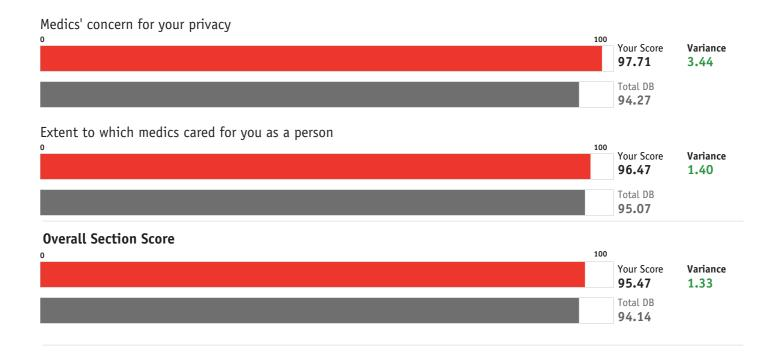


July 01, 2019 to July 31, 2019



Medic Analysis

This report details the section results that concern medic performance. The report contains the mean scores for each survey item. The first column shows the organization score and the total database score, the second column is your difference from the database score.







Billing Staff Assessment Analysis

This report details the section results that concern office performance. The report contains the mean scores for each survey item. The first column shows the organization score and the total database score, the second column is your difference from the database score.







Overall Assessment Analysis

This report details the section results that concern assessment of performance. The report contains the mean scores for each survey item. The first column shows the organization score and the total database score, the second column is your difference from the database score.





July 1, 2019 to July 31, 2019



Question Analysis

This section lists a synopsis of the information about your individual questions and overall scores for this monthly reporting period. The first column shows the company score from the previous period, the second column shows the change, the third column shows your score for this period and the fourth column shows the total Database score.

Dispatch Analysis	Last Period	Change	This Period	Total DB
Helpfulness of the person you called for ambulance service	93.58	2.39	95.97	93.54
Concern shown by the person you called for ambulance service	93.58	2.39	95.97	93.51
Extent to which you were told what to do until the ambulance arrived	94.00	0.39	94.39	91.87
Ambulance Analysis	Last Period	Change	This Period	Total DB
Extent to which the ambulance arrived in a timely manner	95.94	-0.40	95.54	92.74
Cleanliness of the ambulance	99.75	-1.98	97.77	95.02
Comfort of the ride	93.04	-2.70	90.34	88.07
Skill of the person driving the ambulance	98.45	-3.65	94.80	94.41
Medic Analysis	Last Period	Change	This Period	Total DB
Care shown by the medics who arrived with the ambulance	97.18	-0.87	96.31	95.12
Degree to which the medics took your problem seriously	98.00	-2.67	95.33	95.16
Degree to which the medics listened to you and/or your family	96.34	-1.12	95.22	94.77
Skill of the medics	96.77	-0.37	96.40	95.15
Extent to which the medics kept you informed about your treatment	95.09	-1.11	93.98	93.39
Extent to which medics included you in the treatment decisions (if applicable)	96.67	-1.56	95.11	93.16
Degree to which the medics relieved your pain or discomfort	91.43	0.78	92.21	91.16
Medics' concern for your privacy	96.12	1.59	97.71	94.27
Extent to which medics cared for you as a person	97.20	-0.73	96.47	95.07
Billing Staff Assessment Analysis	Last Period	_	This Period	Total DB
Professionalism of the staff in our billing office	100.00	-0.00	100.00	90.21
Willingness of the staff in our billing office to address your needs	100.00	-0.00	100.00	89.94



Medstar Mobile Healthcare July 1, 2019 to July 31, 2019



Question Analysis (Continued)

Overall Assessment Analysis	Last Period	Change	This Period	Total DB
How well did our staff work together to care for you	97.54	-0.99	96.55	94.50
Extent to which our staff eased your entry into the medical facility	98.08	-1.01	97.07	94.61
Appropriateness of Emergency Medical Transportation treatment	97.03	-1.20	95.83	94.43
Extent to which the services received were worth the fees charged		-	62.50	88.94
Overall rating of the care provided by our Emergency Medical Transportation	96.98	-1.89	95.09	94.47
Likelihood of recommending this ambulance service to others	98.04	-3.31	94.73	93.87





Monthly Breakdown

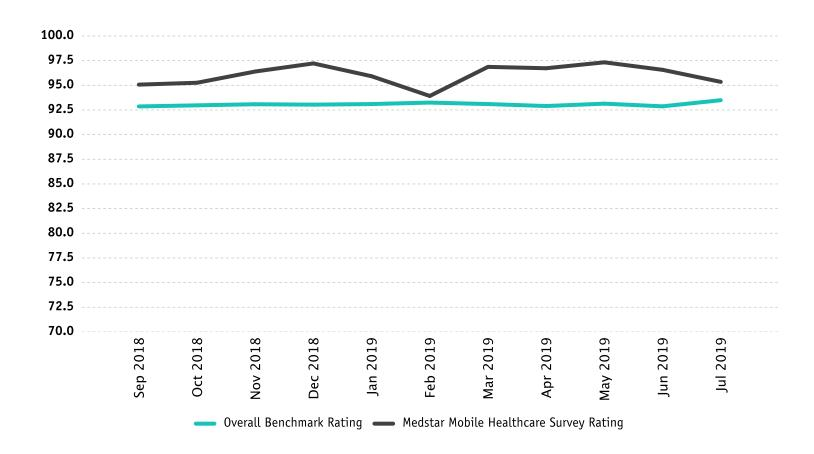
Below are the monthly responses that have been received for your service. It details the individual score for each question as well as the overall company score for that month.

	Aug 2018	Sep 2018	0ct 2018	Nov 2018	Dec 2018	Jan 2019	Feb 2019	Mar 2019	Apr 2019	May 2019	Jun 2019	Jul 2019
Helpfulness of the person you called for ambulance service	92.39	91.47	96.67	97.22	99.00	96.74	89.58	93.75	95.31	95.37	93.58	95.97
Concern shown by the person you called for ambulance service	93.25	92.76	94.51	96.59	96.00	96.74	90.97	90.79	92.74	95.37	93.58	95.97
Extent to which you were told what to do until the ambulance arrived	93.77	93.24	98.81	96.43	96.25	93.42	92.42	92.11	94.05	91.67	94.00	94.39
Extent to which the ambulance arrived in a timely manner	94.54	94.96	94.65	95.34	95.58	96.43	90.86	95.00	95.90	96.82	95.94	95.54
Cleanliness of the ambulance	98.55	98.18	97.94	98.45	98.48	98.79	95.87	99.07	99.07	98.80	99.75	97.77
Comfort of the ride	86.82	89.32	92.25	88.98	89.95	85.64	87.62	92.19	89.26	91.07	93.04	90.34
Skill of the person driving the ambulance	98.01	95.88	96.68	96.68	96.01	94.91	92.70	97.79	98.51	97.33	98.45	94.80
Care shown by the medics who arrived with the ambulance	93.93	95.67	95.18	97.32	97.79	96.98	95.29	98.59	97.79	98.59	97.18	96.31
Degree to which the medics took your problem seriously	94.39	96.18	95.10	97.01	97.99	98.19	95.26	96.61	97.79	98.60	98.00	95.33
Degree to which the medics listened to you and/or your family	94.59	95.88	94.07	96.76	97.97	97.52	95.18	97.98	96.98	97.69	96.34	95.22
Skill of the medics	94.30	95.70	95.46	97.34	98.96	95.98	96.19	98.14	96.68	98.58	96.77	96.40
Extent to which the medics kept you informed about your treatment	95.43	92.91	94.72	96.23	98.29	96.67	94.92	97.06	95.52	97.29	95.09	93.98
Extent to which medics included you in the treatment decisions (if	93.21	94.02	93.77	93.21	97.39	90.91	93.30	96.39	94.37	96.76	96.67	95.11
Degree to which the medics relieved your pain or discomfort	90.98	91.12	91.04	91.77	94.55	91.77	89.42	92.80	95.22	91.78	91.43	92.21
Medics' concern for your privacy	97.35	95.83	98.31	98.86	96.99	96.72	95.79	98.43	97.85	99.56	96.12	97.71
Extent to which medics cared for you as a person	93.58	96.52	96.15	97.92	98.36	97.54	95.66	98.55	97.72	98.99	97.20	96.47
Professionalism of the staff in our billing office	100.00		100.00	100.00	100.00	100.00	66.67	100.00		50.00	100.00	100.00
Willingness of the staff in our billing office to address your needs	100.00		100.00	100.00	91.67	100.00	75.00	100.00		50.00	100.00	100.00
How well did our staff work together to care for you	96.88	96.73	95.50	96.95	97.90	98.14	96.67	97.67	98.54	98.76	97.54	96.55
Extent to which our staff eased your entry into the medical facility	97.76	98.64	96.88	98.04	99.57	97.51	96.49	98.62	99.35	98.74	98.08	97.07
Appropriateness of Emergency Medical Transportation treatment	94.88	93.97	94.09	96.55	96.94	96.05	95.09	96.79	96.86	97.41	97.03	95.83
Extent to which the services received were worth the fees charged	95.83	83.33	65.20	95.45	91.67	91.67	96.15	93.75	100.00	66.67		62.50
Overall rating of the care provided by our Emergency Medical Transportation	95.23	95.33	96.46	97.36	97.49	96.29	94.55	97.27	97.53	98.36	96.98	95.09
Likelihood of recommending this ambulance service to others	95.61	96.08	95.49	97.63	98.28	97.07	92.40	96.46	97.18	98.88	98.04	94.73
Your Master Score	94.72	95.07	95.26	96.40	97.22	95.92	93.92	96.87	96.73	97.33	96.57	95.35
Your Total Responses	125	125	125	125	125	125	125	125	125	125	125	125





Monthly tracking of Overall Survey Score







Greatest Increase and Decrease in Scores by Question

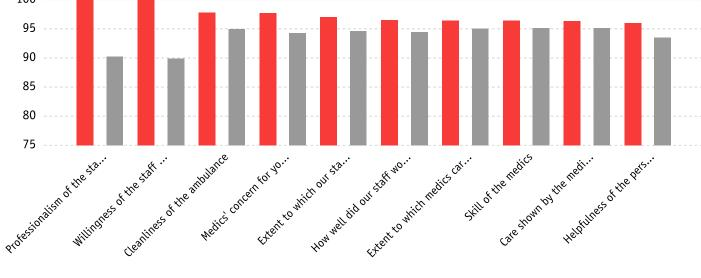
Increases Helpfulness of the person you called for ambulance service Concern shown by the person you called for ambulance service Medics' concern for your privacy Degree to which the medics relieved your pain or discomfort Extent to which you were told what to do until the ambulance	Last Period 93.58 93.58 96.12 91.43 94.00	This Period 95.97 95.97 97.71 92.21 94.39	Change 2.39 2.39 1.59 0.78 0.39	Total DB Score 93.54 93.51 94.27 91.16 91.87
arrived				
Decreases Skill of the person driving the ambulance	Last Period 98.45	This Period 94.80	Change -3.65	Total DB Score 94.41
Likelihood of recommending this ambulance service to others	98.04	94.73	-3.31	93.87
Comfort of the ride	93.04	90.34	-2.70	88.07
Degree to which the medics took your problem seriously	98.00	95.33	-2.67	95.16
Cleanliness of the ambulance	99.75	97.77	-1.98	95.02
Overall rating of the care provided by our Emergency Medical Transportation service	96.98	95.09	-1.88	94.47
Extent to which medics included you in the treatment decisions (if applicable)	96.67	95.11	-1.55	93.16
Appropriateness of Emergency Medical Transportation treatment	97.03	95.83	-1.20	94.43
Degree to which the medics listened to you and/or your family	96.34	95.22	-1.12	94.77
Extent to which the medics kept you informed about your treatment	95.09	93.97	-1.12	93.39

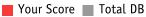




Greatest Scores Above Benchmarks by Question

Highest Above Benchmark	This Period	Variance	Total DB Score
Professionalism of the staff in our billing office	100.00	9.79	90.21
Willingness of the staff in our billing office to address your needs	100.00	10.06	89.94
Cleanliness of the ambulance	97.77	2.76	95.02
Medics' concern for your privacy	97.71	3.44	94.27
Extent to which our staff eased your entry into the medical facility	97.07	2.46	94.61
How well did our staff work together to care for you	96.55	2.06	94.50
Extent to which medics cared for you as a person	96.47	1.40	95.07
Skill of the medics	96.40	1.24	95.15
Care shown by the medics who arrived with the ambulance	96.31	1.20	95.12
Helpfulness of the person you called for ambulance service	95.97	2.43	93.54
95			
90	-		









Key Drivers — This section shows the relative importance of each question to the respondents' overall satisfaction. The greater the coefficient number, the more important the issue is to your patients' overall satisfaction. The questions are arranged based on their weighted importance value.

Question	Your Score	Correlation Coeffecient
Concern shown by the person you called for ambulance service	95.97	.978704536
Helpfulness of the person you called for ambulance service	95.97	.978704536
Appropriateness of Emergency Medical Transportation treatment	95.83	.885736124
Degree to which the medics listened to you and/or your family	95.22	.884167629
Extent to which you were told what to do until the ambulance arrived	94.39	.882901656
Degree to which the medics took your problem seriously	95.33	.849903605
Extent to which medics cared for you as a person	96.47	.849263916
Extent to which the medics kept you informed about your treatment	93.98	.843487553
Skill of the medics	96.40	.840872108
Extent to which our staff eased your entry into the medical facility	97.07	.823726325
How well did our staff work together to care for you	96.55	.821400163
Care shown by the medics who arrived with the ambulance	96.31	.795969048
Extent to which medics included you in the treatment decisions (if applicable)	95.11	.773189705
Degree to which the medics relieved your pain or discomfort	92.21	.764710653
Medics' concern for your privacy	97.71	.753612176
Skill of the person driving the ambulance	94.80	.741249941
Cleanliness of the ambulance	97.77	.731064464
Extent to which the ambulance arrived in a timely manner	95.54	.645166418
Comfort of the ride	90.34	.561868451
Extent to which the services received were worth the fees charged	62.50	581198925





Company Comparisons — The following chart gives a comparison of the mean score for each question as scored by comparable companies. Your company is highlighted. There is also a green-shaded highlight of the highest score for each question. This will show how you compare to similar companies.

	Your	Comparison Companies					
	Company	Α	В	С	D	Ε	F
Helpfulness of the person you called for ambulance service	95.97	93.75	93.86	94.25	94.59	94.59	92.91
Concern shown by the person you called for ambulance service	95.97	93.57	93.25	93.71	93.42	94.44	93.76
Extent to which you were told what to do until the ambulance	94.39	91.41	92.25	92.27	94.29	94.22	89.76
Extent to which the ambulance arrived in a timely manner	95.54	88.49	88.98	93.32	89.10	94.11	93.52
Cleanliness of the ambulance	97.77	92.14	94.01	93.87	94.59	95.42	96.14
Comfort of the ride	90.34	79.41	85.54	87.40	90.28	89.83	87.71
Skill of the person driving the ambulance	94.80	94.85	93.55	93.95	96.43	95.53	95.19
Care shown by the medics who arrived with the ambulance	96.31	95.00	95.36	94.68	95.39	96.00	94.80
Degree to which the medics took your problem seriously	95.33	95.14	95.73	94.95	94.08	95.64	95.08
Degree to which the medics listened to you and/or your family	95.22	94.29	95.44	93.89	94.74	95.95	95.40
Skill of the medics	96.40	95.59	94.87	93.74	95.39	95.89	95.96
Extent to which the medics kept you informed about your	93.98	95.83	91.77	93.03	93.06	94.64	93.14
Extent to which medics included you in the treatment decisions (if	95.11	93.27	93.20	92.18	92.86	93.00	92.14
Degree to which the medics relieved your pain or discomfort	92.21	95.83	88.15	91.20	92.86	92.94	92.16
Medics' concern for your privacy	97.71	96.09	93.09	94.07	93.75	94.54	93.93
Extent to which medics cared for you as a person	96.47	96.97	93.78	94.89	95.71	96.55	94.77
Professionalism of the staff in our billing office	100.00	90.38	91.76	88.99	85.94	91.76	89.29
Willingness of the staff in our billing office to address your needs	100.00	90.38	93.52	89.04	91.07	92.47	89.17
How well did our staff work together to care for you	96.55	96.21	94.64	94.07	93.57	94.48	94.86
Extent to which our staff eased your entry into the medical facility	97.07	96.88	94.27	94.17	97.06	95.31	94.48
Appropriateness of Emergency Medical Transportation treatment	95.83	95.31	93.85	93.54	96.32	94.86	95.77
Extent to which the services received were worth the fees charged	62.50	92.24	87.91	88.49	88.93	91.01	88.87
Overall rating of the care provided by our Emergency Medical	95.09	94.70	94.37	94.23	96.43	95.31	94.61
Likelihood of recommending this ambulance service to others	94.73	95.71	93.92	94.00	93.38	96.43	93.92
Overall score	95.35	93.59	92.86	93.09	93.76	94.50	93.49
National Rank	29	49	65	63	44	38	52
Comparable Size (Large) Company Rank	2	10	18	16	8	5	12





Benchmark Comparison

	Your Company	Total DB	Similar Sized	Texas	C.A.A.S.
Helpfulness of the person you called for ambulance service	95.97	93.54	93.68	95.15	93.51
Concern shown by the person you called for ambulance service	95.97	93.51	93.67	94.61	93.49
Extent to which you were told what to do until the ambulance	94.39	91.87	92.06	93.61	91.72
Extent to which the ambulance arrived in a timely manner	95.54	92.74	92.96	95.13	92.76
Cleanliness of the ambulance	97.77	95.02	95.04	96.82	94.99
Comfort of the ride	90.34	88.07	88.21	91.88	87.43
Skill of the person driving the ambulance	94.80	94.41	94.46	95.98	94.42
Care shown by the medics who arrived with the ambulance	96.31	95.12	95.33	96.37	95.11
Degree to which the medics took your problem seriously	95.33	95.16	95.40	96.03	95.12
Degree to which the medics listened to you and/or your family	95.22	94.77	95.03	95.89	94.74
Skill of the medics	96.40	95.15	95.39	96.39	95.13
Extent to which the medics kept you informed about your	93.98	93.39	93.43	94.63	93.35
Extent to which medics included you in the treatment decisions	95.11	93.16	93.34	94.72	92.99
Degree to which the medics relieved your pain or discomfort	92.21	91.16	91.26	93.58	90.79
Medics' concern for your privacy	97.71	94.27	94.52	95.77	94.29
Extent to which medics cared for you as a person	96.47	95.07	95.25	96.30	95.08
Professionalism of the staff in our billing office	100.00	90.21	90.13	92.60	90.04
Willingness of the staff in our billing office to address your	100.00	89.94	89.82	92.24	89.82
How well did our staff work together to care for you	96.55	94.50	94.68	96.03	94.40
Extent to which our staff eased your entry into the medical	97.07	94.61	94.83	96.26	94.56
Appropriateness of Emergency Medical Transportation treatment	95.83	94.43	94.75	95.95	94.52
Extent to which the services received were worth the fees	62.50	88.94	89.20	90.83	89.09
Overall rating of the care provided by our Emergency Medical	95.09	94.47	94.68	95.92	94.31
Likelihood of recommending this ambulance service to others	94.73	93.87	94.01	95.97	93.91
Number of Surveys for the period	125				
Overall Score	95.35	93.22	93.38	94.94	03 15





Cumulative Comparisons

This section lists a synopsis of the information about your individual questions and overall scores over the entire lifetime of the dataset. The first column shows the company score and the second column details the total database score.

Overall Facility Rating	Your Score 93.02	Total DB 92.03
Dispatch	92.62	91.82
Helpfulness of the person you called for ambulance service	92.87	92.49
Concern shown by the person you called for ambulance service	92.84	92.26
Extent to which you were told what to do until the ambulance	92.14	90.70
Ambulance	92.97	91.58
Extent to which the ambulance arrived in a timely manner	93.57	91.88
Cleanliness of the ambulance	95.81	94.13
Comfort of the ride	88.37	87.23
Skill of the person driving the ambulance	94.12	93.07
Medic	93.91	93.02
Care shown by the medics who arrived with the ambulance	94.67	94.04
Degree to which the medics took your problem seriously	94.72	93.96
Degree to which the medics listened to you and/or your family	94.42	93.67
Skill of the medics	94.98	94.06
Extent to which the medics kept you informed about your treatment	93.43	92.21
Extent to which medics included you in the treatment decisions (if	92.99	91.98
Degree to which the medics relieved your pain or discomfort	90.26	90.32
Medics' concern for your privacy	94.81	92.99
Extent to which medics cared for you as a person	94.88	93.92
Billing Staff Assessment	87.67	88.46





Cumulative Comparisons (Continued)

Quarall Easility Pating	Your Score 93.02	Total DB 92.03
Overall Facility Rating	93.02	92.03
Billing Staff Assessment	87.67	88.46
Professionalism of the staff in our billing office	87.64	88.40
Willingness of the staff in our billing office to address your needs	87.70	88.53
Overall Assessment	93.71	92.15
How well did our staff work together to care for you	94.93	93.15
Extent to which our staff eased your entry into the medical facility	94.96	93.33
Appropriateness of Emergency Medical Transportation treatment	94.58	93.08
Extent to which the services received were worth the fees charged	88.50	87.26
Overall rating of the care provided by our Emergency Medical	94.62	93.23
Likelihood of recommending this ambulance service to others	94.65	92.84





Top Box Comparisons

The Top Box Analysis displays the number of responses for the entire survey by question and rating. The Top Box itself shows the percentage of "Very Good" responses, the highest rating, for each question. Next to the company rating is the entire EMS DB rating for those same questions.

	Very Poor	Poor	Fair	Good	Very Good	Company % Very Good	EMS DB % Very Good
Overall Company Rating	13	15	37	223	1827	86.38%	78.30%
Dispatch	1	0	2	9	81	87.10%	76.66%
Helpfulness of the person you called for ambulance service	0	0	1	3	27	87.10%	78.24%
Concern shown by the person you called for ambulance service	0	0	1	3	27	87.10%	77.44%
Extent to which you were told what to do until the ambulance arrived	1	0	0	3	27	87.10%	74.30%
Ambulance	2	3	10	54	351	83.57%	76.52%
Extent to which the ambulance arrived in a timely manner	1	0	2	12	97	86.61%	76.91%
Cleanliness of the ambulance	0	0	1	7	93	92.08%	82.09%
Comfort of the ride	1	2	6	19	78	73.58%	66.35%
Skill of the person driving the ambulance	0	1	1	16	83	82.18%	80.75%
Medic	8	6	19	98	894	87.22%	81.24%
Care shown by the medics who arrived with the ambulance	0	1	1	13	107	87.70%	83.85%
Degree to which the medics took your problem seriously	1	0	3	13	106	86.18%	84.48%
Degree to which the medics listened to you and/or your family	1	0	4	11	104	86.67%	83.13%
Skill of the medics	0	1	2	10	105	88.98%	83.76%
Extent to which the medics kept you informed about your treatment	2	2	1	13	102	85.00%	78.98%





Top Box Comparisons (Continued)

	Very Poor	Poor	Fair	Good	Very Good	Company % Very Good	EMS DB % Very Good
Overall Company Rating	13	15	37	223	1827	86.38%	78.30%
Extent to which medics included you in the treatment decisions (if applicable)	1	0	1	13	82	84.54%	78.30%
Degree to which the medics relieved your pain or discomfort	2	1	5	9	79	82.29%	73.73%
Medics' concern for your privacy	0	0	1	8	100	91.74%	80.53%
Extent to which medics cared for you as a person	1	1	1	8	109	90.83%	84.41%
Billing Staff Assessment	0	0	0	0	6	100.00%	66.98%
Professionalism of the staff in our billing office	0	0	0	0	3	100.00%	66.94%
Willingness of the staff in our billing office to address your needs	0	0	0	0	3	100.00%	67.03%
Overall Assessment	2	6	6	62	495	86.69%	79.68%
How well did our staff work together to care for you	0	0	2	12	102	87.93%	81.44%
Extent to which our staff eased your entry into the medical facility	0	1	1	8	101	90.99%	82.14%
Appropriateness of Emergency Medical Transportation treatment	0	1	1	14	98	85.96%	81.65%
Extent to which the services received were worth the fees charged	0	0	2	2	0	0.00%	69.35%
Overall rating of the care provided by our Emergency Medical Transportation service	1	2	0	13	101	86.32%	82.01%
Likelihood of recommending this ambulance service to others	1	2	0	13	93	85.32%	81.46%

