Medstar Mobile Healthcare

Fort Worth, TX Client 6511





1515 Center Street Lansing, Mi 48096 1 (517) 318-3800 support@EMSSurveyTeam.com www.EMSSurveyTeam.com

EMS System Report

October 1, 2020 to October 31, 2020

Your Score

98.36

Number of Your Patients in this Report

125

Number of Patients in this Report

6,539

Number of Transport Services in All EMS DB

168

Executive Summary

This report contains data from **125 Medstar Mobile Healthcare** patients who returned a questionnaire between **10/01/2020** and **10/31/2020**.

The overall mean score for the standard questions was **98.36**; this is a difference of **5.06** points from the overall EMS database score of **93.30**.

The current score of **98.36** is a change of **0.71** points from last period's score of **97.65**. This was the **5th** highest overall score for all companies in the database.

You are ranked **1st** for comparably sized companies in the system.

94.87% of responses to standard questions had a rating of Very Good, the highest rating. **99.77%** of all responses were positive.

5 Highest Scores



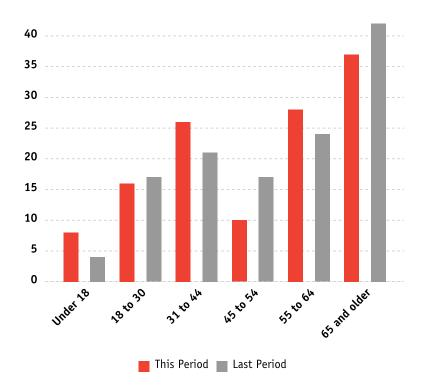
5 Lowest Scores





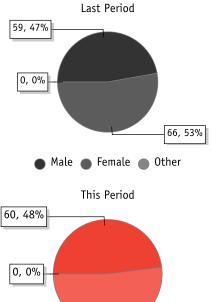
Demographics — This section provides demographic information about the patients who responded to the survey for the current and the previous periods. The information comes from the data you submitted. Compare this demographic data to your eligible population. Generally, the demographic

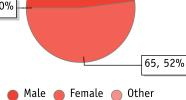
	Last Period				This Period				
	Total	Male	Female	Other	Total	Male	Female	Other	
Under 18	4	2	2	0	8	4	4	0	
18 to 30	17	10	7	0	16	7	9	0	
31 to 44	21	12	9	0	26	10	16	0	
45 to 54	17	7	10	0	10	5	5	0	
55 to 64	24	7	17	0	28	13	15	0	
65 and older	42	21	21	0	37	21	16	0	
Total	125	59	66	0	125	60	65	0	



Age Ranges



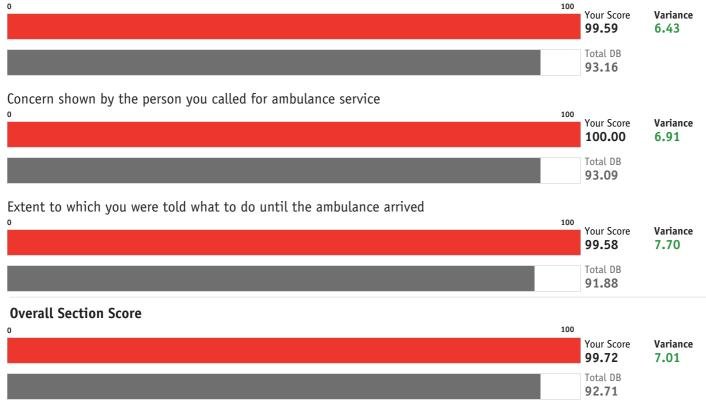




Dispatch Analysis

This report details results concerning dispatch performance. The report contains the mean scores for each survey item. The first column shows the organization score and the total EMS national database score; the second column is your difference from the database score.

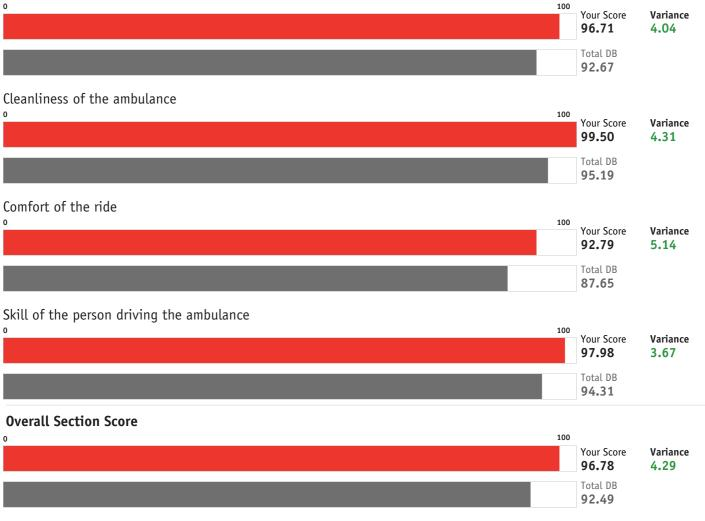
Helpfulness of the person you called for ambulance service



Ambulance Analysis

This report details the section results that concern ambulance performance. The report contains the mean scores for each survey item. The first column shows the organization score and the total database score, the second column is your difference from the database score.

Extent to which the ambulance arrived in a timely manner



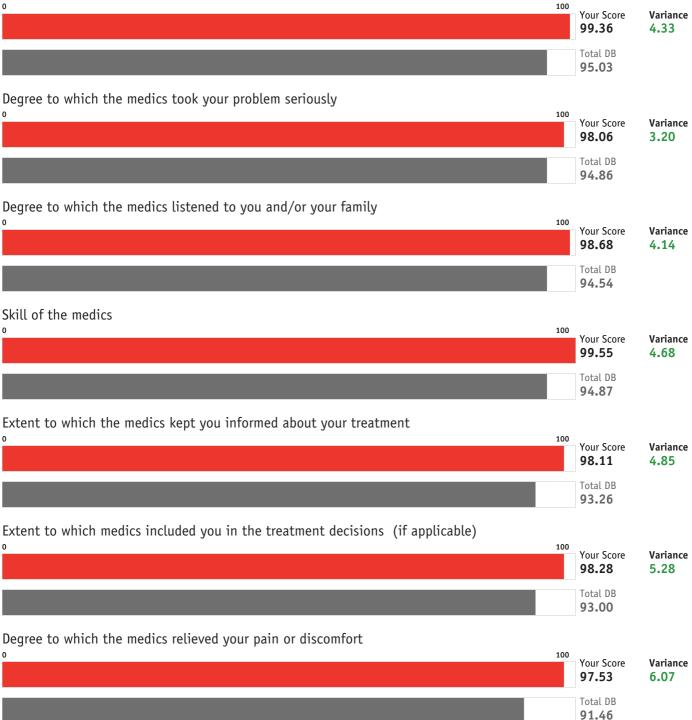


Ý

Medic Analysis

This report details the section results that concern medic performance. The report contains the mean scores for each survey item. The first column shows the organization score and the total database score, the second column is your difference from the database score.

Care shown by the medics who arrived with the ambulance





V

Page 6 of 22

Medic Analysis

This report details the section results that concern medic performance. The report contains the mean scores for each survey item. The first column shows the organization score and the total database score, the second column is your difference from the database score.

Medics' concern for your privacy

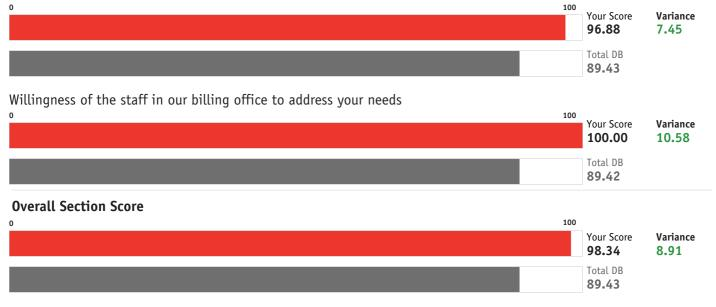


Ý

Billing Staff Assessment Analysis

This report details the section results that concern office performance. The report contains the mean scores for each survey item. The first column shows the organization score and the total database score, the second column is your difference from the database score.

Professionalism of the staff in our billing office



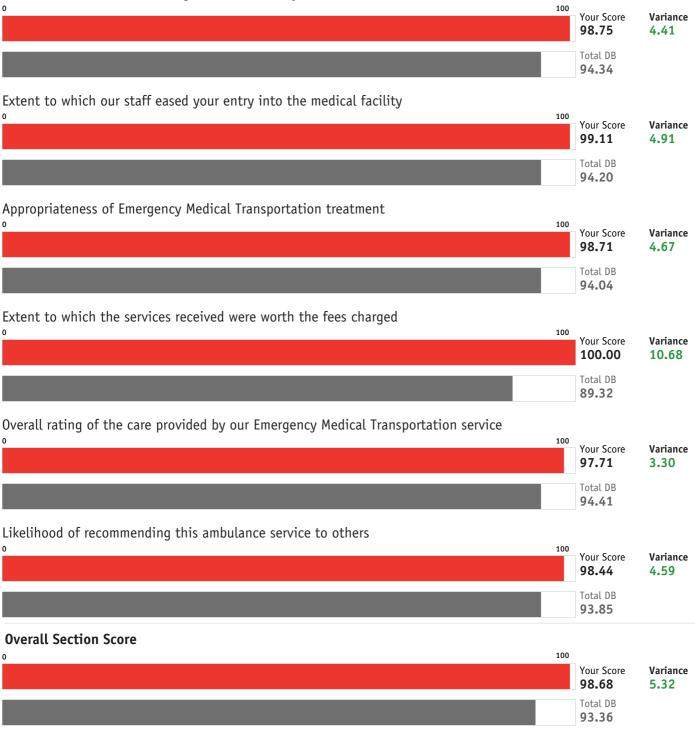




Overall Assessment Analysis

This report details the section results that concern assessment of performance. The report contains the mean scores for each survey item. The first column shows the organization score and the total database score, the second column is your difference from the database score.

How well did our staff work together to care for you





Question Analysis

This section lists a synopsis of the information about your individual questions and overall scores for this monthly reporting period. The first column shows the company score from the previous period, the second column shows the change, the third column shows your score for this period and the fourth column shows the total Database score.

Dispatch Analysis Helpfulness of the person you called for ambulance service	Last Period 98.75	Change 0.84	This Period 99.59	Total DB 93.16
Concern shown by the person you called for ambulance service	98.68	1.32	100.00	93.09
Extent to which you were told what to do until the ambulance arrived	97.86	1.72	99.58	91.88
Ambulance Analysis	Last Period	-	This Period	Total DB
Extent to which the ambulance arrived in a timely manner	93.69	3.02	96.71	92.67
Cleanliness of the ambulance	99.46	0.04	99.50	95.19
Comfort of the ride	93.61	-0.82	92.79	87.65
Skill of the person driving the ambulance	97.94	0.04	97.98	94.31
Medic Analysis	Last Period	Change	This Period	Total DB
Care shown by the medics who arrived with the ambulance	97.63	1.73	99.36	95.03
Degree to which the medics took your problem seriously	97.50	0.56	98.06	94.86
Degree to which the medics listened to you and/or your family	97.60	1.08	98.68	94.54
Skill of the medics	98.28	1.27	99.55	94.87
Extent to which the medics kept you informed about your treatment	97.14	0.97	98.11	93.26
Extent to which medics included you in the treatment decisions (if applicable)	98.26	0.02	98.28	93.00
Degree to which the medics relieved your pain or discomfort	95.49	2.04	97.53	91.46
Medics' concern for your privacy	98.44	-0.12	98.32	94.05
Extent to which medics cared for you as a person	97.39	1.45	98.84	94.93
Billing Staff Assessment Analysis	Last Period	Change	This Period	Total DB
Professionalism of the staff in our billing office	95.45	1.43	96.88	89.43
Willingness of the staff in our billing office to address your needs	100.00	-0.00	100.00	89.42



Ý

Question Analysis (Continued)

Overall Assessment Analysis	Last Period	Change	This Period	Total DB
How well did our staff work together to care for you	99.11	-0.36	98.75	94.34
Extent to which our staff eased your entry into the medical facility	98.45	0.66	99.11	94.20
Appropriateness of Emergency Medical Transportation treatment	98.55	0.16	98.71	94.04
Extent to which the services received were worth the fees charged	98.68	1.32	100.00	89.32
Overall rating of the care provided by our Emergency Medical Transportation	98.71	-1.00	97.71	94.41
Likelihood of recommending this ambulance service to others	98.79	-0.35	98.44	93.85



Monthly Breakdown

Below are the monthly responses that have been received for your service. It details the individual score for each question as well as the overall company score for that month.

	New	Dee	7	E.L	Maria	A	M	7	7.4	A	C	0
	Nov 2019	Dec 2019	Jan 2020	Feb 2020	Mar 2020	Apr 2020	May 2020	Jun 2020	Jul 2020	Aug 2020	Sep 2020	0ct 2020
Helpfulness of the person you called for ambulance service	98.65	97.73	99.31	99.11	97.86	98.86	95.59	95.97	97.44	95.14	98.75	99.59
Concern shown by the person you called for ambulance service	98.65	97.73	99.31	99.07	96.53	98.86	95.59	95.97	97.44	95.14	98.68	100.00
Extent to which you were told what to do until the ambulance arrived	98.65	96.77	99.26	99.04	97.79	98.86	95.10	95.97	97.44	95.14	97.86	99.58
Extent to which the ambulance arrived in a timely manner	94.33	93.44	96.19	98.49	98.13	98.19	94.11	95.34	93.30	92.59	93.69	96.71
Cleanliness of the ambulance	99.34	98.06	97.92	99.29	98.88	99.52	98.36	97.94	98.10	96.07	99.46	99.50
Comfort of the ride	90.42	87.27	85.81	92.87	94.59	92.88	89.15	85.29	85.93	91.15	93.61	92.79
Skill of the person driving the ambulance	98.45	96.57	95.44	99.51	97.28	97.52	95.29	94.38	95.57	93.93	97.94	97.98
Care shown by the medics who arrived with the ambulance	98.00	96.61	95.21	98.99	98.40	98.79	95.98	96.77	97.40	95.01	97.63	99.36
Degree to which the medics took your problem seriously	97.40	97.01	95.57	98.39	98.20	99.60	97.19	96.40	96.20	94.41	97.50	98.06
Degree to which the medics listened to you and/or your family	97.20	96.57	94.22	97.78	97.78	98.79	96.98	95.49	95.73	93.76	97.60	98.68
Skill of the medics	97.37	97.18	95.54	98.37	97.78	98.60	96.61	97.00	97.58	95.21	98.28	99.55
Extent to which the medics kept you informed about your treatment	97.58	96.47	94.34	98.55	97.13	96.77	96.35	95.17	95.25	93.35	97.14	98.11
Extent to which medics included you in the treatment decisions (if	97.03	96.70	94.65	96.09	96.74	97.35	95.69	92.82	95.04	94.13	98.26	98.28
Degree to which the medics relieved your pain or discomfort	94.06	93.10	90.08	94.48	93.20	95.15	89.34	83.90	86.69	89.65	95.49	97.53
Medics' concern for your privacy	98.53	97.54	95.67	98.84	98.48	97.82	96.44	95.75	97.36	94.60	98.44	98.32
Extent to which medics cared for you as a person	98.14	97.76	95.88	99.17	97.78	98.33	96.52	96.98	96.75	95.05	97.39	98.84
Professionalism of the staff in our billing office	62.50	100.00	100.00	100.00	83.44	100.00	81.25	100.00		67.00	95.45	96.88
Willingness of the staff in our billing office to address your needs	50.50	100.00	100.00	100.00	83.44	100.00	81.25	100.00		67.00	100.00	100.00
How well did our staff work together to care for you	97.44	96.72	96.59	99.13	98.36	97.92	96.35	97.41	98.31	95.81	99.11	98.75
Extent to which our staff eased your entry into the medical facility	98.84	97.41	96.16	99.33	98.26	99.11	97.28	98.08	98.82	96.75	98.45	99.11
Appropriateness of Emergency Medical Transportation treatment	96.23	96.46	95.39	98.92	98.14	97.69	95.63	96.52	96.93	94.30	98.55	98.71
Extent to which the services received were worth the fees charged	88.89	82.14	65.75	94.44	86.17	75.25	50.13	50.00	100.00	92.82	98.68	100.00
Overall rating of the care provided by our Emergency Medical Transportation	95.97	96.11	95.01	97.67	97.52	97.71	95.26	96.55	97.29	92.79	98.71	97.71
Likelihood of recommending this ambulance service to others	96.08	95.56	96.44	98.48	97.71	98.11	95.50	96.55	96.67	93.55	98.79	98.44
Your Master Score	96.85	96.03	95.05	98.12	97.31	97.85	95.32	95.12	95.73	93.98	97.65	98.36
Your Total Responses	125	125	125	125	125	125	125	125	125	125	125	125





Monthly tracking of Overall Survey Score

102.5												
100.0												
97.5												
95.0												
92.5												
90.0												
87.5												
85.0												
82.5												
80.0												
77.5												
75.0												
72.5												
70.0												
	Dec 2019		Jan 2020 Feb 2020	Mar 2020	Apr 2020	May 2020	Jun 2020	Jul 2020	Aug 2020	Sep 2020	Oct 2020	
	ă	-	Ě Ľ	Σ	A	M)r		AL	Š	0	
			👝 Overall I	Benchmark R	lating 👝	Medstar M	obile Healt	hcare Surve	ey Rating			



V

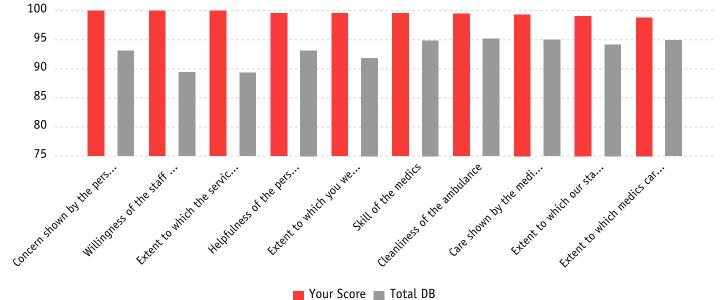
Greatest Increase and Decrease in Scores by Question

Increases Extent to which the ambulance arrived in a timely manner	Last Period 93.69	This Period 96.71	Change 3.02	Total DB Score 92.67
Degree to which the medics relieved your pain or discomfort	95.49	97.53	2.04	91.46
Care shown by the medics who arrived with the ambulance	97.63	99.36	1.73	95.03
Extent to which you were told what to do until the ambulance arrived	97.86	99.58	1.73	91.88
Extent to which medics cared for you as a person	97.39	98.84	1.45	94.93
Professionalism of the staff in our billing office	95.45	96.88	1.42	89.43
Concern shown by the person you called for ambulance service	98.68	100.00	1.32	93.09
Extent to which the services received were worth the fees charged	98.68	100.00	1.32	89.32
Skill of the medics	98.28	99.55	1.27	94.87
Degree to which the medics listened to you and/or your family	97.60	98.68	1.09	94.54
Decreases	Last Period	This Period	Change	Total DB Score
Overall rating of the care provided by our Emergency Medical Transportation service	98.71	97.71	-1.00	94.41
Comfort of the ride	93.61	92.79	-0.82	87.65
How well did our staff work together to care for you	99.11	98.75	-0.36	94.34
Likelihood of recommending this ambulance service to others	98.79	98.44	-0.35	93.85
Medics' concern for your privacy	98.44	98.32	-0.12	94.05



Greatest Scores Above Benchmarks by Question

Highest Above Benchmark	This Period	Variance	Total DB Score
Concern shown by the person you called for ambulance service	100.00	6.91	93.09
Willingness of the staff in our billing office to address your needs	100.00	10.58	89.42
Extent to which the services received were worth the fees charged	100.00	10.68	89.32
Helpfulness of the person you called for ambulance service	99.59	6.43	93.16
Extent to which you were told what to do until the ambulance arrived	99.58	7.71	91.88
Skill of the medics	99.55	4.68	94.87
Cleanliness of the ambulance	99.50	4.32	95.19
Care shown by the medics who arrived with the ambulance	99.36	4.33	95.03
Extent to which our staff eased your entry into the medical facility	99.11	4.90	94.20
Extent to which medics cared for you as a person 105	98.84	3.91	94.93



Your Score 🔳 Total DB



Key Drivers — This section shows the relative importance of each question to the respondents' overall satisfaction. The greater the coefficient number, the more important the issue is to your patients' overall satisfaction. The questions are arranged based on their weighted importance value.

Question	Your Score	Correlation Coeffecient
Professionalism of the staff in our billing office	96.88	1.0000000
Medics' concern for your privacy	98.32	.875427052
Extent to which the medics kept you informed about your treatment	98.11	.857233784
Extent to which medics cared for you as a person	98.84	.823731762
Degree to which the medics listened to you and/or your family	98.68	.806452151
Extent to which medics included you in the treatment decisions (if applicable)	98.28	.80535756
Degree to which the medics relieved your pain or discomfort	97.53	.800677184
Appropriateness of Emergency Medical Transportation treatment	98.71	.767280302
Skill of the medics	99.55	.74324925
Comfort of the ride	92.79	.74316367
Care shown by the medics who arrived with the ambulance	99.36	.732272547
How well did our staff work together to care for you	98.75	.730222855
Degree to which the medics took your problem seriously	98.06	.711037532
Extent to which our staff eased your entry into the medical facility	99.11	.696263681
Skill of the person driving the ambulance	97.98	.502332445
Cleanliness of the ambulance	99.50	.501238779
Extent to which the ambulance arrived in a timely manner	96.71	.376055133
Helpfulness of the person you called for ambulance service	99.59	.340008761
Extent to which you were told what to do until the ambulance arrived	99.58	.128788919



Company Comparisons — The following chart gives a comparison of the mean score for each question as scored by comparable companies. Your company is highlighted. There is also a green-shaded highlight of the highest score for each question. This will show how you compare to similar companies.

	Your			Comparison	Companies	5	
	Company	А	В	С	D	Е	F
Helpfulness of the person you called for ambulance service	99.59	93.27	92.86	93.94	94.17	89.37	93.80
Concern shown by the person you called for ambulance service	100.00	93.67	92.80	93.47	94.83	91.45	94.14
Extent to which you were told what to do until the ambulance	99.58	91.19	92.43	91.72	95.45	91.60	91.92
Extent to which the ambulance arrived in a timely manner	96.71	93.67	91.81	93.47	92.05	88.68	93.56
Cleanliness of the ambulance	99.50	94.29	95.34	95.17	95.83	93.40	95.31
Comfort of the ride	92.79	88.97	85.62	87.99	90.83	88.24	89.74
Skill of the person driving the ambulance	97.98	94.03	94.32	94.67	95.49	93.01	94.47
Care shown by the medics who arrived with the ambulance	99.36	93.54	95.65	94.75	94.84	91.83	96.12
Degree to which the medics took your problem seriously	98.06	93.27	94.58	94.62	94.26	91.77	95.85
Degree to which the medics listened to you and/or your family	98.68	92.05	94.30	94.20	95.42	91.68	95.59
Skill of the medics	99.55	93.90	95.17	94.30	93.35	92.49	95.74
Extent to which the medics kept you informed about your	98.11	90.32	92.90	92.58	93.00	89.98	93.84
Extent to which medics included you in the treatment decisions (if	98.28	91.30	92.74	92.27	94.79	90.37	93.93
Degree to which the medics relieved your pain or discomfort	97.53	89.65	91.32	91.50	92.79	88.15	91.15
Medics' concern for your privacy	98.32	91.64	93.94	93.35	94.64	92.53	93.69
Extent to which medics cared for you as a person	98.84	93.59	95.40	95.03	94.49	91.40	95.43
Professionalism of the staff in our billing office	96.88	85.32	89.91	90.26	92.57	87.87	90.01
Willingness of the staff in our billing office to address your needs	100.00	86.32	89.88	90.52	92.36	87.33	90.32
How well did our staff work together to care for you	98.75	92.30	93.80	93.64	95.26	91.18	94.17
Extent to which our staff eased your entry into the medical facility	99.11	92.00	95.13	94.26	94.75	91.99	93.82
Appropriateness of Emergency Medical Transportation treatment	98.71	92.72	93.86	94.46	97.73	91.84	94.52
Extent to which the services received were worth the fees charged	100.00	86.00	87.73	89.81	93.88	86.17	88.28
Overall rating of the care provided by our Emergency Medical	97.71	92.89	94.34	94.70	95.18	91.83	95.06
Likelihood of recommending this ambulance service to others	98.44	90.33	93.60	94.06	95.42	90.94	93.24
							_
Overall score	98.36	91.81	93.09	93.30	94.35	90.77	93.72
National Rank	5	61	50	46	33	68	42
Comparable Size (Large) Company Rank	1	15	11	9	4	16	5



Medstar Mobile Healthcare October 1, 2020 to October 31, 2020

Benchmark Comparison

	Your Company	Total DB	Similar Sized	Texas	CAAS	ACE
Appropriateness of Emergency Medical Transportation treatment	98.71	94.04	93.95	94.75	94.01	95.09
Degree to which the medics listened to you and/or your family	98.68	94.54	94.10	94.94	94.50	95.90
Medics' concern for your privacy	98.32	94.05	93.55	94.43	93.98	95.39
Care shown by the medics who arrived with the ambulance	99.36	95.03	94.81	95.09	95.09	96.21
Concern shown by the person you called for ambulance service	100.00	93.09	93.32	93.32	93.04	93.64
How well did our staff work together to care for you	98.75	94.34	93.98	94.60	94.38	95.86
Extent to which you were told what to do until the ambulance	99.58	91.88	92.19	92.79	91.89	93.08
Comfort of the ride	92.79	87.65	87.28	89.28	87.17	88.55
Degree to which the medics took your problem seriously	98.06	94.86	94.63	94.96	94.96	96.16
Extent to which the ambulance arrived in a timely manner	96.71	92.67	92.28	92.85	92.57	94.32
Likelihood of recommending this ambulance service to others	98.44	93.85	93.46	93.93	94.01	94.94
Skill of the medics	99.55	94.87	94.65	95.19	94.85	95.63
Extent to which the medics kept you informed about your	98.11	93.26	92.91	93.90	93.27	94.92
Extent to which medics included you in the treatment decisions	98.28	93.00	92.77	93.22	93.06	94.54
Degree to which the medics relieved your pain or discomfort	97.53	91.46	91.28	92.02	91.50	93.35
Cleanliness of the ambulance	99.50	95.19	95.08	95.31	95.21	96.08
Helpfulness of the person you called for ambulance service	99.59	93.16	93.28	93.30	93.11	94.18
Skill of the person driving the ambulance	97.98	94.31	94.02	94.41	94.27	95.03
Extent to which our staff eased your entry into the medical	99.11	94.20	94.19	94.65	94.33	94.96
Professionalism of the staff in our billing office	96.88	89.43	89.10	91.15	88.99	89.79
Extent to which the services received were worth the fees	100.00	89.32	89.08	90.62	89.41	90.53
Willingness of the staff in our billing office to address your	100.00	89.42	89.16	90.99	89.02	89.79
Overall rating of the care provided by our Emergency Medical	97.71	94.41	94.09	94.47	94.52	95.73
Extent to which medics cared for you as a person	98.84	94.93	94.61	94.69	95.00	96.10
Number of Surveys for the period	125					
Overall Score	98.36	93.04	92.82	93.54	93.01	94.16



Medstar Mobile Healthcare October 1, 2020 to October 31, 2020

Cumulative Comparisons

This section lists a synopsis of the information about your individual questions and overall scores over the entire lifetime of the dataset. The first column shows the company score and the second column details the total database score.

Overall Facility Rating	Your Score 93.45	Total DB 92.21
Dispatch	93.37	92
Helpfulness of the person you called for ambulance service	93.59	92.64
Concern shown by the person you called for ambulance service	93.57	92.42
Extent to which you were told what to do until the ambulance	92.94	90.94
Ambulance	93.36	91.84
Extent to which the ambulance arrived in a timely manner	93.88	92.05
Cleanliness of the ambulance	96.29	94.29
Comfort of the ride	88.70	87.40
Skill of the person driving the ambulance	94.55	93.64
Medic	94.34	93.17
Care shown by the medics who arrived with the ambulance	95.13	94.18
Degree to which the medics took your problem seriously	95.11	94.10
Degree to which the medics listened to you and/or your family	94.79	93.80
Skill of the medics	95.39	94.20
Extent to which the medics kept you informed about your treatment	93.94	92.39
	93.58	92.17
Extent to which medics included you in the treatment decisions (if	55.50	
Extent to which medics included you in the treatment decisions (if Degree to which the medics relieved your pain or discomfort	90.54	90.47
- · · · ·		90.47 93.16
Degree to which the medics relieved your pain or discomfort	90.54	

Medstar Mobile Healthcare October 1, 2020 to October 31, 2020

V

Cumulative Comparisons (Continued)

	Your Score	Total DB
Overall Facility Rating	93.45	92.21
Billing Staff Assessment	87.78	88.58
Professionalism of the staff in our billing office	87.75	88.54
Willingness of the staff in our billing office to address your needs	87.82	88.63
Overall Assessment	94.1	92.33
How well did our staff work together to care for you	95.43	93.32
Extent to which our staff eased your entry into the medical facility	95.54	93.48
Appropriateness of Emergency Medical Transportation treatment	94.97	93.23
Extent to which the services received were worth the fees charged	88.71	87.56
Overall rating of the care provided by our Emergency Medical	94.96	93.39
Likelihood of recommending this ambulance service to others	94.99	93.01

Top Box Comparisons

The Top Box Analysis displays the number of responses for the entire survey by question and rating. The Top Box itself shows the percentage of "Very Good" responses, the highest rating, for each question. Next to the company rating is the entire EMS DB rating for those same questions.

	Very Poor	Poor	Fair	Good	Very Good	Company % Very Good	EMS DB % Very Good
Overall Company Rating	4	1	18	90	2090	94.87%	78.21%
Dispatch	0	0	0	2	180	98.90%	76.61%
Helpfulness of the person you called for ambulance service	0	0	0	1	60	98.36%	78.07%
Concern shown by the person you called for ambulance service	0	0	0	0	61	100.00%	77.27%
Extent to which you were told what to do until the ambulance arrived	0	0	0	1	59	98.33%	74.49%
Ambulance	2	1	8	25	367	91.07%	76.36%
Extent to which the ambulance arrived in a timely manner	1	0	1	8	96	90.57%	76.77%
Cleanliness of the ambulance	0	0	0	2	99	98.02%	82.46%
Comfort of the ride	1	1	6	9	80	82.47%	65.86%
Skill of the person driving the ambulance	0	0	1	6	92	92.93%	80.35%
Medic	1	0	10	33	935	95.51%	81.42%
Care shown by the medics who arrived with the ambulance	0	0	0	3	114	97.44%	83.81%
Degree to which the medics took your problem seriously	0	0	2	5	109	93.97%	84.06%
Degree to which the medics listened to you and/or your family	0	0	1	4	109	95.61%	83.32%
Skill of the medics	0	0	0	2	109	98.20%	83.36%
Extent to which the medics kept you informed about your treatment	0	0	1	6	99	93.40%	79.09%

Top Box Comparisons (Continued)

	Very Poor	Poor	Fair	Good	Very Good	Company % Very Good	EMS DB % Very Good
Overall Company Rating	4	1	18	90	2090	94.87%	78.21%
Extent to which medics included you in the treatment decisions (if applicable)	0	0	2	3	97	95.10%	78.86%
Degree to which the medics relieved your pain or discomfort	1	0	2	2	96	95.05%	75.30%
Medics' concern for your privacy	0	0	2	3	99	95.19%	80.62%
Extent to which medics cared for you as a person	0	0	0	5	103	95.37%	84.31%
Billing Staff Assessment	0	0	0	1	14	93.33%	65.89%
Professionalism of the staff in our billing office	0	0	0	1	7	87.50%	65.64%
Willingness of the staff in our billing office to address your needs	0	0	0	0	7	100.00%	66.14%
Overall Assessment	1	0	0	29	594	95.19%	79.55%
How well did our staff work together to care for you	1	0	0	2	116	97.48%	81.31%
Extent to which our staff eased your entry into the medical facility	0	0	0	4	108	96.43%	81.01%
Appropriateness of Emergency Medical Transportation treatment	0	0	0	б	110	94.83%	80.56%
Extent to which the services received were worth the fees charged	0	0	0	0	61	100.00%	70.61%
Overall rating of the care provided by our Emergency Medical Transportation service	0	0	0	11	109	90.83%	82.16%
Likelihood of recommending this ambulance service to others	0	0	0	6	90	93.75%	81.63%

