

MEMORANDUM

DATE: July 27, 2022

TO: MAEMSA Board of Directors

FROM: Kenneth J. Simpson, CEO

SUBJECT: Board of Directors ePacket for July 2022

Enclosed are the board reports for July 2022. If you have any questions, please feel free to contact me at (817) 522-2865 or ksimpson@medstar911.org.

TABLE OF CONTENTS

Chief Executive Officer	
• Chief Executive Officer Report	Pg. 3-4
Office of the Medical Director	
Office of the Medical Director Report	Pg. 5-12
Chief Transformation Officer	
 Transformation Report July 2022 MIH Referrals- June 2022 Chief Financial Officer	Pg. 13-17 Pg. 18-22
 Summary Board Report June 30, 2022 June 2022 Balance Sheet June 2022 Income Statement June 2022 Key Financial Indicators EPAB Cash Expenditure Detail 	Pg. 23 Pg. 24 Pg. 25-26 Pg. 27 Pg. 28
Chief Human Resources Officer	
 Human Resources Cover Page June 2022 Diversity Statistics June 2022 FMLA Detail June 2022 Leave of Absence June 2022 Separation Statistics June 2022 Staffing June 2022 Turnover 	Pg. 29 Pg. 30-32 Pg. 33 Pg. 34 Pg. 35 Pg. 36 Pg. 37
Operations	
 June 2022 Operations Report June 2022 Mutual Aid June 2022 System Performance Compliance and Legal	Pg. 38-40 Pg. 41-45 Pg. 46-48
Compliance Officer's Report	Pg. 49

Metropolitan Area EMS Authority dba MedStar Mobile Healthcare

Chief Executive Officer's Report-June 30, 2022

<u>Fort Worth Study</u>- Several stakeholders in Fort Worth's staffing study gathered with the City Gate consultant to discuss the recommendations and findings. It has been recommended that we find short- and long-term solutions to the dispatch process that will give residents a better, more patient centered experience when they call 911.

Another recommendation is to continue through the reprioritization process to evaluate whether the priorities assigned to specific call types are as accurate as they can be, which will also allow for those cities interested in evaluating the calls they respond to a better basis for determining what resources to send when. It was also suggested that response time standards be analyzed with input from different perspectives in the community. As of this writing we have had our first meeting regarding reprioritization, which resulted in positive conversation about steps for progressive action and proactive communication.

There are some steps the Board of Directors should take with regard to how the Interlocal specifies the Performance Standards Committee should be appointed. This change was made with the last revision as previous revisions made System Performance Committee makeup the responsibility of Authority Staff. This change provides the opportunity insight from a diverse makeup of committee members.

Both representatives from the consulting group and City of Fort Worth Staff have been inclusive and expressed commitment to finding solutions to the challenges the we are all facing from this exponential growth. We will be having further discussions about how to develop groups to analyze call center processes, ensure advanced life support access remains equitable, and how we can work together to build a better, stronger system of care for Fort Worth and the surrounding communities. We remain encouraged by the openness, inclusiveness, and communication we've seen throughout the process.

<u>Texas Wristband</u>- MedStar participated in a pilot program to evaluate the effectiveness of patient tracking program that required the application of a wristband to all transported patients and the entry of the wristband number into the patient's electronic patient record. This program was hosted by the Trauma Regional Advisory Councils in the State.

The goal of this program is to provide better patient tracking during mass casualty incidents, and, possibly, better resident tracking during things like natural disasters when people may have to be moved multiple times between various locations. The intent of making this widely available is the understanding that processes used on a daily basis will likely be replicated during unusual events like mass casualty events and natural disasters.

The results of the pilot project were positive so the Trauma Regional Advisory Councils are scaling this program up and will require all EMS providers to utilize the wristbands and are working to require all hospitals to have a field in their electronic charting for the number listed on each wristband. Additionally, the State is sponsoring a program called Pulsara, which consists of electronic notification and reporting to the hospitals of the

patients that are coming to them. MedStar is in the process of trialing this software with our electronic patient care software.

<u>Human Resources</u>- The final module for the ADP implementation should be completed by August 1, 2022. This is the scheduling and timekeeping module. Our current vendor provided all their customers notice that they were changing the clock-in and clock-out procedures we us, so this implementation will be timely in avoiding that change. The HR team continues to work diligently on recruitment and retention, and we have seen an increase in the providers utilized to respond to calls.

You will note, from the operations section, we have experienced record setting call volume increases. Our HR team is working with operations, transformation, and other departments to plan activities that will allow our frontline providers to enjoy fun filled activities and allow us an opportunity to express our appreciation for how hard they are working.

<u>Billing/EMS | MC</u>- We continue to see some billing challenges with our outside billing company with errors and cash projections. Their cash collections in May and June did increase, but July has been down slightly. We have hired some additional pre-billers to help with the insurance verification process, and we continue to work with them to identify the cause of the errors that are found and correct those errors.

There are reasons to be optimistic, but, as a reminder, due to the inherent lag in the billing and collections process it is difficult to predict whether the total collections per trip goal will be met until we are several months after the date of service, which is why the contract allowed for the first evaluation to be made twelve months after go live. This is one of the more significant variables as we build the 2022/23 budget. We are monitoring the performance closely and will take additional steps if necessary.

<u>Chief Operating Officer</u>- The Chief Operating Officer position has remained in the budget, but the position has gone unfilled. We are evaluating the job description of the COO and will begin the process of filling that position and setting the reporting structure soon.

<u>University of North Texas Health Science Center</u>- After a meeting with some of the leadership at UNTHSC we are working on finishing a high-level memorandum of understanding that will lay the groundwork for future collaboration and discussion about ways we can work together with other community organizations and departments to improve the quality of life and health in the communities we serve.



Education and Training

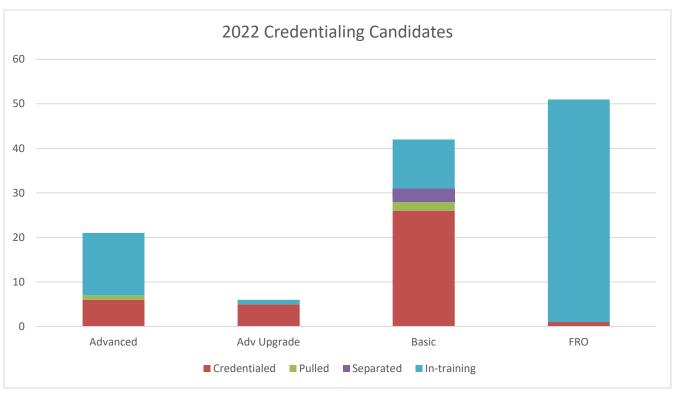
- System MCD Training
 - FROs in-process
- OMD 22Q2CE June
 - Completed
 - EKG Rhythm recognition and STEMI identification
- OMD 22Q3 CE September
 - Resuscitation / ECPR / VAD Management

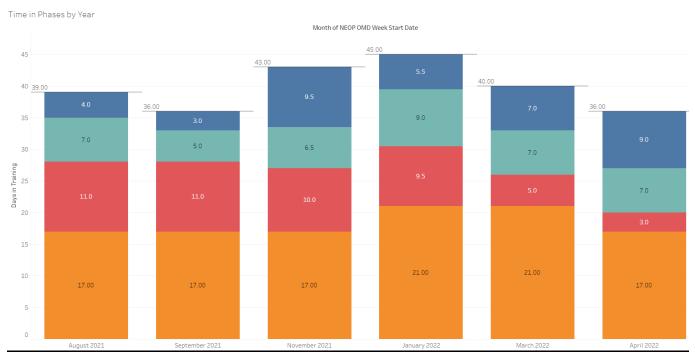
Course Attendance	BCLS	ACLS	Pedi	AMLS	PHTLS	Additional Course Challenges
MedStar	37	38	19	37	38	3
FRO	0	2	0	8	3	0
External	5	0	0	1	2	0

Credentialing

The Office of the Medical Director provides medical direction for the MedStar System and First Responder Organizations in the Fort Worth, Texas area.







* Begins with the first day of clinical NEOP through credentialing.

The Office of the Medical Director provides medical direction for the MedStar System and First Responder Organizations in the Fort Worth, Texas area.



Quality Assurance

Case Acuity		
	May 2022	June 2022
High	2 (2.6%)	3 (5.0%)
Moderate	25 (32.1%)	14 (23.3%)
Low	40 (51.3%)	36 (60.0%)
Non QA/QI	11 (14.1%)	7 (11.7%)
Grand Total	78 (100.0%)	60 (100.0%)

Case Disposition		
	May 2022	June 2022
Needs Improvement	58 (74.4%)	40 (66.7%)
Forwarded	5 (6.4%)	
No Fault	14 (17.9%)	19 (31.7%)
Pending	1 (1.3%)	1 (1.7%)
Grand Total	78 (100.0%)	60 (100.0%)

Cases by Origin

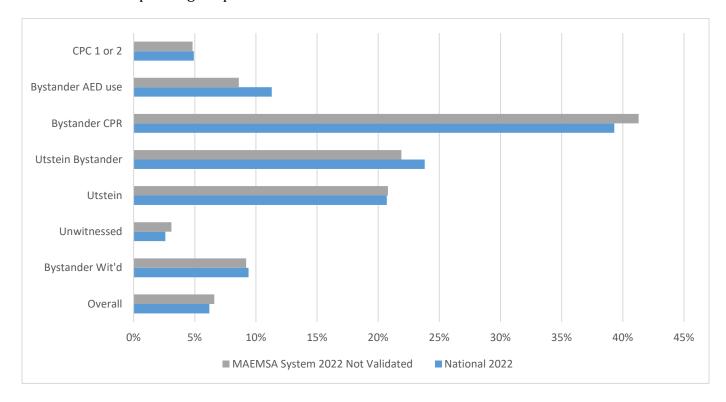


The Office of the Medical Director provides medical direction for the MedStar System and First Responder Organizations in the Fort Worth, Texas area.



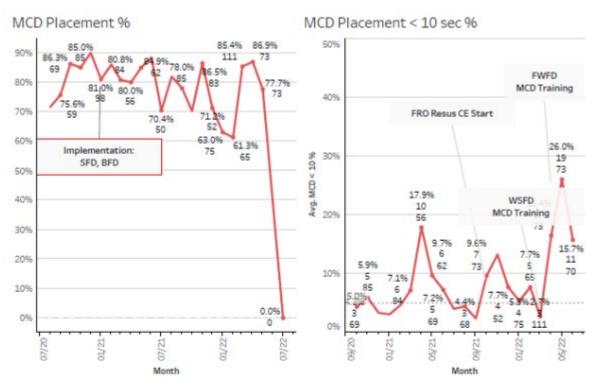
CARES 2022

- A shift is happening with hopes of a trend to follow
 - Overall survival: MedStar > National
 - CPC 1 or 2: MedStar (4.83%) = National (4.93%) Close enough!
 - Utstein: MedStar > National
 - Area for improvement, Utstein Bystander. This reflects the lack of Public AED use. This is a public education opportunity. If we can get more AEDs to the scene and people to use them, a shift in this area would also be appreciated
- o 664 worked cardiac arrest
- o 35 pending hospital outcomes

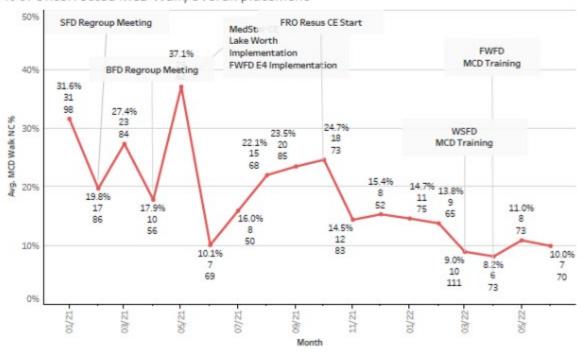


The Office of the Medical Director provides medical direction for the MedStar System and First Responder Organizations in the Fort Worth, Texas area.





% of Uncorrected MCD Walk/Overall placement

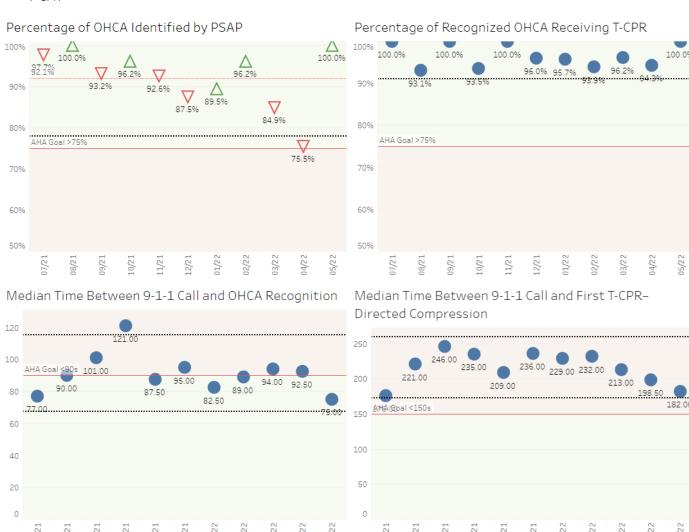


The Office of the Medical Director provides medical direction for the MedStar System and First Responder Organizations in the Fort Worth, Texas area.



*MCD Placement % for July not available

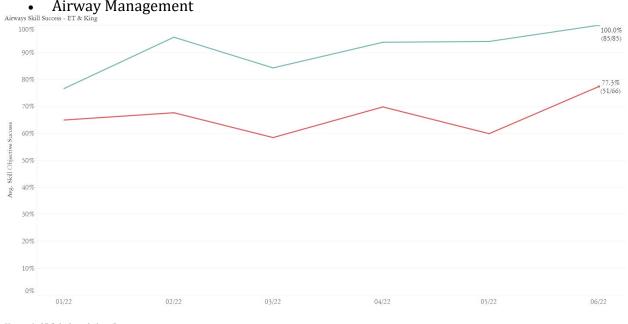
T-CPR

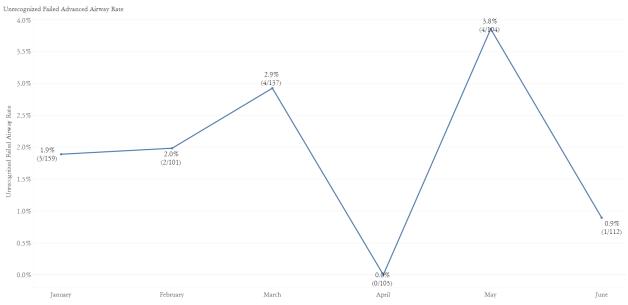


The Office of the Medical Director provides medical direction for the MedStar System and First Responder Organizations in the Fort Worth, Texas area.









The Office of the Medical Director provides medical direction for the MedStar System and First Responder Organizations in the Fort Worth, Texas area.



System Diagnostics

Cardiac Arrest	Goal	Jan-22	Feb-22	Mar-22	Apr-22	May-22		Current Avg.		Goal
% of recognizable Out-of-Hospital Cardiac Arrests (OHCA) cases correctly identified by Dispatch	х	89.6%	96.2%	84.9%	75.5%			86.0%		75%
Median time between 9-1-1 call and OHCA recognition		0:01:22	0:01:29	0:01:22	0:01:33			0.0%		< 0:01:30
% of recognized 2nd party OHCA cases that received tCPR	х	95.7%	93.9%	93.6%	94.3%			98.6%		75%
Median time between 9-1-1 Access to tCPR hands on chest time for OHCA cases		0:03:49	0:03:52	0:03:05	0:03:19			0.1%		<0:02:30
% of cases with time to tCPR < 180 sec from first key stroke		67.8%	75.9%	60.7%	69.1%			71.3%		
% of cases with CCF ≥ 90%		70.0%	75.0%	59.0%	70.0%			79.9%		90%
% of cases with compression rate 100-120 cpm 90% of the time		95.6%	94.7%	94.5%	93.4%			89.7%		90%
% of cases with compression depth that meet appropriate depth benchmark 90% of the time		46.2%	44.0%	52.7%	34.4%			33.7%		90%
% of cases with mechanical CPR device placement with < 10 sec pause in chest compression		10.5%	11.4%	7.0%	30.3%			19.9%		
% of cases with Pre-shock pause < 10 sec	х							89.2%		
% arrive at E/D with ROSC	х	15.7%	11.6%	18.5%	21.0%			16.7%		
% discharged alive	X	4.3%	5.3%	4.6%	9.9%			7.1%		
% neuro intact at discharge (Good or Moderate Cognition)	х	3.6%	4.2%	2.3%	7.4%			5.3%		
% of cases with bystander CPR		36.4%	44.2%	47.7%	40.7%			48.7%		
% of cases with bystander AED use		25.0%	24.2%		16.0%			19.8%		
STEMI	Goal	Jan-22	Feb-22	Mar-22	Apr-22	May-22	Jun-22	Current Avg.		Goal
% of suspected STEMI patients correctly identified by EMS		40.7%	51.6%	52.6%	66.7%	60.9%	61.1%	62.0%	75.0%	75%
% of suspected STEMI patients w/ASA admin (in the absence of contraindications)		86.7%	93.9%	94.4%	96.3%	97.1%	90.9%	94.5%	90.0%	90%
% of suspected STEMI patients w/NTG admin (in the absence of contraindications)		86.7%	87.9%	94.4%	88.9%	94.3%	81.8%	87.7%	90.0%	90%
% of suspected STEMI patients with 12L acquisition within 10 minutes of patient contact		66.7%	54.6%	77.8%	66.7%	85.7%	78.8%	72.1%	90.0%	90%
% of suspected STEMI patients with 12L transmitted within 5 minutes of transport initiation		66.7%	63.6%	72.2%	74.1%	74.3%	66.7%	62.4%	90.0%	90%
% of suspected STEMI patients with PCI facility notified of suspected STEMI within 10 minutes of EMS patient contact		3.3%	12.1%	8.3%	14.8%	31.4%	33.3%	18.5%	75.0%	75%
% of patients with Suspected STEMI Transported to PCI Center		100.0%	100.0%	100.0%	96.3%	100.0%	100.0%	99.6%	100.0%	90%
% of suspected STEMI patients with EMS activation to Cath Lab intervention time < 90 minutes		0.0%	7.7%	12.5%	25.0%	40.0%	22.2%	32.7%	50.0%	50%

The Office of the Medical Director provides medical direction for the MedStar System and First Responder Organizations in the Fort Worth, Texas area.

Transformation Report

July 2022

Alternate Payment Models & Expanded Services

- ET3 Model
 - Updated outcomes attached.
 - Updates provided to field staff during OMD CE in June
- Medicaid Payment for "ET3-Like" services
 - TxEMSA and Texas EMS Coalition for Innovation submitted comments
 - o Overall, rules are excellent!
 - o HHSC is on target for a 9/1/22 launch
- Expansion of ET3 model to Medicaid and Cigna patients planned for 9/1/22

Reducing HOT Vehicle Operations Project

- Continuing to submit data to NEMSQA and meet with internal team
- Project plan and timeline on target (attached)
- Patient perception of ambulance response timeliness completed (attached)
 - o For P3, ambulance only responses
 - No correlation to patient satisfaction and response time
 - Even for responses > 30 minutes
- FRO perception survey provided to FRO chiefs 6/23/22 for their departments
 - 10 responses received so far
- Community perception survey finalized and launched 7/6/22
 - Thanks to City of Fort Worth for assisting with distribution!
 - o 216 responses received so far

MedStar Foundation Clay Shoot, May 31, 2022

- Net proceeds = \$25,312
 - \$12,656 each to the MedStar Foundation and Jordan Elizabeth Harris Foundation
- Next scheduled clay shoot, 5/30/23
 - o Partner organization will be A Wish With Wings

Upcoming Presentations:

Event (location)	Date	Attendees
Pinnacle EMS (Marco Island, FL)	July 2022	~750
Texas EMS Alliance Evolution (Horseshoe Bay, TX)	Aug 2022	~175
ICMA Annual Conference (Columbus, OH)	Sept 2022	~1,500
{ <mark>4-hour workshop on effective EMS system design</mark> }		
Amer. Amb. Assoc. Annual Conf. (Nashville, TN)	Sept 2022	~750
EMS Expo (Orlando, FL)	Oct 2022	~3,000
South Carolina EMS Leadership Conf. (Greenville, SC)	Oct 2022	~500
California Ambulance Association (Anaheim, CA)	Sept 2022	~500
Texas EMS Conference (Austin, TX)	Nov 2022	~1,500
Iowa State EMS Conference	Nov 2022	~600

Media Summary

Local -

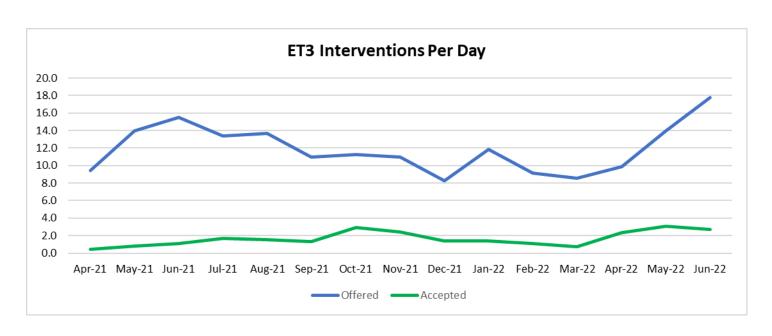
- Hot weather safety/kids in hot cars (351 media reports that included MedStar)
 - o NBC 5, CBS 11, FOX 4, ABC 8, KRLD, WBAP, Star-Telegram

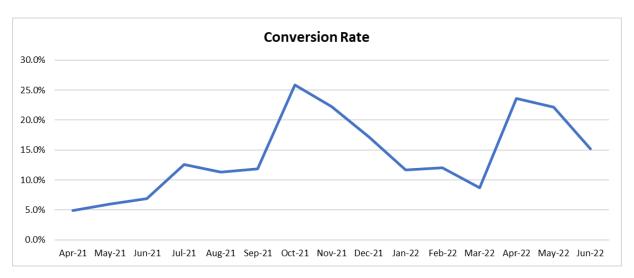
National -

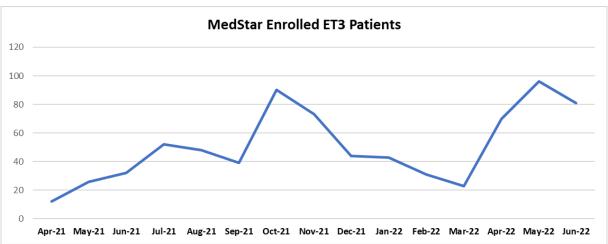
- ABC News national story heat and live from MedStar
- CBS National news story on heat

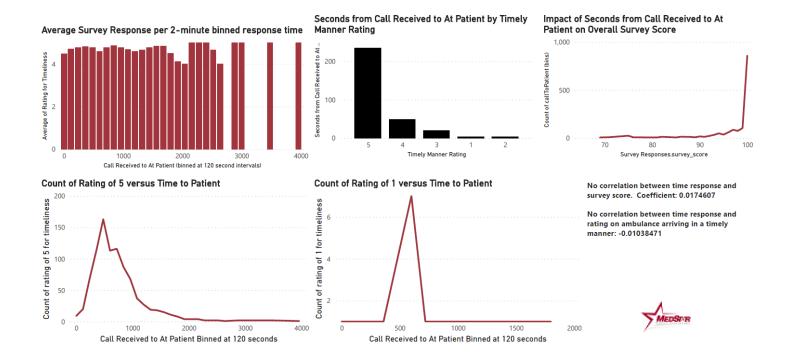
ET3 Model Outcome Summary:

ET3 Program Summary			
April 5, 2021 through:	7/10/2022		
Overall Emergency Response Volume (No Card 33 or 37)			<u>Notes</u>
Documented Medicare Patient Contacts	38,893		
<u>≥</u> 65	28,192	72.5%	
< 65	10,640	27.4%	
Not Documented	61		
Transported	33,096	85.1%	
AMA (incl. Refused All Care & Refusal w/o Capacity)	3,746	9.6%	
ET3 Intervention Offered	5,987	15.4%	(All Payers)
ET3 Intervention Accepted	789	13.2%	(All Payers)
IES	783		
MHMR	5		
Outcomes			
Transported	62	7.9%	
Hospital ED	57		
Other	5		
TIP	727	92.8%	
Dispatch Health Referral	346	47.6%	
MCOT Referral	4		





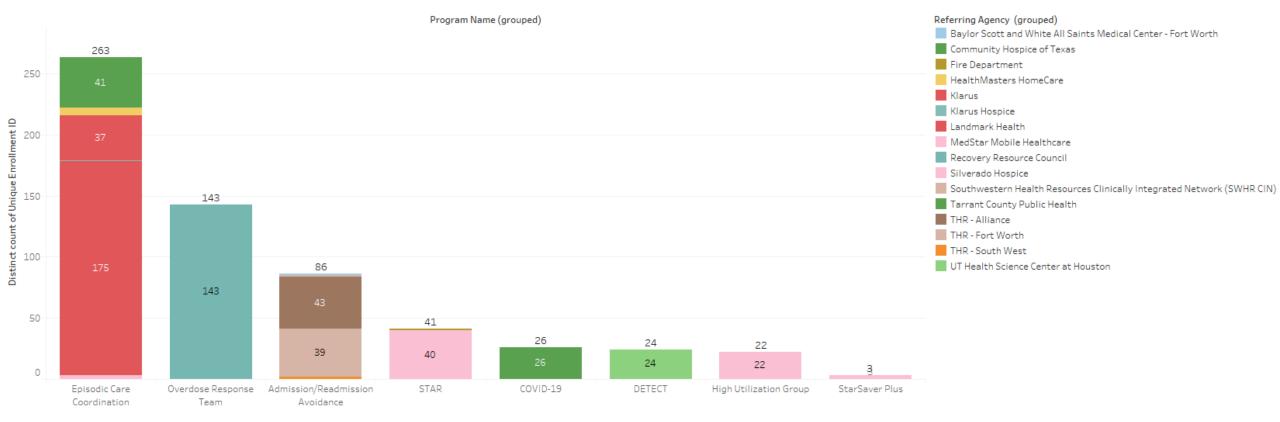




10 12 13 13 13 13 13 13 13	Reducing HOT Response Vehicle Operations	= Comple	ted												
Reb 22 Reb 22 Reb 22 Reb 23 Reb 24 Reb 24 Reb 25 Reb 26 R	Workplan/Timeline	= Planne	i												
in this Election Lab Securities in Parisit. In this Internation Lab Securities Project. In this Internation Lab Securities Project International Filip participants. In this Internation Lab Securities Project International Filip participants. In this International Project Interna		22 F-b 22	NA 22	4 22	Na 22	1 22	1	A 22	C 22	0-1-22	N 22	D 22	1 22	F-1- 22	
The control of the Co		ali-22 Feb-22	IVIdI-22	Ар1-22	IVIAY-22	Juli-22	Jui-22	Aug-22	3ep-22	001-22	1404-22	Dec-22	Jai1-23	Feb-23	IVIAI-
Treation and part of the LMO System Performance Committee and Involve INO participants. Figurity of the System Seed of English as an area of employed and why year. (Most deciding the received it is along always to the control of t															
Section April Print Section and exercised and white many. Under Developing Printed and April Apr	Join NEMSQA L&S Reduction Project.														
And the count of the response of the response of the country of th	Introduce concept to EMS System Performance Committee and invite FRO participants.														
Assistance of the Community Perception Survey. Seeds AMS Statement and Driver Oligation. Freeds AMS Statement AMS Statemen	Explain why this is an area of emphasis and why now. (Data showing increased risk during driving hot, data showing marginal improvement in response times, data showing % of calls that time makes clinical difference, data showing # of MVCs we're involved in driving hot despite nationally recognized driver training, data showing injuries from driving hot to														
remaint for control and St treatments. Freeton Medical remaint whethous project monthly. Freeton Medical remaint whethous project monthly. Freeton Medical remaint whethous project monthly. Freeton Medical remaint whethous project monthly project monthly response survey. Freeton Medical remaint whethous remaints whethous project monthly remaint project monthly remainted by the project mont	scene and from scene).														
Treate Medistar internal workgroup. Greate AIM Statement and Driver Diagram. Treate/Agravore internal Medistar employee NOT operations survey. Develop Community Perception Survey/seek stateholder input. Treate/Agravore internal Medistar employee NOT operations survey. Treate Aim Statement and Entire employee NOT operations survey. Treate Aim Statement and Entire employee NOT operations survey. Treate Aim Statement of Treate Aim Statement of Treated Aim Not Classification (DMIGGA, AIM PIA, BROWC), CHARLIE, BULL IA. Treated Statement of Treated Aim Not Classification (DMIGGA, AIM PIA, BROWC), CHARLIE, BULL IA. Treated Statement of Treated Aim Statement of Treated Aim Not Classification (DMIGGA, AIM PIA, BROWC), CHARLIE, BULL IA. Treated Statement of Treated Aim Statement of Treated Aim Not Classification (DMIGGA, AIM PIA, BROWC), CHARLIE, BULL IA. Treated Statement of Treated Aim Pia Statement of Treated Aim Not Classification (DMIGGA, AIM PIA, BROWC), CHARLIE, BULL IA. Treated Statement of Treated Aim Pia Statement of Treated Aim Not Classification (DMIGGA, AIM PIA, BROWC), CHARLIE, BULL IA. Treated Statement of Treated Aim Pia Statement of Treated Aim Not Classification (DMIGGA, AIM PIA, BROWC), CHARLIE, BULL IA. Treated Statement of Treated Aim Not Classification (DMIGGA, AIM PIA, BROWC), CHARLIE, BULL IA. Treated Statement of Treated Aim Not Classification (DMIGGA, AIM PIA, BROWC), CHARLIE, BULL IA. Treated Statement of Treated Aim Not Classification (DMIGGA, AIM PIA, BROWC), CHARLIE, BULL IA. Treated Statement of Treated Aim Not Classification (DMIGGA, AIM PIA, BROWC), CHARLIE, BULL IA. Treated Statement of Treated Aim Not Classification (DMIGGA, AIM PIA, BROWC), CHARLIE, BULL IA. Treated Statement of Treated Aim Not Classification (DMIGGA, AIM PIA, BROWC), CHARLIE, BULL IA. Treated Statement of Treated Aim Not Class	Evaluate EMD codes with patient presentations with low instances of acute medical emergencies, ALS interventions, HOT transports, or critical ALS treatments.														
Treated And Statement and Driver Diagram. Created/approve internal Meditar employee HOT operations survey. Service Community Perception Survey/steek stakeholder input. Consider internal Meditar employee HOT operations survey. Size Memory Low Community Perception Survey/steek stakeholder input. Variety everage time differences for HOT vs. COLD operations. Variety everage time differences for HOT vs. COLD operations. Variety everage time differences for HOT vs. COLD operations. Variety everage time differences for HOT vs. COLD operations. Variety everage time differences for HOT vs. COLD operations. Variety everage time differences for HOT vs. COLD operations. Variety everage time differences for HOT vs. COLD operations. Variety everage time differences for HOT vs. COLD operations. Variety everage time differences for HOT vs. COLD operations. Variety everage time differences for HOT vs. COLD operations. Variety everage time differences for HOT vs. COLD operations. Variety everage time differences for HOT vs. COLD operations. Variety everage time differences for HOT vs. COLD operations. Variety everage time differences for HOT vs. Cold operations. Variety everage time differences for HOT vs. Cold operations. Variety everage time differences for HOT vs. Cold operations. Variety everage time differences for HOT vs. Cold operations. Variety everage time differences for HOT vs. Cold operations. Variety everage time differences for HOT vs. Cold operations. Variety everage time differences for HOT vs. Cold operations. Variety everage time differences for HOT vs. Cold operations. Variety everage time differences for HOT vs. Cold operations. Variety everage time differences for HOT vs. Cold operations. Variety everage time differences for HOT vs. Cold operations. Variety everage time differences for HOT vs. Cold operations. Variety everage time differences for HOT vs. Cold operations. Variety everage time differences for HOT vs. Cold operations. Variety everage time differences for HOT vs.	Mine and submit Data to NEMSQA project monthly.														
The start Approve internal Medistar employee HOT operations perception survey. Sometic internal Medistar employee HOT operations survey. Item Member City Councils on the Project. Workpase average time differences for HOT vs. COLD operations. Workpase average time differences for HOT vs. COLD operations. Workpase average time differences for HOT vs. COLD operations. Workpase average time differences for HOT vs. COLD operations. Workpase average time differences for HOT vs. COLD operations. Workpase average time differences for HOT vs. COLD operations. Workpase average time differences for HOT vs. COLD operations. Workpase average time differences for HOT vs. COLD operations. Workpase average time differences for HOT vs. COLD operations. Workpase average time differences for HOT vs. COLD operations. Workpase average time differences for HOT vs. COLD operations. Workpase average time differences for HOT vs. COLD operations. Workpase average time differences for HOT vs. COLD operations. Workpase average time differences for HOT vs. COLD operations. Workpase average time differences for times for the HOT vs. Cold operations. Workpase average time differences for times for the HOT vs. Cold operations. Workpase average time differences for times for the HOT vs. Cold operations. Workpase average time differences for the HOT vs. Cold operations. Workpase average time differences for the HOT vs. Cold operations. Workpase average time differences for the HOT vs. Cold operations. Workpase average time differences for the HOT vs. Cold operations. Workpase average time differences for the HOT vs. Cold operations. Workpase average time differences for the HOT vs. Cold operations. Workpase average time differences for the HOT vs. Cold operations. Workpase average time differences for the HOT vs. Cold operations. Workpase average time differences for the HOT vs. Cold operations. Workpase average time differences for the HOT vs. Cold operations. Workpase average time differences for the HOT vs. Cold	Create MedStar internal workgroup.														
Develop Community Perception Survey/seek stakeholder Injust. Conduct internal MedStar employee HOT operations survey. Internal MedStar employee POT operations survey. Internal MedStar employee perception survey. Internal MedStar operations policy regarding HOT vehicle operations. Internal MedStar operations policy regarding the HOT vehicle operations. Internal MedStar operations policy regarding the HOT vehicle operations. Internal MedStar operations policy regarding the HOT vehicle operations. Internal MedStar operations policy regarding the HOT vehicle operations. Internal MedStar operations policy regarding process. Internal	Create AIM Statement and Driver Diagram.														
Conduct Infernal Meditar employee PIOT operations survey. Analyse average time differences for HIOT vs. COLD operations. Apulsion results from Meditar employee perception survey. Conduct Comparison of "Timely Ambulance Arrival" from EMS Survey Team Patient Experience Survey w/Response Times from Plotiny 3 Responses. Revise Meditar operations policy regarding HIOT vehicle operations. Sistributed FRO & Community Perception surveys. Statishish HOT/COLD & response priority criteria for Each EMD classification (DMEGA, ALPHA, BRAVO, CHARLIE, DELTA, CEND), potentially including sub-determinant. Conclude FRO/Public Perception survey, summarize and publish results. Conclude FRO/Public Perc	Create/Approve internal MedStar employee HOT operations perception survey.														
size Member City Councis on the Project. Avalyze average time differences for HOT vs. COLD operations. Avalyth results from MedStar employee perception survey. Conduct Comparison of "Timely Ambulance Arrival" from EMS Survey Team Patient Experience Survey w/Response Times Trom Priority 3 Responses. Average MedStar personse priority criteria for Each EMD classification (OMEGA, ALPHA, BRAVO, CHARLE, DELTA, Citol), potentially including sub-determinant. Conduct comparison of "Timely Ambulance Arrival" from EMS Survey Team Patient Experience Survey w/response times Trom all priority responses. Conclude FRO/Public Perception survey, summarise and publish results. Conclude FRO/Public	Develop Community Perception Survey/seek stakeholder input.														
Analyze average time differences for HOT vs. COLD operations. Sublish results from MedStar employee perception survey. Conduct Comparison of "Timely Ambulance Arrival" from EMS Survey Team Patient Experience Survey w/Response Times From Priority 3 Responses. Revise MedStar operations policy regarding HOT vehicle operations. Statistical Hot PCOLD & response priority criteria for Each EMD classification (OMEGA, ALPHA, BRAVO, CHARLE, DELTA, CHO), potentially including sub-determinant. Conduct comparison of "Timely Ambulance Arrival" from EMS Survey Team Patient Experience Survey w/response times from all priority responses. Conclude FRO/Public Perception survey, summarize and publish results. Revise Medical Director approval for revised response priorities for 6 month PDSA. Stabilish QI process for mandatory clinical review of HOT transports. Includes Chocks and balances to make sure there is no detrimental impact to clinical care from tested changes. Identify neutrics and a dashboard reporting process. Stabilish feedback loop for field staff for responses dispatched COLD they feel should have been dispatched HOT. Establish [1] Review PoSA data for a 6-month trial. Make any necessary adjustments to EMD Determinant response modes.	Conduct internal MedStar employee HOT operations survey.														
Abblish results from MedStar employee perception survey. Conduct Comparison of "Timely Ambulance Arrival" from EMS Survey Team Patient Experience Survey w/Response Times From Priority Responses. NewSee MedStar operations policy regarding HOT vehicle operations. Distribute FRO & Community Perception surveys. Stabilish PotTyCoD. & response priority criteria for Each EMD classification (OMEGA, ALPHA, BRAVO, CHARLE, DELTA, ECHO), potentially including sub-determinant. Conduct comparison of "Timely Ambulance Arrival" from EMS Survey Team Patient Experience Survey w/response times rom all priority responses. Conclude FRO/Public Perception survey, summarize and publish results. Seek Medical Director approval for revised response priorities for 6 month PDSA. Stabilish QI process for mandatory clinical review of HOT transports. Include checks and balances to make sure there is no detrimental impact to clinical care from tested changes. Identify metrics and a disabboard reporting process. Stabilish Teedback loop for field staff for responses dispatched COLD they feel should have been dispatched HOT. Establish It evelw/Re-evaluate EMD determinants that are identified more than once. Review/Re-evaluate EMD determinants that are identified more than once. Make any necessary adjustments to EMD Determinant response modes.	Brief Member City Councils on the Project.														
Conduct Comparison of "Timely Ambulance Arrival" from EMS Survey Team Patient Experience Survey w/Response From Priority 3 Responses. Revise Medistar operations policy regarding HOT whicle operations. Stabilish HOT/COLD & response priority criteria for Each EMD classification (OMEGA, ALPHA, BRAVO, CHARLIE, DELTA, CHON), potentially including sub-determinant. Conduct comparison of "Timely Ambulance Arrival" from EMS Survey Team Patient Experience Survey w/response times from all priority responses. Conclude FRO/Public Perception survey, summarite and publish results. Seek Medical Director approval for revised response priorities for 6 month PDSA. Stabilish Qi process for mandatory clinical review of HOT transports. Include checks and balances to make sure there is no detrimental impact to clinical care from tested changes. Identify metrics and a distributed reporting process. Stabilish feedback loop for field staff for responses dispatched COLD they feel should have been dispatched HOT. Establish Di Review Process for these notifications. Review PDSA data for a 6-month trial. Make any necessary adjustments to EMD Determinant response modes.	Analyze average time differences for HOT vs. COLD operations.														
Revise MedStar operations policy regarding HOT vehicle operations. Setablish MOT/COLD & response priority criteria for Each EMD classification (OMEGA, ALPHA, BRAVO, CHARLIE, DELTA, CEOLO, potentially including sub-determinant. Conduct comparison of "Timely Ambulance Arrival" from EMS Survey Team Patient Experience Survey w/response times from all priority responses. Conclude FRO/Public Perception survey, summarize and publish results. Seek Medical Director approval for revised response priorities for 6 month PDSA. Setablish Ol process for mandatory clinical review of HOT transports. Include checks and balances to make sure there is no detrimental impact to clinical care from tested changes. Identify metrics and a dashboard reporting process. Setablish Cedadack loop for field staff for responses dispatched COLD they feel should have been dispatched HOT. Establish Oil Review Process for treas profices notifications. Review/Re-evaluate EMD determinants that are identified more than once. Make any necessary adjustments to EMD Determinant response modes.	Publish results from MedStar employee perception survey.														
Stablish HOT/COLD & response priority criteria for Each EMD classification (OMEGA, ALPHA, BRAVO, CHARLIE, DELTA, CCHO), potentially including sub-determinant. Conduct comparison of "Timely Ambulance Arrival" from EMS Survey Team Patient Experience Survey w/response times from all priority responses. Conclude FRO/Public Perception survey, summarize and publish results. Seek Medical Director approval for revised response priorities for 6 month PDSA. Stabilish QI process for mandatory clinical review of HOT transports. Include checks and balances to make sure there is no detrimental impact to clinical care from tested changes. Identify nettrics and a dishibourd reporting process. Stabilish Geld port frield staff for responses dispatched COLD they feel should have been dispatched HOT. Establish all Review Process for these notifications. Review/Re-evaluate EMD determinants that are identified more than once. Seview PDSA data for a 6-month trial. Make any necessary adjustments to EMD Determinant response modes.	Conduct Comparison of "Timely Ambulance Arrival" from EMS Survey Team Patient Experience Survey w/Response Times From Priority 3 Responses.														
Establish HOT/COLD & response priority criteria for Each EMD classification (OMEGA, ALPHA, BRAVO, CHARLIE, DELTA, ECHO), potentially including sub-determinant. Conduct comparison of "Timety Ambulance Arrival" from EMS Survey Team Patient Experience Survey w/response times rom all priority responses. Conclude FRO/Public Perception survey, summarize and publish results. Seek Medical Director approval for revised response priorities for 6 month PDSA. Stablish QJ process for mandatory clinical review of HOT transports. Include checks and balances to make sure there is no detrimental impact to clinical care from tested changes. Identify metrics and a dashboard reporting process. Stablish feedback loop for field staff for responses dispatched COLD they feel should have been dispatched HOT. Establish QJ Review Process for these notifications. Review/Re-evaluate EMD determinants that are identified more than once. Review PDSA data for a 6-month trial. Make any necessary adjustments to EMD Determinant response modes.	Revise MedStar operations policy regarding HOT vehicle operations.														
ECHO), potentially including sub-determinant. Conduct comparison of "Timely Ambulance Arrival" from EMS Survey Team Patient Experience Survey w/response times from all priority responses. Conclude FRO/Public Perception survey, summarize and publish results. Seek Medical Director approval for revised response priorities for 6 month PDSA. Establish QI process for mandatory clinical review of HOT transports. Include checks and balances to make sure there is no detrimental impact to clinical care from tested changes. Identify metrics and a dashboard reporting process. Establish feedback loop for field staff for responses dispatched COLD they feel should have been dispatched HOT. Establish QI Review Process for these notifications. Review/Re-evaluate EMD determinants that are identified more than once. Review PDSA data for a 6-month trial. Make any necessary adjustments to EMD Determinant response modes.	Distribute FRO & Community Perception surveys.														
rom all priority responses. Conclude FRO/Public Perception survey, summarize and publish results. Seek Medical Director approval for revised response priorities for 6 month PDSA. Setablish QI process for mandatory clinical review of HOT transports. Include checks and balances to make sure there is no detrimental impact to clinical care from tested changes. Identify metrics and a dashboard reporting process. Setablish feedback loop for field staff for responses dispatched COLD they feel should have been dispatched HOT. Establish DI Review Process for these notifications. Review/Re-evaluate EMD determinants that are identified more than once. Review PDSA data for a 6-month trial. Make any necessary adjustments to EMD Determinant response modes.	Establish HOT/COLD & response priority criteria for Each EMD classification (OMEGA, ALPHA, BRAVO, CHARLIE, DELTA, ECHO), potentially including sub-determinant.														
Seek Medical Director approval for revised response priorities for 6 month PDSA. Establish QI process for mandatory clinical review of HOT transports. Include checks and balances to make sure there is no detrimental impact to clinical care from tested changes. Identify metrics and a dashboard reporting process. Establish feedback loop for field staff for responses dispatched COLD they feel should have been dispatched HOT. Establish QI Review Process for these notifications. Review/Re-evaluate EMD determinants that are identified more than once. Review PDSA data for a 6-month trial. Make any necessary adjustments to EMD Determinant response modes.	Conduct comparison of "Timely Ambulance Arrival" from EMS Survey Team Patient Experience Survey w/response times from all priority responses.														
Establish QI process for mandatory clinical review of HOT transports. Include checks and balances to make sure there is no detrimental impact to clinical care from tested changes. Identify metrics and a dashboard reporting process. Establish feedback loop for field staff for responses dispatched COLD they feel should have been dispatched HOT. Establish 2D Review Process for these notifications. Review PDSA data for a 6-month trial. Make any necessary adjustments to EMD Determinant response modes.	Conclude FRO/Public Perception survey, summarize and publish results.														
Include checks and balances to make sure there is no detrimental impact to clinical care from tested changes. Identify metrics and a dashboard reporting process. Establish feedback loop for field staff for responses dispatched COLD they feel should have been dispatched HOT. Establish QI Review Process for these notifications. Review/Re-evaluate EMD determinants that are identified more than once. Review PDSA data for a 6-month trial. Wake any necessary adjustments to EMD Determinant response modes.	Seek Medical Director approval for revised response priorities for 6 month PDSA.														
metrics and a dashboard reporting process. Establish feedback loop for field staff for responses dispatched COLD they feel should have been dispatched HOT. Establish feedback loop for field staff for responses dispatched COLD they feel should have been dispatched HOT. Establish feedback loop for field staff for responses dispatched COLD they feel should have been dispatched HOT. Establish feedback loop for field staff for responses dispatched COLD they feel should have been dispatched HOT. Establish feel for responses for these notifications. Review/Re-evaluate EMD determinants that are identified more than once. Review PDSA data for a 6-month trial. Wake any necessary adjustments to EMD Determinant response modes.	Establish QI process for mandatory clinical review of HOT transports.														
Review Process for these notifications. Review/Re-evaluate EMD determinants that are identified more than once. Review PDSA data for a 6-month trial. Make any necessary adjustments to EMD Determinant response modes.	Include checks and balances to make sure there is no detrimental impact to clinical care from tested changes. Identify metrics and a dashboard reporting process.														
Review PDSA data for a 6-month trial. Wake any necessary adjustments to EMD Determinant response modes.	Establish feedback loop for field staff for responses dispatched COLD they feel should have been dispatched HOT. Establish QI Review Process for these notifications.														
Make any necessary adjustments to EMD Determinant response modes.	Review/Re-evaluate EMD determinants that are identified more than once.														
	Review PDSA data for a 6-month trial.														
valuate data from 6 month trial and make recommendations to MAEMSA Board.	Make any necessary adjustments to EMD Determinant response modes.														
	Evaluate data from 6 month trial and make recommendations to MAEMSA Board.														

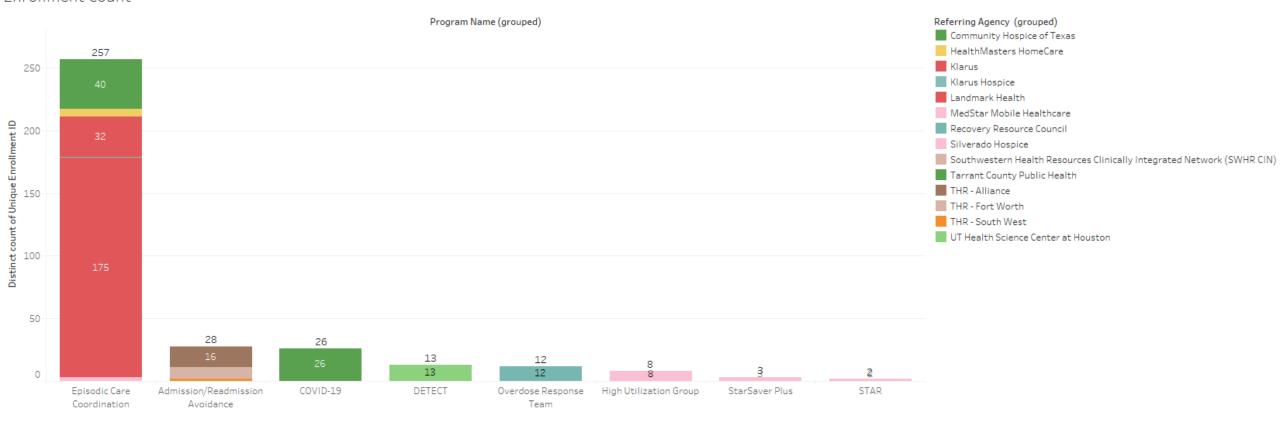
MIH Referrals – June 2022

Referral Count

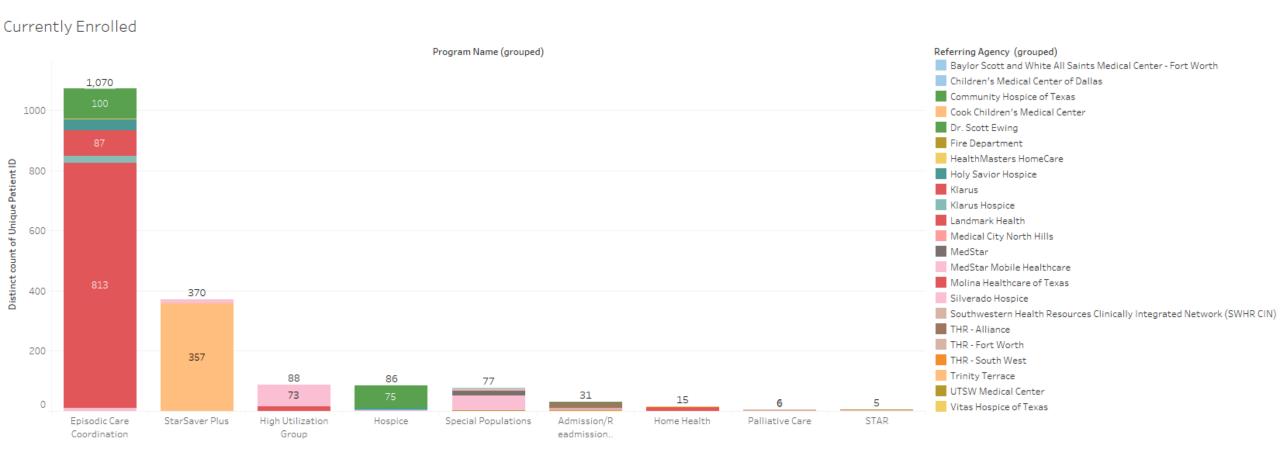


MIH Enrollments – June 2022

Enrollment Count



MIH Clients – Currently Enrolled



MIH Outcomes – THR Alliance

Hospital Utilization	THAL					
As of:	6/30/2022					
	Before Enrollment (1)	Enrollment Period (2)	After Graduation (3)	Change	30-Day Readmission (4)	
Sample Size (5)	316					
Emergency Department Utilization	168	56	132	-21.43%	14.87%	
Unplanned Admission	nned Admission 365		182	-50.14%	14.07/0	
Notes:						
1. Count of ED admissions/IP admiss.	ions during the 12 month	ns prior to enrollment				
2. Count of ED admissions/Count of G	Clients that readmitted d	uring enrollment period				
3. Count of ED admissions/IP admiss						
4. Anticipated readmission rate of 10						
5. Patient enrollment criteria requires	a prior 30-day readmiss	ion and/or the referral so	ource expects the patie	nt to have	e a 30-day readmission	

MIH Outcomes – THR Alliance

Patient Self-Assessment of Health Stat	us (1)		
As of:	6/30/2022		
	Admi	ssion / Readmission Avoid	lance
	Enrollment	Graduation	Change
Sample Size	280		
Mobility (2)	2.28	2.49	8.9%
Self-Care (2)	2.54	2.69	5.8%
Perform Usual Activities (2)	2.33	2.54	9.4%
Pain and Discomfort (2)	2.33	2.58	10.6%
Anxiety/Depression (2)	2.51	2.70	7.4%
Overall Health Status (3)	5.24	6.98	33.3%
Notes:			
1. Average scores of pre and post enroll	lment data from Euro	Qol EQ-5D-3L Assessment	Questionnaire
2. Score 1 - 3 with 3 most favorable			
3. Score 1 - 10 with 10 most favorable			

Metropolitan Area EMS Authority dba MedStar Mobile Healthcare Finance Report – June 30, 2022

The following summarizes significant items in the June 30, 2022, Financial Reports:

Statement of Revenues and Expenses:

Month to Date: Net Income for the month of June 2022 is a gain of \$10,015 as compared to a budgeted gain of \$132,840 for a negative variance of (\$122,825). EBITDA for the month of June 2022 is a gain of \$329,486 compared to a budgeted gain of \$466,368 for a negative variance of (\$136,881).

- Transport volume in June ended the month 103.6% to budget.
- Net Revenue in June is 105% to budget or \$238,411 above budget.
- Total Expenses ended the month 108% to budget or \$361K over budget. In June, MedStar incurred additional expenses in Salaries and Overtime of \$110K, Benefits and Taxes of \$20K, Fuel of \$124K, and Professional Fees of \$162K. The total of all other line items is below budget by \$52K.

Year to Date: EBITDA is \$1,272,497 as compared to a budget of \$2,826,864 for a negative variance of (\$1,554,367)

• The main drivers for this variance are YTD patient encounters are 102% to budget and YTD net revenue is 1.03% to budget. Year to date expenses is 1.07% to budget. The main driver for this overage is salaries and overtime, health insurance claims, fuel, medical supplies and professional fees. The total of all other expense lines is below budget by (\$324K) for the year.

Key Financial Indicators:

- Current Ratio MedStar has \$10.66 in current assets (Cash, receivables) for every dollar in current debt. (Goal: a score of \$1.00 would mean sufficient current assets to pay debts.)
- Cash Reserves The Restated Interlocal Cooperative Agreement mandates 3 months of operating capital. As of June 30, 2022, there is 4.5 months of operating capital.
- Accounts Receivable Turnover This statistic indicates MedStar's effectiveness in extending
 credit and collecting debts by indicating the average age of the receivables. MedStar's goal is a
 ratio greater than 3.0 times; current turnover is 7 times.
- Return on Net Assets This ratio determines whether the agency is financially better off than in previous years by measuring total economic return. An improving trend indicates increasing net assets and the ability to set aside financial resources to strengthen future flexibility. Through June, the return is -3.39%.

MAEMSA/EPAB cash reserve balance as of June 30, 2022, is \$475,470.69.

Metropolitan Area EMS Authority dba MedStar Mobile Healthcare Balance Sheet By Character Code

For the Period Ending June 30, 2022

Assets	Current Year	Last Year
Cash	\$21,233,813.38	\$19,869,377.75
Accounts Receivable	\$7,450,311.65	\$8,875,610.50
Inventory	\$383,481.43	\$358,989.75
Prepaid Expenses	\$854,363.52	\$627,789.19
Property Plant & Equ	\$63,515,829.42	\$61,583,541.70
Accumulated Deprecia	(\$27,984,505.38)	(\$24,698,291.66)
Total Assets	\$65,453,294.02	\$66,617,017.23
Liabilities		
Accounts Payable	(\$336,125.64)	(\$410,322.42)
Other Current Liabil	(\$1,978,401.12)	(\$1,997,967.79)
Accrued Interest	(\$7,781.31)	(\$7,781.31)
Payroll Withholding	(\$5,621.87)	(\$52,819.43)
Long Term Debt	(\$3,420,343.67)	(\$3,774,916.03)
Other Long Term Liab	(\$9,426,188.68)	(\$7,895,387.24)
Total Liabilities	(\$15,174,462.29)	(\$14,139,194.22)
Equities		
Equity	(\$52,884,378.49)	(\$55,208,105.09)
Control	\$2,605,546.76	\$2,730,272.05
Total Equities	(\$50,278,831.73)	(\$52,477,833.04)
Total Liabilities and Equities	(\$65,453,294.02)	(\$66,617,027.26)

Page Number 1 of 1
/Custom Reports BalanceSheet
Run on 7/20/2022 3:37:05 PM by Misti Skinner
FOR MANAGEMENT USE ONLY

Metropolitan Area EMS Authority dba MedStar Mobile Healthcare Statement of Revenue and Expenditures June 30, 2022

	Current Month	Current Month	Current Month	Year to Date	Year to Date	Year to Date
Revenue	Actual	Budget	Variance	Actual	Budget	Variance
Transport Fees	\$20,879,533.76	\$18,344,262.22	\$2,535,271.54	\$170,020,188.67	\$156,456,988.29	\$13,563,200.38
Contractual Allow	(\$8,763,456.61)	(\$8,002,440.38)	(\$761,016.23)	(\$60,597,878.98)	(\$68,200,221.38)	\$7,602,342.40
Provision for Uncoll	(\$7,597,369.91)	(\$5,969,520.38)	(\$1,627,849.53)	(\$71,581,930.42)	(\$50,874,838.33)	(\$20,707,092.09)
Education Income	\$295.00	\$1,690.00	(\$1,395.00)	\$79,735.30	\$77,540.00	\$2,195.30
Other Income	\$145,965.28	\$43,760.75	\$102,204.53	\$1,216,387.35	\$606,446.75	\$609,940.60
Standby/Subscription	\$64,197.50	\$67,997.87	(\$3,800.37)	\$790,892.07	\$592,907.71	\$197,984.36
Pop Health PMPM	\$0.00	\$0.00	\$0.00	\$0.00	\$0.00	\$0.00
interest on Investme	\$122.92	\$500.00	(\$377.08)	\$4,048.24	\$4,500.00	(\$451.76)
Gain(Loss) on Dispos	\$0.00	\$4,626.00	(\$4,626.00)	\$29,495.27	\$4,626.00	\$24,869.27
Total Revenue	\$4,729,287.94	\$4,490,876.08	\$238,411.86	\$39,960,937.50	\$38,667,949.04	\$1,292,988.46
Expenditures						
Salaries	\$2,686,370.54	\$2,576,053.66	\$110,316.88	\$25,120,614.42	\$23,213,978.94	\$1,906,635.48
Benefits and Taxes	\$518,588.05	\$498,537.00	\$20,051.05	\$4,385,288.54	\$4,197,150.00	\$188,138.54
Interest	\$33,498.55	\$33,500.00	(\$1.45)	\$310,895.82	\$301,500.00	\$9,395.82
Fuel	\$229,026.29	\$105,461.92	\$123,564.37	\$1,327,431.04	\$877,878.28	\$449,552.76
Medical Supp/Oxygen	\$196,295.66	\$198,682.65	(\$2,386.99)	\$1,819,240.72	\$1,697,665.60	\$121,575.12
Other Veh & Eq	\$72,234.14	\$39,924.00	\$32,310.14	\$421,899.27	\$349,388.00	\$72,511.27
Rent and Utilities	\$53,857.04	\$66,144.52	(\$12,287.48)	\$534,583.26	\$595,800.68	(\$61,217.42)
Facility & Eq Mtc	\$69,270.95	\$73,711.26	(\$4,440.31)	\$631,169.71	\$679,778.34	(\$48,608.63)
Postage & Shipping	\$577.21	\$3,521.55	(\$2,944.34)	\$21,947.90	\$31,693.95	(\$9,746.05)
Station	\$32,926.78	\$45,630.01	(\$12,703.23)	\$322,137.54	\$454,355.09	(\$132,217.55)
Comp Maintenance	\$63,475.16	\$62,274.99	\$1,200.17	\$631,608.58	\$560,474.91	\$71,133.67
Insurance	\$48,783.15	\$44,026.52	\$4,756.63	\$434,706.34	\$396,238.68	\$38,467.66
Advertising & PR	\$1,778.90	\$292.00	\$1,486.90	\$4,602.89	\$38,728.00	(\$34,125.11)
Printing	\$2,278.61	\$3,615.41	(\$1,336.80)	\$38,459.20	\$32,538.69	\$5,920.51
Travel & Entertain	\$7,627.01	\$5,958.00	\$1,669.01	\$40,568.32	\$81,562.00	(\$40,993.68)
Dues & Subs	\$124,538.68	\$146,421.00	(\$21,882.32)	\$980,252.09	\$1,226,440.00	(\$246,187.91)
Continuing Educ Ex	\$6,932.85		(\$22,010.15)	\$113,237.03	\$194,621.00	(\$81,383.97)
Professional Fees	\$282,685.51	\$123,365.71	\$159,319.80	\$1,763,728.02	\$1,195,096.39	\$568,631.63
Education Expenses	\$503.10	\$0.00	\$503.10	\$17,308.40	\$0.00	\$17,308.40

Page Number 1 of 2

/Custom Reports StatementofRevenueandExpensesByCategory Run on 7/20/2022 3:34:21 PM by Misti Skinner

Metropolitan Area EMS Authority dba MedStar Mobile Healthcare Statement of Revenue and Expenditures June 30, 2022

Revenue Miscellaneous	Current Month Actual \$2,051.36	Current Month Budget \$1,944.00	Current Month Variance \$107.36	Year to Date Actual \$79,657.11	Year to Date Budget \$17,696.00	Year to Date Variance \$61,961.11
Depreciation	\$285,973.24	\$300,028.00	(\$14,054.76)	\$2,753,038.11	\$2,700,252.00	\$52,786.11
Total Expenditures	\$4,719,272.78	\$4,358,035.20	\$361,237.58	\$41,752,374.31	\$38,842,836.55	\$2,909,537.76
Net Rev in Excess of Expend	\$10,015.16	\$132,840.88	(\$122,825.72)	(\$1,791,436.81)	(\$174,887.51)	(\$1,616,549.30)
EBITDA	\$329,486.95	\$466,368.88	(\$136,881.93)	\$1,272,497.12	\$2,826,864.49	(\$1,554,367.37)

Metropolitan Area EMS Authority dba MedStar Mobile Healthcare Key Financial Indicators June 30, 2022

Reveals management's effectiveness in generating profits from the assets available.

	Goal	FY 2017	FY 2018	FY 2019	FY 2020	FY 2021	FY 2022
Current Ratio	>1	8.97	9.49	11.59	10.48	8.43	10.66
Indicates the total short term resources avail should be greater than 1, so that assets are a							
Cash as % of Annual Expenditures	> 25%	55.06%	47.07%	42.95%	51.76%	44.45%	37.18%
Indicates compliance with Ordinance which	specifies 3 mont	hs cash on har	nd.				
Accounts Receivable Turnover	>3	4.96	4.28	3.65	5.44	6.34	7.03
A measure of how these resources are being aged prior to collection. Our goal is a turnov	_	_	accounts rece	eivable are b	peing		
Return on Net Assets	-1.00%	10.35%	10.11%	4.04%	0.00%	-4.03%	-3.39%

Emergency Physicians Advisory Board Cash expenditures Detail

	<u>Date</u>	<u>Amount</u>	<u>Balance</u>
Balance 1/1/17			\$ 609,665.59
J29 Associates, LLC	2/27/2017	\$ 1,045.90	\$ 608,619.69
Bracket & Ellis	10/30/2017	\$ 12,118.00	\$ 596,501.69
Brackett & Ellis	11/19/2018	\$ 28,506.50	\$ 567,995.19
FWFD Grant	4/3/2019	\$ 56,810.00	\$ 511,185.19
Brackett & Ellis	4/3/2019	\$ 20,290.50	\$ 490,894.69
Brackett & Ellis	11/27/2019	\$ 9,420.00	\$ 481,474.69
Bracket & Ellis	2/6/2020	\$ 1,382.50	\$ 480,092.19
Bracket & Ellis	2/29/2020	\$ 4,621.50	\$ 475,470.69
Balance 06/30/2022			\$ 475,470.69

Human Resources - June 2022

Turnover:

- June turnover 1.60%
 - o FT 1.32%
 - o PT 4.17%
- Year to date turnover –21.36%
 - o FT -19.65%
 - o PT 37.50%

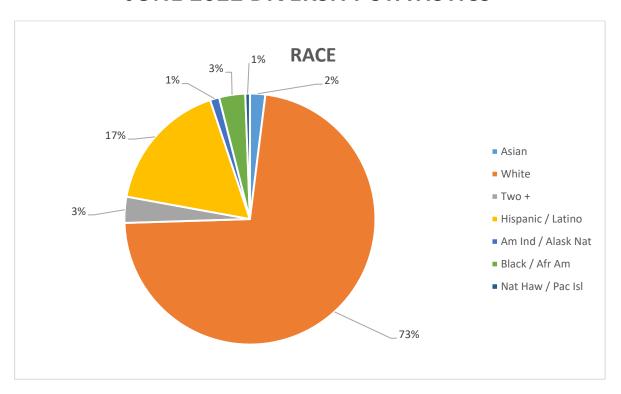
Leaves:

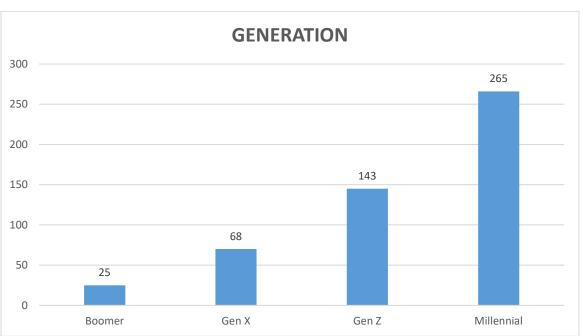
- 34 employees on FMLA / 7.51% of workforce
 - o 23 cases on intermittent
 - o 11 cases on a block
- Top FMLA request reasons/conditions
 - o Neurological (5)
 - o FMLA Child (6)
 - o FMLA Spouse (5)
- COVID Administrative Leave
 - o 362:18 hours in June
 - o 27065:28 hours to date

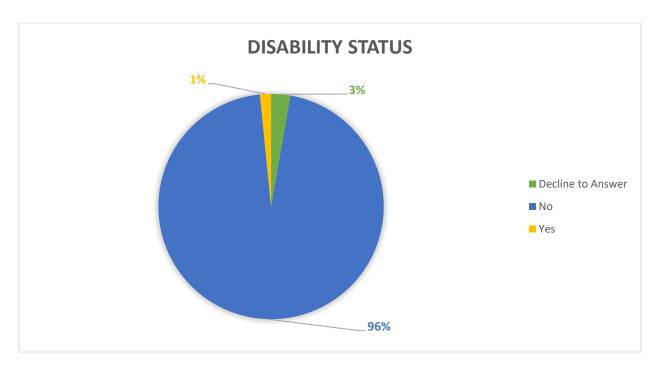
Staffing

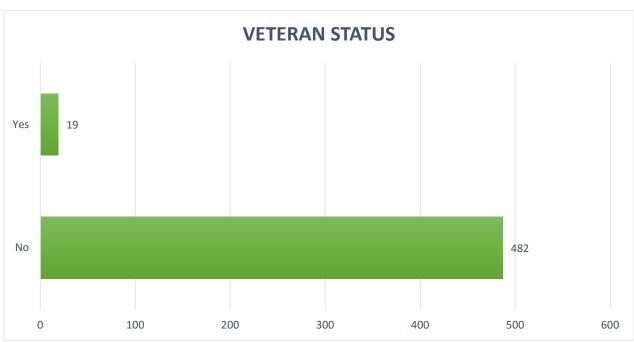
- 0 hires in June
- 104 hires FYTD

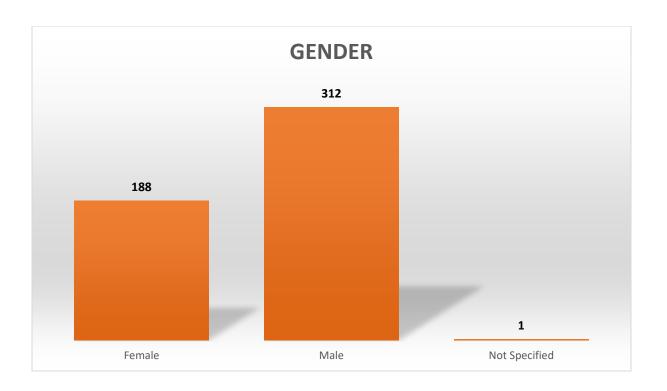
JUNE 2022 DIVERSITY STATISTICS

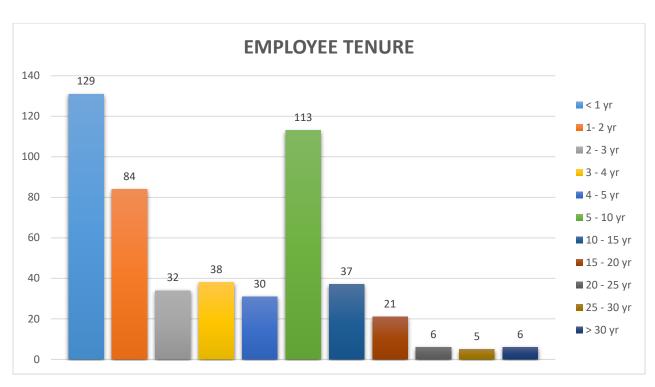












FMLA Leave of Absence (FMLA Detailed Report) Fiscal Year 2/1/2022 thru 6/31/2022 Percentages by Department/Conditions

Conditions	
Cardiology	1
FMLA - Child	6
FMLA - Parent	4
FMLA - Sibling (in loco parentis)	1
FMLA - Spouse	5
Internal Medicine	2
Mental Health	4
Neurological	5
Obstetrics	2
Orthopedic	1
Pulmonary	3
Grand Total	34

Percenta	age by Depa	artment			
Department	# of Ees	# on FMLA	% by FTE	% by FMLA	% by Dept HC
·			•	<u> </u>	•
Advanced	129	10	2.21%	29.41%	7.75%
Basic	164	9	1.99%	26.47%	5.49%
Business Office	12	1	0.22%	2.94%	8.33%
Communications	40	4	0.88%	11.76%	10.00%
Controller - Payroll, Purchasing, A/P	6	2	0.44%	5.88%	33.33%
Executive	7	1	0.22%	2.94%	14.29%
Field Managers/Supervisors - Operations	24	1	0.22%	2.94%	4.17%
Mobile Integrated Health	6	1	0.22%	2.94%	16.67%
Support Services - Facilities, Fleet, S.E., Logistics	30	5	1.10%	14.71%	16.67%
Grand Total	418	34			
Total # of Full Time Employees - June 2022	453				
% of Workforce using FMLA	7.51%				
TYPE OF LEAVES UNDER FMLA	# of Ees	% on Leave			
Intermittent Leave	23	67.65%			
Block of Leave	11	32.35%			
Total	34	100.00%			

MedStar Mobile Healthcare

Leave of Abscence Report - Fiscal Year 2021-2022

	Light Duty WC for Fiscal Year 2021 - 2022												
	Oct Nov Dec Jan Feb Mar Apr May Jun Jul Aug Sep												
Hours/Mo	259:47	120:46	392:55	250:27	184:26	189:10	248:10	159:56	0:00	0:00	0:00	0:00	
FY 21-22	259:47	380:33	773:28	1023:55	1208:21	1397:31	1645:41	1805:37	1805:37	1805:37	1805:37	1805:37	3254:00
FY 20-21	337:52	794:12	1368:03	1498:06	1650:25	1883:54	1898:19	1898:19	1983:33	2406:36	3143:20	3615:34	

GOAL: Reduce number of lost hours due to job-related injuries by 10%

	Light Duty HR for Fiscal Year 2021 - 2022												
	Oct Nov Dec Jan Feb Mar Apr May Jun Jul Aug Sep												
Hours/Mo	46:12	106:52	57:09	59:55	79:34	0:00	0:00	98:40	0:00	0:00	0:00	0:00	
FY 21-22	192:17	228:32	228:32	228:32	431:44	1102:08	1649:08	1876:05	1889:04	2029:09	2189:44	2272:36	2162:30
FY 20-21	674:38	940:59	1106:34	1106:34	1106:34	1154:34	1571:41	1761:31	1971:08	2103:08	2180:38	2402:47	

GOAL: Reduce number of lost hours due to job-related injuries by 10%

				Worker's	Comp LOA	for Fiscal	Year 2021	- 2022					
	Oct Nov Dec Jan Feb Mar Apr May Jun Jul Aug Sep												
Hours/Mo	0:00	24:00	0:00	0:00	0:00	0:00	108:00	240:00	294:05	0:00	0:00	0:00	
FY 21-22	0:00	24:00	24:00	24:00	24:00	24:00	132:00	372:00	666:05	666:05	666:05	666:05	0:00
FY 20-21	0:00	0:00	0:00	0:00	0:00	0:00	0:00	0:00	0:00	0:00	0:00	0:00	

GOAL: Reduce number of lost hours due to job-related injuries by 10%

				FML	A LOA for	Fiscal Year	2021 - 202	2					
	Oct Nov Dec Jan Feb Mar Apr May Jun Jul Aug Sep												
Hours/Mo	677:50	863:04	806:26	544:58	424:08	1379:46	1334:56	806:13	328:00	0:00	0:00	0:00	716:32
FY 21-22	677:50	1540:54	2347:20	2892:18	3316:26	4696:12	6031:08	6837:21	7165:21	7165:21	7165:21	7165:21	
FY 20-21	1700:39	3182:09	5037:34	7148:44	8734:36	10113:23	11390:09	12350:11	13660:26	14959:46	16303:24	17497:06	10173:10:35

	All Other Leave for Fiscal Year 2021 - 2022*													
	Oct Nov Dec Jan Feb Mar Apr May Jun Jul Aug Sep												AVG	
Hours/Mo	5684:35	6014:21	8335:05	6195:25	5278:05	5755:06	5470:52	7888:19	9124:48	0:00	0:00	0:00	5974:39	
FY 21-22	5684:35	11698:56	20034:01	26229:26	31507:31	37262:37	42733:29	50621:48	59746:36	59746:36	59746:36	59746:36		
FY 20-21	6258:06	11345:22	17676:28	21636:11	25998:39	32058:12	37543:40	44215:57	51059:14	57964:04	63772:29	69441:53	36580:51:15	

^{*}includes all other leaves (LOA, MLOA, Vacation, Sick, Jury, etc.)

				Militar	y Leave for	r Fiscal Yea	ar 2021 - 20	22					
	Oct Nov Dec Jan Feb Mar Apr May Jun Jul Aug Sep												
Hours/Mo	166:00	206:00	46:00	12:00	189:00	226:00	208:00	204:00	432:00	0:00	0:00	0:00	168:54
FY 21-22	166:00	372:00	418:00	430:00	619:00	845:00	1053:00	1257:00	1689:00	1689:00	1689:00	1689:00	
FY 20-21	144:00	216:00	276:00	373:00	645:55	888:55	1158:55	1239:55	1291:55	1291:55	1382:55	1442:55	18086:55:00

	Total Leave Hours												
	Oct Nov Dec Jan Feb Mar Apr May Jun Jul Aug Sep												
Hours/Mo	6788:12	7228:11	9580:26	7002:50	6075:39	7550:02	7369:58	9298:28	10178:53	0:00	0:00	0:00	7107:15
FY 21-22	6788:12	14016:23	23596:49	30599:39	36675:18	44225:20	51595:18	60893:46	71072:39	71072:39	71072:39	71072:39	
FY 20-21	2182:31	4192:21	6681:37	9019:50	11030:56	12886:12	14447:23	15488:25	16935:54	18658:17	20829:39	22555:35	71602:36:00

	Summary of Fiscal Year 2020-2021						
	WC Light	HR Light	Worker's		All Other		
	Duty	Duty	Comp	FMLA	Leave	Military	Total
YTD	1805:37	2272:36	666:05	7165:21	59746:36	1689:00	71072:39
Goal-							
Compare	3254:00	2162:30	0:00	17497:06	69441:53	1096:00	93451:29

MedStar Mobile Health Care Separation Statistics June 2022

	Current Month		
	Vol Invol		Total
Full Time Separations	4	2	6
Part Time Separations	2	0	2
Total Separations	6	2	8

	Full Time	Part Time	Total
Total Turnover %	1.32%	4.17%	1.60%

Year to Date				
Vol	Invol	Total		
57	32	89		
17	1	18		
74	33	107		

Full Time	Part Time	Total
19.65%	37.50%	21.36%

YTD Comp	Headcount	
Jun'21	%	Jun-22
54	15.25%	453
20	52.63%	48
74	18.88%	501
Difference	2.477%	

Separations by Department

Full Time		Current Month		
	Vol	Invol	Total	
Advanced	3	0	3	
Basics	1	1	2	
Business Office				
Communications				
Controller - Payroll, Purchasing, A/P				
Executives				
Field Manager/Supervisors - Operations				
Field Operations Other				
Health Information Systems				
Human Resources				
Information Technology				
Legal/Compliance				
Mobile Integrated Health				
Office of the Medical Director	0	1	1	
Public Information				
Support Services - Facilities, Fleet, S.E., Logistics				
Total	4	2	6	

Part Time		Current Month		
	Vol	Invol	Total	
Advanced				
Basics	2	0	2	
Business Office				
Communications				
Controller - Payroll, Purchasing, A/P				
Executives				
Field Manager/Supervisors - Operations				
Field Operations Other				
Health Information Systems				
Human Resources				
Information Technology				
Legal/Compliance				
Mobile Integrated Health				
Office of the Medical Director				
Public Information				
Support Services - Facilities, Fleet, S.E., Logistics				
Total	2	0	2	

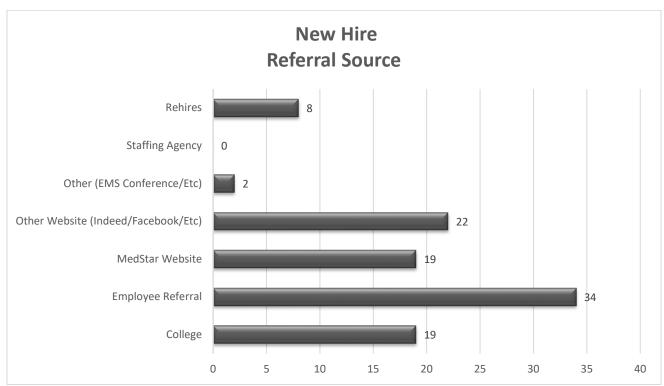
•	Headcount		
Vol	Invol	Total	Jun-22
17	0	17	129
25	9	34	164
3	9	12	12
5	11	15	40
1	0	1	6
			7
0	0	1	24
			7
			3
1	1	2	5
			4
			2
0	1	1	6
0	1	1	13
			1
5	0	5	30
57	32	89	453

,	Year to Date			
Vol	Invol	Total	Jun-22	
7	0	7	17	
8	1	8	22	
1	0	1	5	
1	0	1	4	
17	1	17	48	

Recruiting & Staffing Report

Fiscal Year 2021-2022

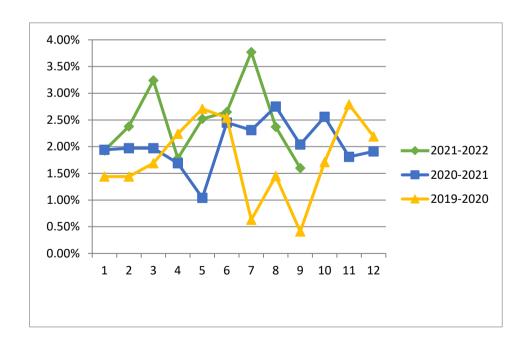




MedStar Mobile Healthcare Turnover Fiscal Year 2021 - 2022

October
November
December
January
February
March
April
May
June
July
August
September
Actual Turnover

Full &	Part Time Tu	rnover	Full Time Only
2021-2022	2020-2021	2019-2020	2020-2021
1.93%	1.94%	1.44%	1.05%
2.38%	1.97%	1.44%	2.40%
3.24%	1.97%	1.69%	3.13%
1.78%	1.69%	2.24%	1.74%
2.52%	1.04%	2.71%	2.55%
2.65%	2.45%	2.54%	2.44%
3.77%	2.31%	0.63%	3.52%
2.37%	2.75%	1.45%	1.75%
1.60%	2.04%	0.41%	1.32%
	2.56%	1.71%	
	1.81%	2.79%	
	1.91%	2.19%	
21.36%	16.17%	19.91%	19.65%



Metropolitan Area EMS Authority dba MedStar Mobile Healthcare

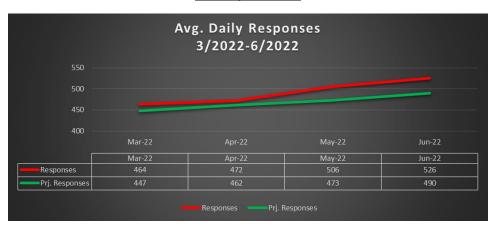
Operations Report- June 2022

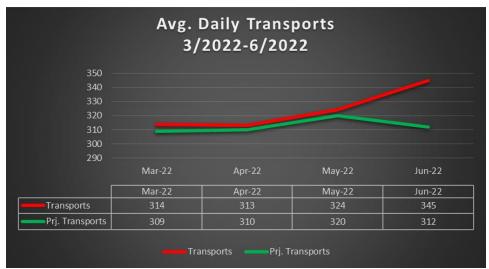
The following summarizes significant operational items through June 30th, 2022:

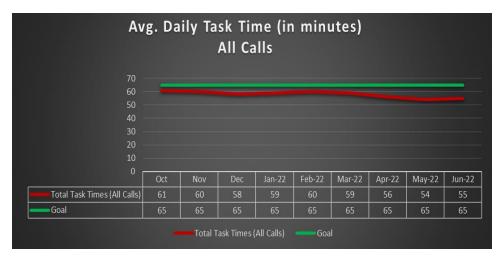
Field Operations:

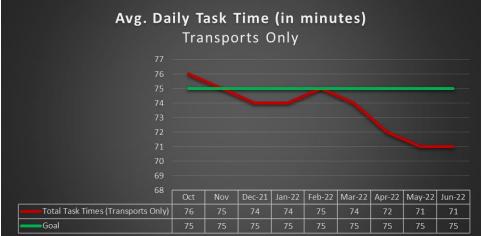
- June transport volume exceeded budget expectations by approximately 7%.
- June call volume (responses) exceeded projections by approximately 11%.

Field Ops Metrics









Fleet/Logistics:

- Two new Dodge ambulances arrived with another on the way, should arrive the week of the 25th
- HVAC work approved by the board last month is progress

Special Operations:

- Completed 55 special events for the month of June 2022
- Gearing up for fall event season, football standbys will begin in August 2022

Mobile Integrated Health:

- Increase in MHP referrals from existing program partners
 - o 52.7% increase in referrals from Q1/Q2 of 2021 to Q1/Q2 of 2022
 - o 1,740 clients are currently enrolled
- EMT-B for DETECT program has proven to be very effective, evaluating other ways to utilize EMT-B's on MIH programs
- See Chief Transformation Officer report for ongoing program updates

Information Technology:

- Replacing network equipment that has reached the end of its vendor-supported life cycle.
- Software to assist in change management process, document repository and version control is in production use.
- Configuring mobile gateways to allow connections from FRO 12-lead monitors.

Business Intelligence:

- Working with Fort Worth team to ensure correct analysis of our response times
- Finishing the conversion of outstanding projects to a daily report format
- Continued work on report cards
- Transitioning Dr. Vithalani out of OMD report management to BI taking helm
- Ad hoc reporting as requested

Communications:

- RQI-T Q2 assignments and simulations have been successfully completed. All controllers have been recertified.
- Medical Transport Priority System (MTPS) for non-emergency transportation implementation in progress. All controllers have completed training and will spend a couple of weeks practicing in the training system before launching the protocols in the live system.
- LOGIS v4 upgrade process scheduled to begin August 12, 2022
- Converted to Automated Call Distribution on June 29th for better management of inbound calls.
- Fourteen (13) controllers in various stages of training; 10 in Dispatch 2 training, 3 in Dispatch 1 training
- Focusing on meeting Organization Standards: 90% of 9-1-1 calls answered within 15 seconds or less; 95% of 9-1-1 calls answered within 20 seconds or less

Month	Total #	# 911	Average	% 911 Answered		
Month	All Calls	Calls	Duration	≤ 15 Secs	≤ 20 Secs	
April 2022	21,919	10,163	277.9	90.94%	93.69%	
May 2022	24,199	11,542	206.2	85.86%	93.69%	
June 2022	23,925	11,519	278.7	88.79%	92.02%	



Aid Type

MedStar Mutual Aid Response Task Time Report

Criteria: Period: 06/01/2022 thru 06/30/2022

Total Calls	Aid Received	% Aid Received
15,641	34	0.22%

Total

Given		32									
	Aid TO	Total									
	Arlington	5									
			Aid TO U	nit Inc Date	Incident Number	Priority	Area	Problem	Task Time (Assign to Clear)	Cancel Reason	Resulted In TX
			Arlington M22	06/22/2022 19:26:22	2 2263457	3	Arlington	01A01 - Abdominal Pain / Problems - P3	00:17:31	No Pt Found/Pt Left Scene	0
			Arlington M82	06/04/2022 21:55:57	2235908	1	Arlington	21D03 - T - Hemorrhage (Bleeding) / Lacerations - TRAUMA - P1	00:55:16		1
			Arlington M41	06/05/2022 21:39:08	2237160	3	Arlington	26A10 - Sick Person (Specific Diagnosis) - P3B	01:17:39		1
			Arlington M81	06/10/2022 10:04:25	2243738	3	Arlington		00:01:25	Documentation Only	0
			Arlington M68	06/17/2022 22:56:31	2256192	2	Arlington	29B05 - U - Solitary vehicle - Unknown number of patients - P2B	00:15:22	FD/PD Cancelled MedStar	0
	Benbrook	19								ı	
			Aid TO U	nit Inc Date	Incident Number	Priority	Area	Problem	Task Time (Assign to Clear)	Cancel Reason	Resulted In TX
			Benbrook M80	06/27/2022 20:39:24	2271158	2	Benbrook	17B01 - G - Falls - On the ground or floor - P2	00:32:59	AMA - Assessed and/or Treated & Released	0
			Benbrook M24	06/28/2022 06:48:33	2271711	3	Benbrook	17A02 - G - Falls - On the ground or floor - P3		Calling Party Cancelled	0
			Benbrook M30	06/29/2022 09:27:45	2273199	2	Benbrook	33C01 - T - Transfer / Interfacility / Palliative Care - Transfer/Interfacility P2			1
			Benbrook M44	06/26/2022 18:37:05	2269722	2	Benbrook	17B01 - Falls - P2	01:29:09		1
			Benbrook M80	06/27/2022 20:39:24	2271155	2	Benbrook	17B01 - G - Falls - On the ground or floor - P2	00:02:17		0
			Benbrook M34	06/01/2022 14:41:22	2231125	2	Benbrook	17B04 - Falls - P2	00:24:43	No Pt Found/Pt Left Scene	0
			Benbrook M85	06/03/2022 22:38:50	2234646	1	Benbrook	06D02 - Breathing Problems - P1	01:03:31		1
			Benbrook M53	06/04/2022 20:24:24	2235782	2	Benbrook	13C03 - Diabetic Problems - P2	01:05:42		1
			Benbrook M78	06/06/2022 15:45:02	2 2238246	2	Benbrook	06C01 - Breathing Problems - P2	01:24:13		1
			Benbrook M24	06/08/2022 22:51:04	2241858	2	Benbrook	17B01 - Falls - P2	01:33:49		1
			Benbrook M76	06/10/2022 09:42:07	2243731	2	Benbrook	33A01 - T - Transfer / Interfacility / Palliative Care - Transfer/Interfacility P2	01:08:29		1
			Benbrook M73	06/10/2022 20:12:15	2244795	2	Benbrook	17B01 - G - Falls - On the ground or floor - P2	01:00:09	Refusal - Refused all Evaluation/Care	0

Printed on



Benbrook

Criteria: Period: 06/01/2022 thru 06/30/2022

06/13/2022 00:20:15 | 2247951

Total Calls	Aid Received	% Aid Received
15,641	34	0.22%

		Bendrook	MISO	06/13/2022 00:20:15	2247951	2	Вепргоок	Palliative Care - Transfer/Interfacility P2			'
		Benbrook	M65	06/14/2022 17:33:15	2250599	2	Benbrook	17B01 - Falls - P2	00:40:32	AMA - Assessed and/or Treated & Released	0
		Benbrook	M41	06/16/2022 17:27:21	2253924	2	Benbrook	17B01 - G - Falls - On the ground or floor - P2	00:49:11		1
		Benbrook	M47	06/17/2022 11:51:42	2255022	1	Benbrook	12D04 - Convulsions / Seizures - P1	01:04:14		1
		Benbrook	M43	06/17/2022 13:03:49	2255200	3	Benbrook	33C06 - T - Transfer / Interfacility / Palliative Care - Transfer/Interfacility P3	00:55:58		1
		Benbrook	M79	06/20/2022 08:58:45	2259500	2	Benbrook	17B04 - Falls - P2	00:53:21	AMA - Assessed and/or Treated & Released	0
		Benbrook	M52	06/21/2022 07:38:36	2260994	3	Benbrook	17A01 - G - Falls - On the ground or floor - P3	01:27:16		1
Crowley		3									
		Aid TO	Unit	Inc Date	Incident Number	Priority	Area	Problem	Task Time (Assign to Clear)	Cancel Reason	Resulted I
		Crowley	M73	06/27/2022 18:46:59	2271028	3	Crowley		01:06:10		1
		Crowley	M38	06/08/2022 11:00:09	2241089	3	Crowley	05A01 - Back Pain (Non-Traumatic or Non-Recent Trauma) - P3	01:27:04		1
		Crowley	M20	06/08/2022 22:22:19	2241822	2	Crowley	22B02 - Inaccessible Incident / Other Entrapments (Non-Traffic) - P2	01:05:21		1
Tarrant County		5						<u> </u>		'	
		Aid TO	Unit	Inc Date	Incident Number	Priority	Area	Problem	Task Time (Assign to Clear)	Cancel Reason	Resulted I
		Tarrant County	M64	06/23/2022 19:41:55	2265238	1	Tarrant County	12D04 - Convulsions / Seizures - P1	01:44:12		1
		Tarrant County	M56	06/26/2022 17:22:09	2269595	1	Tarrant County	21D03 - M - Hemorrhage (Bleeding) / Lacerations - MEDICAL - P1	00:04:28	FD/PD Cancelled MedStar	0
		Tarrant County	M42	06/26/2022 16:22:05	2269544	2	Tarrant County	20001 - H - Heat / Cold Exposure - Heat exposure - P3B	00:45:28	AMA - Assessed and/or Treated & Released	0
		Tarrant County	M81	06/11/2022 15:18:30	2245864	2	Tarrant County	12B01 - Convulsions / Seizures - P2	00:31:47	FD/PD Cancelled MedStar	0
		Tarrant County	M32	06/21/2022 02:42:36	2260764	2	Tarrant County	20B02 - H - Heat / Cold Exposure - Heat exposure - P2	01:02:04		1
	3	4									
Aid FROM	Total										

Benbrook

33C02 - T - Transfer / Interfacility /

01:05:21

Arlington EMS

Received



Criteria: Period: 06/01/2022 thru 06/30/2022

Total Calls	Aid Received	% Aid Received
15,641	34	0.22%

	Aid FROM	Unit	Inc Date	Incident Number	Priority	Area	Problem	Task Time (Assign to Clear)	Cancel Reason	Resulted In
	Arlington EMS	AMR Arlington 1	06/26/2022 15:49:40	2269504	2	Fort Worth	26C02 - Sick Person (Specific Diagnosis) - P2	00:58:20		1
	Arlington EMS	AMR Arlington 1	06/24/2022 13:49:28	2266258	2	Fort Worth	10C03 - Chest Pain / Chest Discomfort (Non-Traumatic) - P2	01:10:34		1
	Arlington EMS	AMR Arlington 1	06/10/2022 10:50:45	2243861	3	Fort Worth	31A01 - Unconscious / Fainting (Near) - P3	01:06:51		1
	Arlington EMS	AMR Arlington 1	06/10/2022 11:20:42	2243870	2	Fort Worth	06C01 - A - Breathing Problems - Asthma - P2	00:58:35		1
	Arlington EMS	AMR Arlington 1	06/11/2022 14:52:51	2245817	1	Fort Worth	10D02 - Chest Pain / Chest Discomfort (Non-Traumatic) - P1	00:56:59		1
	Arlington EMS	AMR Arlington 1	06/13/2022 18:07:41	2249140	2	Fort Worth	23C05 - I - Overdose / Poisoning (Ingestion) - Intentional - P2B	01:06:28		1
	Arlington EMS	AMR Arlington 1	06/16/2022 18:36:21	2254047	2	Fort Worth	20001 - H - Heat exposure - Heat exposure - P3B	00:39:56		0
	Arlington EMS	AMR Arlington 1	06/17/2022 20:59:04	2256003	2	Fort Worth	06C01 - E - Breathing Problems - COPD (Emphysema/Chronic bronchitis) - P2	01:19:40		1
	Arlington EMS	AMR Arlington 1	06/20/2022 10:36:29	2259718	2	Fort Worth	17A03 - G - Falls - On the ground or floor - P3	01:17:51		1
Benbrook	2									
	Aid FROM	Unit	Inc Date	Incident Number	Priority	Area	Problem	Task Time (Assign to Clear)	Cancel Reason	Resulted In
	Benbrook	Benbro ok Medic 1	06/04/2022 23:20:40	2236055	1	Fort Worth	10D02 - Chest Pain / Chest Discomfort (Non-Traumatic) - P1			1
	Benbrook	Benbro ok Medic 1	06/18/2022 10:26:23	2256799	2	Fort Worth	29B01 - V - Solitary vehicle - Multiple patients - P2B	00:48:18		1
Crowley	4									
	Aid FROM	Unit	Inc Date	Incident Number	Priority	Area	Problem	Task Time (Assign to Clear)	Cancel Reason	Resulted In
	Crowley	Crowley 254	06/24/2022 16:32:14	2266490	2	Burleson	19C04 - Heart Problems / A.I.C.D P2	01:01:50		1



Crowley

Criteria: Period: 06/01/2022 thru 06/30/2022

Crowley 06/28/2022 21:58:11 2272645

Total Calls	Aid Received	% Aid Received
15,641	34	0.22%

			54					Palliative Care - Transfer/Interfacility P2			
		Crowley	Crowley 254	06/06/2022 16:14:42	2238316	2	Burleson	29B05 - U - Traffic Collision / Transportation Incident - Unknown number of patients - P2B	00:07:48		0
		Crowley	Crowley 54	06/15/2022 17:03:06	2252137	2	Burleson	33C01 - T - Transfer / Interfacility / Palliative Care - Transfer/Interfacility P2	01:21:38		1
Eagle Mountain	12	2									
		Aid FROM	Unit	Inc Date	Incident Number	Priority	Area	Problem	Task Time (Assign to Clear)	Cancel Reason	Resulted In TX
		Eagle Mountain	Eagle Mountai n	06/21/2022 16:55:27	2261685	2	Saginaw	29B02 - V - Vehicle vs. vehicle - Multiple patients - P2	01:07:56		1
		Eagle Mountain	Eagle Mountai n	06/23/2022 08:36:09	2264339	3	Fort Worth	17A02 - G - Falls - On the ground or floor - P3	01:21:01		1
		Eagle Mountain	Eagle Mountai n	06/26/2022 15:45:44	2269510	2	Fort Worth	29B01 - V - Traffic Collision / Transportation Incident - P2B	01:47:19		1
		Eagle Mountain	Eagle Mountai n	06/01/2022 16:56:40	2231406	2	Fort Worth	19C02 - Heart Problems / A.I.C.D P2	00:50:51	AMA - Assessed and/or Treated & Released	0
		Eagle Mountain	Eagle Mountai	06/04/2022 17:30:19	2235581	2	Saginaw	12C04 - Convulsions / Seizures - P2	01:08:55		1
		Eagle Mountain	Eagle Mountai	06/08/2022 18:04:25	2241586	3	Fort Worth	32B03 - Unknown Problem (Person Down) - P3	00:07:13	FD/PD Cancelled MedStar	0
		Eagle Mountain	Eagle Mountai n	06/09/2022 17:07:40	2242905	2	Fort Worth	29B01 - V - Vehicle vs. vehicle - Multiple patients - P2B	01:28:42		1
		Eagle Mountain	Eagle Mountai n	06/10/2022 11:35:40	2243898	2	Saginaw	31C02 - Unconscious / Fainting (Near) - P2	00:14:46	AMA - Assessed and/or Treated & Released	0
		Eagle Mountain	Eagle Mountai n	06/11/2022 10:48:58	2245510	2	Saginaw	01C03 - Abdominal Pain / Problems P2	01:33:19		1
		Eagle Mountain	Eagle Mountai n	06/15/2022 13:15:33	2251752	2	Fort Worth	06C01 - Breathing Problems - P2	00:45:09		1
		Eagle Mountain	Eagle Mountai n	06/15/2022 16:57:12	2252125	1	Fort Worth	06D04 - Breathing Problems - P1	01:08:59		1

Burleson

33A01 - T - Transfer / Interfacility /

01:22:37

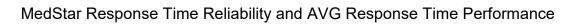
Printed on



Criteria: Period: 06/01/2022 thru 06/30/2022

Total Calls	Aid Received	% Aid Received
15,641	34	0.22%

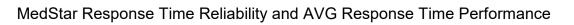
	Eagle Mountain	Eagle Mountain	06/18/2022 10:10:22 i	2256785	2	Fort Worth	19C04 - Heart Problems / A.I.C.D P2	01:07:28		1
Johnson County	1						·			
	Aid FROM	Unit	Inc Date	Incident Number	Priority	Area	Problem	Task Time (Assign to Clear)	Cancel Reason	Resulted Ir
	Johnson County	AMR JO	06/07/2022 16:28:34	2240006	1	Burleson	06D02 - E - Breathing Problems - COPD (Emphysema/Chronic bronchitis) - P1	01:10:24		1
Justin EMS	1									
	Aid FROM	Unit	Inc Date	Incident Number	Priority	Area	Problem	Task Time (Assign to Clear)	Cancel Reason	Resulted In
	Justin EMS	Justin EMS	06/16/2022 09:42:39	2253232	3	Fort Worth	17A02 - G - Falls - On the ground or floor - P3	01:24:00		1
Life Care EMS	1			-						
	Aid FROM	Unit	Inc Date	Incident Number	Priority	Area	Problem	Task Time (Assign to Clear)	Cancel Reason	Resulted In
	Life Care EMS	Life Care EMS (Willow Park)	06/11/2022 10:23:10	2245435	2	Fort Worth	06C01 - O - Breathing Problems - Other lung problems - P2	01:04:53		1
Roanoke	1									
	Aid FROM	Unit	Inc Date	Incident Number	Priority	Area	Problem	Task Time (Assign to Clear)	Cancel Reason	Resulted In
	Roanoke	Roanok e	06/04/2022 20:29:24	2235798	2	Fort Worth	17B04 - G - Falls - On the ground or floor - P2	01:15:52		1
Watauga	3									
	Aid FROM	Unit	Inc Date	Incident Number	Priority	Area	Problem	Task Time (Assign to Clear)	Cancel Reason	Resulted In
	Watauga	Wataug a	06/23/2022 08:50:17	2264365	2	Fort Worth	23C07 - A - Overdose / Poisoning (Ingestion) - Accidental - P2	00:04:45	FD/PD Cancelled MedStar	0
	Watauga	Wataug	06/07/2022 13:00:03	2239566	2	Fort Worth	12C04 - Convulsions / Seizures - P2	01:07:00		1
	Watauga	Wataug	06/20/2022 10:37:14	2259667	3	Fort Worth	01A01 - Abdominal Pain / Problems P3	- 00:55:01		1





Period: Jun 2022

						100 Response Compliance Period					
Member City	Pri	Calls	On Scene	Avg RT	Late Responses	On Time %	Extended Count	Responses %	Compliance Calculated Responses	Late Responses	On Time %
Blue Mound	1	5	5	00:11:30	2	60.0%	1	20.0%	54	12	77.8%
	2	16	15	00:10:40	3	81.3%	1	6.3%	105	15	85.7%
	3	10	10	00:10:02	0	100.0%	0	0.0%	48	5	89.6%
Total Blue Mour	d	31	30			'					
Burleson	1	108	107	00:07:54	17	84.3%	4	3.7%	108	17	84.3%
	2	221	210	00:08:35	24	89.1%	8	3.6%	221	24	89.1%
	3	167	130	00:09:55	25	85.0%	7	4.2%	167	25	85.0%
	4	76	75	00:33:16	4	94.7%	2	2.6%	76	4	94.7%
Total Burleso	n	572	522					•			
Edgecliff Village	1	9	9	00:07:26	1	88.9%	0	0.0%	70	9	87.1%
	2	7	7	00:08:27	0	100.0%	0	0.0%	52	7	86.5%
	3	7	6	00:10:08	1	85.7%	0	0.0%	60	4	93.3%
Total Edgecliff Villaç	je	23	22								
Forest Hill	1	51	48	00:09:00	11	78.4%	1	2.0%	107	23	78.5%
	2	75	68	00:09:05	8	89.3%	0	0.0%	75	8	89.3%
	3	65	56	00:11:52	7	89.2%	2	3.1%	65	7	89.2%
	4	1	1	00:28:27	1	0.0%	1	100.0%	2	1	50.0%
Total Forest H	ill	192	173					•			
Fort Worth	1	3283	3126	00:08:35	616	81.2%	102	3.1%	3283	616	81.2%
	2	5403	5114	00:09:31	799	85.2%	139	2.6%	5403	799	85.2%
	3	3565	3214	00:10:39	393	89.0%	98	2.7%	3565	393	89.0%
	4	1296	1284	00:28:47	72	94.4%	29	2.2%	1296	72	94.4%
Total Fort Wor	th	13547	12738					•			
Haltom City	1	115	113	00:09:40	33	71.3%	5	4.3%	115	33	71.3%
	2	178	174	00:10:39	37	79.2%	8	4.5%	178	37	79.2%
	3	119	102	00:11:43	20	83.2%	2	1.7%	217	26	88.0%
Total Haltom Ci	ty	412	389								
Haslet	1	13	13	00:10:39	5	61.5%	1	7.7%	101	31	69.3%
	2	21	18	00:08:18	4	81.0%	0	0.0%	66	14	78.8%





Period: Jun 2022

					Current Mon			100 Response Compliance Period			
Member City	Pri	Calls	On Scene	Ava PT On Time %		Extended Count	Responses %	Compliance Calculated Responses	Late Responses	On Time %	
	3	10	9	00:14:01	4	60.0%	1	10.0%	71	8	88.7%
Total Haslet		44	40								
_ake Worth	1	28	26	00:07:55	7	75.0%	1	3.6%	59	18	69.5%
	2	62	60	00:08:10	8	87.1%	0	0.0%	120	12	90.0%
Lake Worth	3	28	27	00:11:50	4	85.7%	2	7.1%	103	13	87.4%
	4	5	5	00:39:28	1	80.0%	1	20.0%	18	1	94.4%
Total Lake Worth		123	118			•		-			
	1	6	6	00:13:14	4	33.3%	1	16.7%	36	16	55.6%
Lakeside	2	3	3	00:17:49	2	33.3%	1	33.3%	61	26	57.4%
	3	2	1	00:20:45	2	0.0%	0	0.0%	25	11	56.0%
Total Lakeside		11	10								
River Oaks	1	11	10	00:09:00	3	72.7%	0	0.0%	91	23	74.7%
	2	32	31	00:10:25	9	71.9%	2	6.3%	57	14	75.4%
	3	23	20	00:09:18	3	87.0%	0	0.0%	114	15	86.8%
Total River Oaks		66	61			·					
	1	42	40	00:08:46	10	76.2%	1	2.4%	42	10	76.2%
Na mina	2	57	54	00:08:49	9	84.2%	1	1.8%	57	9	84.2%
Saginaw	3	61	58	00:10:11	11	82.0%	2	3.3%	61	11	82.0%
	4	53	53	00:28:10	3	94.3%	1	1.9%	53	3	94.3%
Total Saginaw		213	205								
	1	27	27	00:07:18	5	81.5%	0	0.0%	113	23	79.6%
	2	43	39	00:09:13	10	76.7%	0	0.0%	81	18	77.8%
Sansom Park	3	21	21	00:11:21	3	85.7%	0	0.0%	112	9	92.0%
	4	2	2	00:50:52	1	50.0%	0	0.0%	35	5	85.7%
Total Sansom Park		93	89			'		_			
Westover Hills	2	1	1	00:05:49	0	100.0%	0	0.0%	11	2	81.8%
	3	1	1	00:18:00	1	0.0%	0	0.0%	3	1	66.7%
Total Westover Hills		2	2								
	1	9	9	00:09:19	1	88.9%	1	11.1%	104	17	83.7%
	'	9	9	00.09.19	'	00.970	'	11.1/0	104	17	03.7 70



MedStar Response Time Reliability and AVG Response Time Performance

Period: Jun 2022

		Current Month							100 Response Compliance Period		
Member City	Pri	Calls	On Scene	Avg RT	Late Responses	On Time %	Extended Responses Count %		Compliance Calculated Responses	Late Responses	On Time %
Westworth Village	2	26	26	00:09:08	4	84.6%	0	0.0%	107	22	79.4%
	3	19	19	00:12:18	3	84.2%	0	0.0%	46	8	82.6%
Total Westworth Village	54	54									
White Settlement	1	65	61	00:09:02	18	72.3%	4	6.2%	129	28	78.3%
	2	120	114	00:08:46	18	85.0%	1	0.8%	120	18	85.0%
	3	65	61	00:10:36	8	87.7%	0	0.0%	65	8	87.7%
	4	8	8	00:25:30	0	100.0%	0	0.0%	44	2	95.5%
Total White Settlement		258	244								
System Wide	1	3772	3600	00:08:37	733	80.6%	122	3.2%	4418	878	80.1%
	2	6265	5934	00:09:28	935	85.1%	161	2.6%	6714	1025	84.7%
	3	4163	3735	00:10:41	485	88.3%	114	2.7%	4722	544	88.5%
	4	1441	1428	00:29:09	82	94.3%	34	2.4%	1544	88	94.3%
Total System Wide		15641	14697								



Compliance Officer's Report June 24, 2022- July 20, 2022

Compliance Officer Duties

- Submitted EMS provider roster changes to the DSHS as required by TX Admin Code 157.11.
- Assisted MAEMSA jurisdiction Police departments with criminal investigations, records, and crew member interviews as needed.
- Assisted Tarrant County Medical Examiner's office with multiple death investigations
- Four Narcotic Anomalies occurred during this reporting period:
 - o Paramedic inadvertently took a narcotic pouch home at the end of shift.
 - o Rocuronium vial was inadvertently broken
 - O Versed vial cap dislodged in the narc pouch during a shift

In all occurrences no foul play is suspected and the anomaly process was followed.

Paralegal Duties

- 21 DFPS reports were made for suspected abuse, neglect, or exploitation.
- 3 Pre-Trial meeting were held with the Tarrant Co. District Attorney's Office.
- 2 court appearances were made.
- Conducted multiple employee investigations regarding various employment and compliance matters.
- 6 Subpoenas(s) for witness appearance processed and served.
- Drafted, reviewed, negotiated, and executed agreements with third parties as needed.

Chad Carr

Compliance Officer

General Counsel Paralegal ACO, CAPO, CRC, EMT-P