Medstar Mobile Healthcare

Fort Worth, TX Client 6511





1515 Center Street
Lansing, MI 48096
(517) 318-3800
support@EMSSurveyTeam.com
www.EMSSurveyTeam.com

Patient Experience Report

July 1, 2022 to July 31, 2022

Your Score

91.87

Your Patients in this Report

135

Total Patients in this Report

4,614

Total EMS Organizations

215





Executive Summary

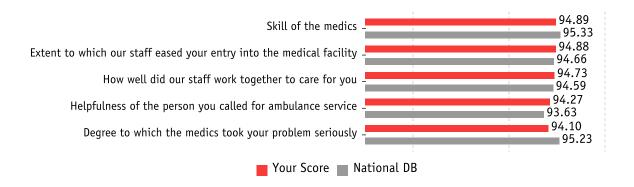
Your overall score for the time period selected is **91.87**. This is a difference of **-0.12** from your previous period's score of **91.99**.

Your overall Top Box score, which represents the percentage of the highest possible rating Very Good, is **77.05%**.

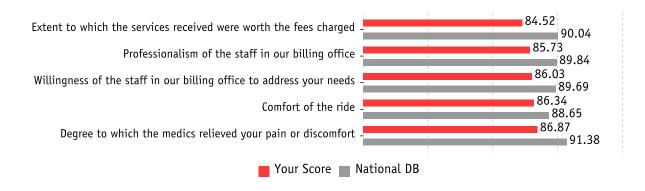
In addition, your rolling 12- month score of **92.92** is a difference of **-0.21** from the national database score of **93.13**.

When compared to all organizations in the national database, your score of **92.92** is ranked **44th** and **9th** for comparably sized organizations.

5 Highest Scores



5 Lowest Scores

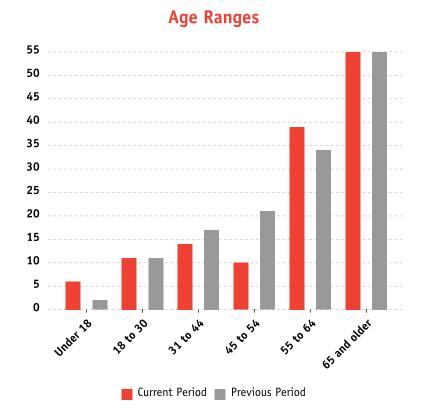


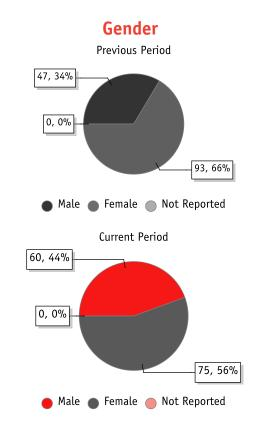




Demographics — This report provides basic information about the patient's age and gender.

| | | Previous | Previous Period Not | | | Current | Not | |
|--------------|-------|----------|---------------------|----------|-------|---------|--------|----------|
| | Total | Male | Female | Reported | Total | Male | Female | Reported |
| Under 18 | 2 | 1 | 1 | 0 | 6 | 3 | 3 | 0 |
| 18 to 30 | 11 | 3 | 8 | 0 | 11 | 3 | 8 | 0 |
| 31 to 44 | 17 | 7 | 10 | 0 | 14 | 4 | 10 | 0 |
| 45 to 54 | 21 | 7 | 14 | 0 | 10 | 3 | 7 | 0 |
| 55 to 64 | 34 | 13 | 21 | 0 | 39 | 20 | 19 | 0 |
| 65 and older | 55 | 16 | 39 | 0 | 55 | 27 | 28 | 0 |
| Total | 140 | 47 | 93 | 0 | 135 | 60 | 75 | 0 |



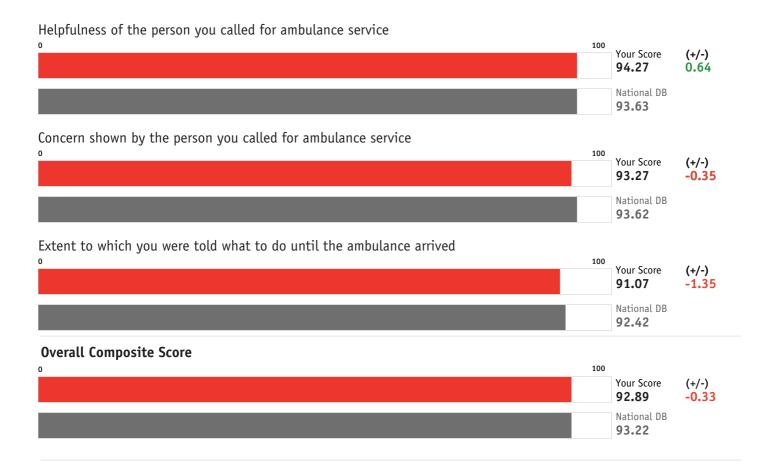






Dispatch Composite

This report shows mean scores for each Dispatch survey item and the overall composite score. The first column shows your organization score with the national database score below it. The second column is the difference between your score and the database mean.

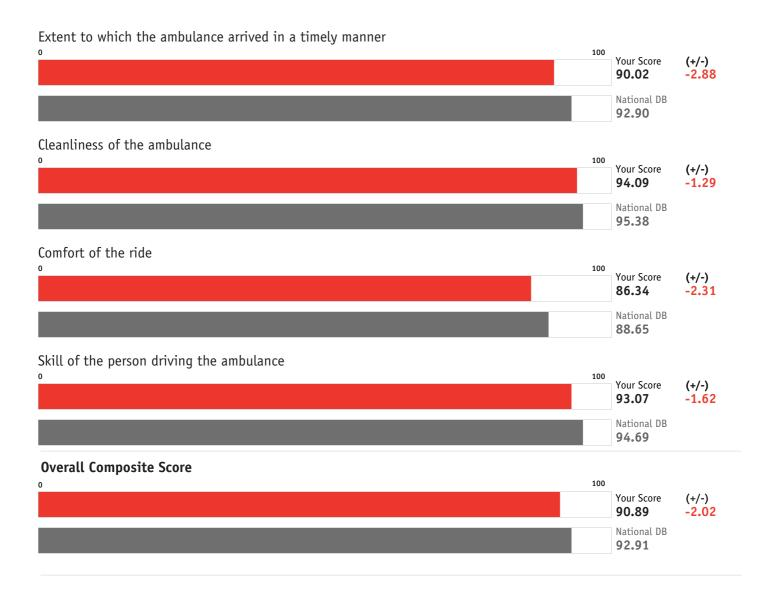






Ambulance Composite

This report shows mean scores for each Ambulance survey item and the overall composite score. The first column shows your organization score with the national database score below it. The second column is the difference between your score and the database mean.

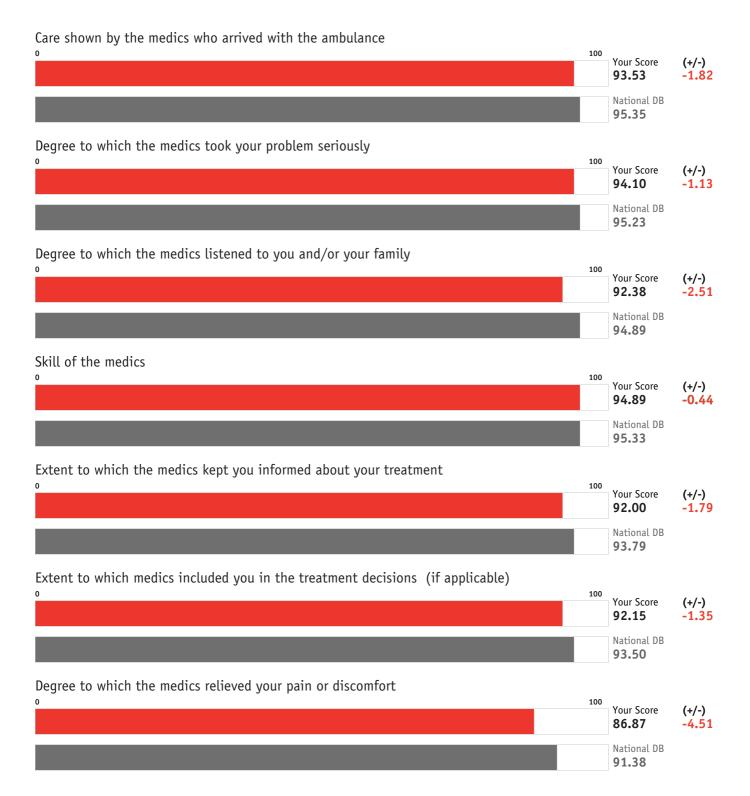






Medic Composite

This report shows mean scores for each Medic survey item and the overall composite score. The first column shows your organization score with the national database score below it. The second column is the difference between your score and the database mean.

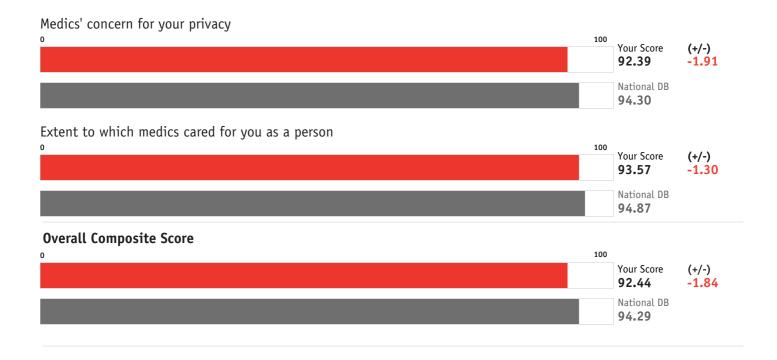






Medic Composite

This report shows mean scores for each Medic survey item and the overall composite score. The first column shows your organization score with the national database score below it. The second column is the difference between your score and the database mean.

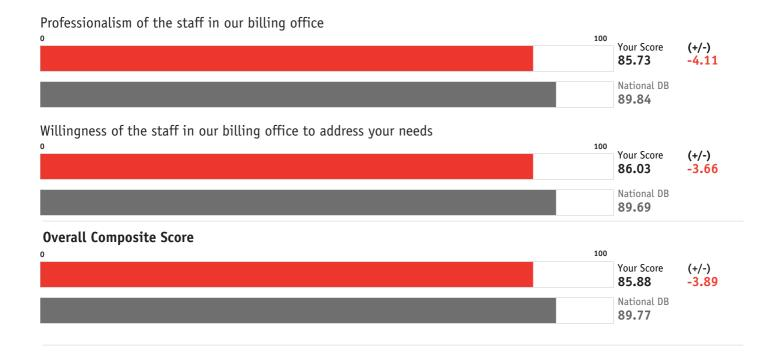






Billing Office Staff Composite

This report shows mean scores for each Billing Office Staff survey item and the overall composite score. The first column shows your organization score with the national database score below it. The second column is the difference between your score and the database mean.







Overall Experience Composite

This report shows mean scores for each Overall Experience survey item and the overall composite score. The first column shows your organization score with the national database score below it. The second column is the difference between your score and the database mean.





July 1, 2022 to July 31, 2022



Question Analysis

This report shows your current score for the time period selected compared to the corresponding previous time period and the change between the two periods. The national DB score is included for reference

| Dispatch Composite | Current | Previous | (+/-) | National DB |
|--|---------|----------|-------|-------------|
| Helpfulness of the person you called for ambulance service | 94.27 | 92.00 | 2.27 | 93.63 |
| Concern shown by the person you called for ambulance service | 93.27 | 92.06 | 1.21 | 93.62 |
| Extent to which you were told what to do until the ambulance arrived | 91.07 | 91.06 | 0.01 | 92.42 |
| | | | | |
| Ambulance Composite | Current | Previous | (+/-) | National DB |
| Extent to which the ambulance arrived in a timely manner | 90.02 | 92.84 | -2.82 | 92.90 |
| Cleanliness of the ambulance | 94.09 | 95.84 | -1.75 | 95.38 |
| Comfort of the ride | 86.34 | 87.81 | -1.47 | 88.65 |
| Skill of the person driving the ambulance | 93.07 | 93.66 | -0.59 | 94.69 |
| | | | | |
| Medic Composite | Current | Previous | (+/-) | National DB |
| Care shown by the medics who arrived with the ambulance | 93.53 | 93.33 | 0.20 | 95.35 |
| Degree to which the medics took your problem seriously | 94.10 | 92.48 | 1.62 | 95.23 |
| Degree to which the medics listened to you and/or your family | 92.38 | 92.91 | -0.53 | 94.89 |
| Skill of the medics | 94.89 | 94.68 | 0.21 | 95.33 |
| Extent to which the medics kept you informed about your treatment | 92.00 | 91.57 | 0.43 | 93.79 |
| Extent to which medics included you in the treatment decisions (if applicable) | 92.15 | 92.65 | -0.50 | 93.50 |
| Degree to which the medics relieved your pain or discomfort | 86.87 | 88.88 | -2.01 | 91.38 |
| Medics' concern for your privacy | 92.39 | 92.62 | -0.23 | 94.30 |
| Extent to which medics cared for you as a person | 93.57 | 92.78 | 0.79 | 94.87 |
| | | | | |
| Billing Office Staff Composite | Current | Previous | (+/-) | National DB |
| Professionalism of the staff in our billing office | 85.73 | 88.87 | -3.14 | 89.84 |
| Willingness of the staff in our billing office to address your needs | 86.03 | 88.65 | -2.62 | 89.69 |
| | | | | |



Medstar Mobile Healthcare July 1, 2022 to July 31, 2022



Question Analysis (Continued)

| Overall Experience Composite | Current | Previous | (+/-) 1 | National DB |
|---|---------|----------|---------|-------------|
| How well did our staff work together to care for you | 94.73 | 93.22 | 1.51 | 94.59 |
| Extent to which our staff eased your entry into the medical facility | 94.88 | 93.39 | 1.49 | 94.66 |
| Appropriateness of Emergency Medical Transportation treatment | 93.81 | 93.26 | 0.55 | 94.52 |
| Extent to which the services received were worth the fees charged | 84.52 | 85.36 | -0.84 | 90.04 |
| Overall rating of the care provided by our Emergency Medical Transportation | 93.90 | 92.56 | 1.34 | 94.42 |
| Likelihood of recommending this ambulance service to others | 92.52 | 92.42 | 0.10 | 93.94 |





Monthly Breakdown

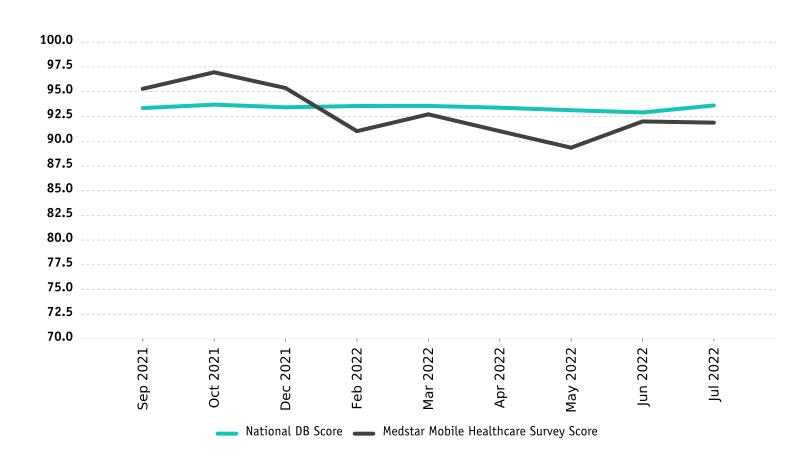
This report provides individual item scores by month, your overall organization monthly score, and the number of survey respondents.

| | Aug 2021 | Sep 2021 | 0ct 2021 | Dec 2021 | Feb 2022 | Mar 2022 | Apr 2022 | May 2022 | Jun 2022 | Jul 2022 |
|---|-------------|-------------|-------------|-------------|-------------|-------------|-------------|-------------|-------------|-------------|
| Helpfulness of the person you called for ambulance service | 94.09 | 94.14 | 95.10 | 98.08 | 95.16 | 95.45 | 92.06 | 91.25 | 92.00 | 94.27 |
| Concern shown by the person you called for ambulance service | 93.40 | 94.02 | 95.59 | 98.04 | 92.70 | 93.57 | 92.10 | 91.64 | 92.06 | 93.27 |
| Extent to which you were told what to do until the ambulance arrived | 95.10 | 95.23 | 94.61 | 97.00 | 90.69 | 90.78 | 89.34 | 90.03 | 91.06 | 91.07 |
| Extent to which the ambulance arrived in a timely manner | 91.17 | 93.91 | 94.28 | 89.81 | 92.34 | 93.36 | 90.47 | 90.06 | 92.84 | 90.02 |
| Cleanliness of the ambulance | 96.43 | 96.72 | 98.27 | 98.71 | 94.75 | 95.16 | 95.63 | 91.63 | 95.84 | 94.09 |
| Comfort of the ride | 91.83 | 90.94 | 95.52 | 88.85 | 85.40 | 88.67 | 86.60 | 85.69 | 87.81 | 86.34 |
| Skill of the person driving the ambulance | 94.86 | 95.26 | 97.50 | 96.96 | 93.40 | 94.49 | 93.45 | 90.43 | 93.66 | 93.07 |
| Care shown by the medics who arrived with the ambulance | 94.88 | 96.18 | 96.80 | 96.41 | 93.46 | 94.43 | 93.46 | 91.65 | 93.33 | 93.53 |
| Degree to which the medics took your problem seriously | 94.64 | 95.94 | 97.38 | 94.82 | 92.83 | 94.39 | 93.03 | 91.17 | 92.48 | 94.10 |
| Degree to which the medics listened to you and/or your family | 93.60 | 95.95 | 96.98 | 94.53 | 92.63 | 93.73 | 92.34 | 91.05 | 92.91 | 92.38 |
| Skill of the medics | 94.85 | 96.35 | 98.00 | 96.98 | 94.18 | 94.58 | 93.90 | 91.01 | 94.68 | 94.89 |
| Extent to which the medics kept you informed about your treatment | 93.86 | 95.27 | 96.85 | 94.18 | 90.61 | 91.65 | 91.33 | 89.93 | 91.57 | 92.00 |
| Extent to which medics included you in the treatment decisions (if | 90.82 | 94.72 | 97.42 | 93.06 | 90.61 | 92.71 | 91.69 | 89.23 | 92.65 | 92.15 |
| Degree to which the medics relieved your pain or discomfort | 88.01 | 91.01 | 93.57 | 89.78 | 87.52 | 89.43 | 85.71 | 84.33 | 88.88 | 86.87 |
| Medics' concern for your privacy | 95.72 | 96.83 | 97.07 | 98.04 | 91.38 | 93.76 | 92.34 | 89.53 | 92.62 | 92.39 |
| Extent to which medics cared for you as a person | 96.34 | 96.05 | 97.93 | 97.78 | 91.93 | 93.33 | 93.24 | 91.15 | 92.78 | 93.57 |
| Professionalism of the staff in our billing office | 100.00 | | 100.00 | 100.00 | 85.93 | 88.08 | 85.80 | 86.99 | 88.87 | 85.73 |
| Willingness of the staff in our billing office to address your needs | 100.00 | | 100.00 | 100.00 | 84.20 | 88.33 | 85.18 | 86.86 | 88.65 | 86.03 |
| How well did our staff work together to care for you | 97.06 | 96.65 | 97.54 | 97.16 | 92.49 | 93.97 | 92.36 | 90.41 | 93.22 | 94.73 |
| Extent to which our staff eased your entry into the medical facility | 95.23 | 94.93 | 97.38 | 96.50 | 91.57 | 94.38 | 92.12 | 89.28 | 93.39 | 94.88 |
| Appropriateness of Emergency Medical Transportation treatment | 94.52 | 95.85 | 97.46 | 97.13 | 90.92 | 95.04 | 91.81 | 89.13 | 93.26 | 93.81 |
| Extent to which the services received were worth the fees charged | 78.95 | 75.00 | 91.67 | 91.35 | 82.55 | 86.79 | 81.10 | 80.36 | 85.36 | 84.52 |
| Overall rating of the care provided by our Emergency Medical Transportation | 94.35 | 96.68 | 98.39 | 96.00 | 91.70 | 92.38 | 92.05 | 89.71 | 92.56 | 93.90 |
| Likelihood of recommending this ambulance service to others | 94.02 | 96.69 | 98.09 | 95.90 | 90.71 | 91.91 | 91.58 | 88.48 | 92.42 | 92.52 |
| Overall Score | 94.07 | 95.29 | 96.96 | 95.37 | 91.01 | 92.71 | 91.01 | 89.34 | 91.99 | 91.87 |
| Respondents | 126 | 125 | 125 | 125 | 145 | 161 | 144 | 155 | 140 | 135 |





Monthly Overall Survey Score







Greatest Increase and Decrease in Scores by Question

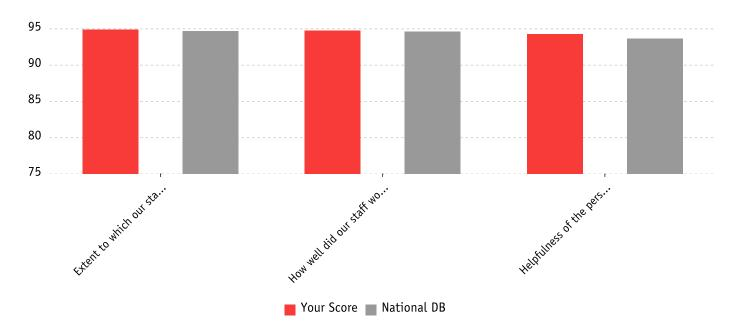
| | _ | | | |
|--|------------------|-------------------|----------------|----------------------|
| Increases | Current 94.27 | Previous 92.00 | (+/-) 2.27 | National DB 93.63 |
| Helpfulness of the person you called for ambulance service | | | | |
| Degree to which the medics took your problem seriously | 94.10 | 92.48 | 1.62 | 95.23 |
| How well did our staff work together to care for you | 94.73 | 93.22 | 1.51 | 94.59 |
| Extent to which our staff eased your entry into the medical facility | 94.88 | 93.39 | 1.49 | 94.66 |
| Overall rating of the care provided by our Emergency Medical Transportation service | 93.90 | 92.56 | 1.34 | 94.42 |
| Concern shown by the person you called for ambulance service | 93.27 | 92.06 | 1.21 | 93.62 |
| Extent to which medics cared for you as a person | 93.57 | 92.78 | 0.79 | 94.87 |
| Appropriateness of Emergency Medical Transportation treatment | 93.81 | 93.26 | 0.54 | 94.52 |
| Extent to which the medics kept you informed about your treatment | 92.00 | 91.57 | 0.43 | 93.79 |
| Skill of the medics | 94.89 | 94.68 | 0.21 | 95.33 |
| | _ | | | |
| Decreases | Current 85.73 | Previous 88.87 | (+/-) -3.14 | National DB 89.84 |
| Professionalism of the staff in our billing office | | | | |
| Extent to which the ambulance arrived in a timely manner | 90.02 | 92.84 | -2.82 | 92.90 |
| Willingness of the staff in our billing office to address your needs | 86.03 | 88.65 | -2.61 | 89.69 |
| Degree to which the medics relieved your pain or discomfort | 86.87 | 88.88 | -2.01 | 91.38 |
| Cleanliness of the ambulance | 94.09 | 95.84 | -1.75 | 95.38 |
| Comfort of the ride | 86.34 | 87.81 | -1.47 | 88.65 |
| Extent to which the services received were worth the fees charged | 84.52 | 85.36 | -0.84 | 90.04 |
| Skill of the person driving the ambulance | 93.07 | 93.66 | -0.59 | 94.69 |
| Degree to which the medics listened to you and/or your family | 92.38 | 92.91 | -0.52 | 94.89 |
| Extent to which medics included you in the treatment decisions (if applicable) | 92.15 | 92.65 | -0.50 | 93.50 |





Greatest Scores Above Benchmarks by Question

| Highest Above Benchmark | Current | (+/-) | National DB |
|--|---------|-------|-------------|
| Extent to which our staff eased your entry into the medical facility | 94.88 | 0.22 | 94.66 |
| How well did our staff work together to care for you | 94.73 | 0.13 | 94.59 |
| Helpfulness of the person you called for ambulance service | 94.27 | 0.64 | 93.63 |







Key Drivers — This section shows the relative importance of each question to the respondents' overall satisfaction. The greater the coefficient number, the more important the issue is to your patients' overall satisfaction. The questions are arranged based on their weighted importance value.

| Question | Your Score | Correlation Coeffecient |
|--|------------|----------------------------|
| How well did our staff work together to care for you | 94.73 | .893955515 |
| Degree to which the medics listened to you and/or your family | 92.38 | .88723335 |
| Skill of the medics | 94.89 | .876074699 |
| Medics' concern for your privacy | 92.39 | .87254213 |
| Extent to which medics included you in the treatment decisions (if applicable) | 92.15 | .868385812 |
| Degree to which the medics took your problem seriously | 94.10 | .861470594 |
| Extent to which the medics kept you informed about your treatment | 92.00 | .854587926 |
| Appropriateness of Emergency Medical Transportation treatment | 93.81 | .844295326 |
| Extent to which medics cared for you as a person | 93.57 | .841155136 |
| Care shown by the medics who arrived with the ambulance | 93.53 | .83557273 |
| Concern shown by the person you called for ambulance service | 93.27 | .810972051 |
| Degree to which the medics relieved your pain or discomfort | 86.87 | .804203506 |
| Extent to which the services received were worth the fees charged | 84.52 | .798310222 |
| Extent to which our staff eased your entry into the medical facility | 94.88 | .796941824 |
| Professionalism of the staff in our billing office | 85.73 | .713744957 |
| Willingness of the staff in our billing office to address your needs | 86.03 | .709256652 |
| Helpfulness of the person you called for ambulance service | 94.27 | .691493365 |
| Extent to which the ambulance arrived in a timely manner | 90.02 | .591071385 |
| Skill of the person driving the ambulance | 93.07 | .567461275 |
| Comfort of the ride | 86.34 | .543065637 |
| Extent to which you were told what to do until the ambulance arrived | 91.07 | .531917286 |
| Cleanliness of the ambulance | 94.09 | .495475376 |





Company Comparisons — The following chart gives a comparison of the mean score for each question as scored by comparable companies. Your company is highlighted. There is also a green-shaded highlight of the highest score for each question. This will show how you compare to similar companies.

| | Your | Comparison Companies | | | | | |
|--|---------|----------------------|-------|-------|-------|-------|-------|
| | Company | Α | В | С | D | Ε | F |
| Helpfulness of the person you called for ambulance service | 94.27 | 95.32 | 93.01 | 93.66 | 83.33 | 94.42 | 94.89 |
| Concern shown by the person you called for ambulance service | 93.27 | 94.22 | 92.59 | 92.08 | 83.33 | 95.72 | 94.89 |
| Extent to which you were told what to do until the ambulance | 91.07 | 93.45 | 91.43 | 90.59 | 87.50 | 94.35 | 93.90 |
| Extent to which the ambulance arrived in a timely manner | 90.02 | 95.26 | 89.17 | 89.35 | 70.20 | 91.34 | 93.64 |
| Cleanliness of the ambulance | 94.09 | 95.71 | 94.19 | 95.04 | 95.00 | 95.05 | 96.08 |
| Comfort of the ride | 86.34 | 89.95 | 85.12 | 89.93 | 69.00 | 89.81 | 92.47 |
| Skill of the person driving the ambulance | 93.07 | 95.44 | 92.03 | 94.16 | 93.75 | 94.74 | 95.28 |
| Care shown by the medics who arrived with the ambulance | 93.53 | 95.68 | 94.13 | 93.45 | 79.33 | 95.86 | 95.91 |
| Degree to which the medics took your problem seriously | 94.10 | 95.49 | 93.72 | 93.55 | 71.00 | 95.42 | 95.19 |
| Degree to which the medics listened to you and/or your family | 92.38 | 95.63 | 93.45 | 93.60 | 71.00 | 94.70 | 95.28 |
| Skill of the medics | 94.89 | 95.57 | 93.65 | 95.09 | 75.25 | 94.64 | 96.15 |
| Extent to which the medics kept you informed about your | 92.00 | 93.15 | 92.25 | 93.53 | 67.00 | 93.72 | 95.59 |
| Extent to which medics included you in the treatment decisions (if | 92.15 | 93.04 | 91.94 | 92.09 | 50.50 | 92.89 | 93.18 |
| Degree to which the medics relieved your pain or discomfort | 86.87 | 90.87 | 89.63 | 89.64 | 67.00 | 90.52 | 92.57 |
| Medics' concern for your privacy | 92.39 | 94.92 | 92.72 | 93.12 | 87.50 | 94.25 | 95.59 |
| Extent to which medics cared for you as a person | 93.57 | 95.45 | 93.18 | 93.56 | 75.25 | 95.01 | 95.28 |
| Professionalism of the staff in our billing office | 85.73 | 87.17 | 88.36 | 87.98 | 75.00 | 93.06 | 90.22 |
| Willingness of the staff in our billing office to address your needs | 86.03 | 87.69 | 88.44 | 86.76 | 50.50 | 93.45 | 92.39 |
| How well did our staff work together to care for you | 94.73 | 93.97 | 92.58 | 95.05 | 90.00 | 95.08 | 93.88 |
| Extent to which our staff eased your entry into the medical facility | 94.88 | 94.40 | 92.96 | 92.77 | 87.50 | 95.95 | 94.61 |
| Appropriateness of Emergency Medical Transportation treatment | 93.81 | 95.02 | 93.37 | 93.34 | 69.00 | 96.10 | 94.00 |
| Extent to which the services received were worth the fees charged | 84.52 | 87.76 | 88.72 | 91.98 | 58.67 | 92.68 | 91.07 |
| Overall rating of the care provided by our Emergency Medical | 93.90 | 94.02 | 92.63 | 93.66 | 69.00 | 94.94 | 94.34 |
| Likelihood of recommending this ambulance service to others | 92.52 | 92.81 | 92.41 | 94.03 | 75.17 | 95.20 | 93.75 |
| | | | | | | | |
| Overall score | 91.87 | 93.72 | 91.90 | 92.66 | 77.05 | 94.16 | 94.35 |





Benchmark Comparison

| benefiniark comparison | | | | | | |
|--|-----------------|----------|---------------|-------|-------|-------|
| | Your Company | Total DB | Similar Sized | Texas | CAAS | ACE |
| Helpfulness of the person you called for ambulance service | 94.27 | 93.63 | 93.73 | 94.81 | 93.57 | 94.95 |
| Concern shown by the person you called for ambulance service | 93.27 | 93.62 | 93.75 | 94.85 | 93.61 | 94.63 |
| Extent to which you were told what to do until the ambulance | 91.07 | 92.42 | 92.42 | 93.89 | 92.43 | 93.79 |
| Extent to which the ambulance arrived in a timely manner | 90.02 | 92.90 | 92.63 | 94.20 | 92.72 | 94.55 |
| Cleanliness of the ambulance | 94.09 | 95.38 | 95.15 | 96.13 | 95.18 | 96.49 |
| Comfort of the ride | 86.34 | 88.65 | 88.68 | 90.85 | 88.62 | 90.97 |
| Skill of the person driving the ambulance | 93.07 | 94.69 | 94.48 | 95.64 | 94.61 | 96.08 |
| Care shown by the medics who arrived with the ambulance | 93.53 | 95.35 | 95.03 | 96.37 | 95.19 | 96.49 |
| Degree to which the medics took your problem seriously | 94.10 | 95.23 | 94.90 | 96.36 | 95.06 | 96.52 |
| Degree to which the medics listened to you and/or your family | 92.38 | 94.89 | 94.61 | 96.06 | 94.79 | 96.18 |
| Skill of the medics | 94.89 | 95.33 | 95.02 | 96.21 | 95.17 | 96.76 |
| Extent to which the medics kept you informed about your | 92.00 | 93.79 | 93.37 | 94.76 | 93.52 | 95.03 |
| Extent to which medics included you in the treatment decisions | 92.15 | 93.50 | 92.94 | 94.42 | 93.12 | 94.60 |
| Degree to which the medics relieved your pain or discomfort | 86.87 | 91.38 | 90.79 | 92.11 | 90.98 | 92.52 |
| Medics' concern for your privacy | 92.39 | 94.30 | 94.06 | 95.41 | 94.04 | 95.56 |
| Extent to which medics cared for you as a person | 93.57 | 94.87 | 94.58 | 95.96 | 94.74 | 96.18 |
| Professionalism of the staff in our billing office | 85.73 | 89.84 | 89.47 | 91.09 | 89.88 | 91.09 |
| Willingness of the staff in our billing office to address your | 86.03 | 89.69 | 89.46 | 91.37 | 89.70 | 91.20 |
| How well did our staff work together to care for you | 94.73 | 94.59 | 94.33 | 96.00 | 94.30 | 96.05 |
| Extent to which our staff eased your entry into the medical | 94.88 | 94.66 | 94.40 | 95.88 | 94.54 | 96.06 |
| Appropriateness of Emergency Medical Transportation treatment | 93.81 | 94.52 | 94.35 | 95.76 | 94.38 | 95.75 |
| Extent to which the services received were worth the fees | 84.52 | 90.04 | 89.76 | 91.08 | 89.68 | 90.71 |
| Overall rating of the care provided by our Emergency Medical | 93.90 | 94.42 | 94.12 | 95.85 | 94.26 | 95.77 |
| Likelihood of recommending this ambulance service to others | 92.52 | 93.94 | 93.68 | 95.10 | 93.77 | 95.05 |
| Overall Score | 91.87 | 93.40 | 93.15 | 94.59 | 93.24 | 94.71 |





Benchmark Comparison

This section of the report is based off your overall score for the YTD 12-month time period, compared to other benchmark compare groups. An aggregate rolling score is needed to provide stability to the overall score ranking for more meaningful comparisons to other benchmark groups. Each month, the last month in the 12 month period is dropped and the newest month is added. An organization must have a minimum of 100 surveys to be eligible for ranking.

| Number of organizations in compare group |
|--|
| Minimum Score |
| Maximum Score |
| Mean Score |
| Your Percentile |
| Your Rank |

| Your Company | Total DB | Similar Sized | Texas | CAAS | ACE |
|-----------------|----------|---------------|-------|-------|-------|
| | 215 | 50 | 19 | 47 | 13 |
| 26.52 | 1.00 | 1.00 | 17.25 | 1.00 | 17.25 |
| 100 | 100 | 100 | 100 | 100 | 100 |
| 92.91 | 93.13 | 90.23 | 94.08 | 92.72 | 94.20 |
| | 48th | 56th | N/A | 51st | 44th |
| | 44 | 9 | N/A | 18 | 6 |

 $\begin{tabular}{ll} \textbf{Minimum Score -} & \textbf{This is the lowest score in the benchmark group.} \end{tabular}$

Maximum Score - This is the highest score in the benchmark group.

Mean Score - This is where your mean score ranks against others in the compare group.

Your Percentile - This is the percentage of scores that fall below your mean score.

Your Rank - This is where your mean score ranks against others in the compare group.



Cumulative Comparisons

This section lists a synopsis of the information about your individual questions and overall scores over the entire lifetime of the dataset. The first column shows the company score and the second column details the total database score.

| Overall Facility Rating | Your Score 93.36 | Total DB 92.39 |
|---|------------------|-----------------------|
| Dispatch | 93.38 | 92.21 |
| Helpfulness of the person you called for ambulance service | 93.71 | 92.85 |
| Concern shown by the person you called for ambulance service | 93.57 | 92.61 |
| Extent to which you were told what to do until the ambulance | 92.86 | 91.18 |
| Ambulance | 93.34 | 92.02 |
| Extent to which the ambulance arrived in a timely manner | 93.59 | 92.21 |
| Cleanliness of the ambulance | 96.33 | 94.47 |
| Comfort of the ride | 88.81 | 87.62 |
| Skill of the person driving the ambulance | 94.65 | 93.80 |
| Medic | 94.32 | 93.34 |
| Care shown by the medics who arrived with the ambulance | 95.13 | 94.35 |
| Degree to which the medics took your problem seriously | 95.08 | 94.26 |
| Degree to which the medics listened to you and/or your family | 94.73 | 93.95 |
| Skill of the medics | 95.46 | 94.36 |
| Extent to which the medics kept you informed about your treatment | 93.94 | 92.57 |
| Extent to which medics included you in the treatment decisions (if | 93.58 | 92.35 |
| | 90.37 | 90.66 |
| Degree to which the medics relieved your pain or discomfort | 90.37 | |
| Degree to which the medics relieved your pain or discomfort Medics' concern for your privacy | 95.25 | 93.34 |
| | | 93.34 94.23 |





Cumulative Comparisons (Continued)

| | Your Score | Total DB |
|--|------------|----------|
| Overall Facility Rating | 93.36 | 92.39 |
| Billing Office Staff | 87.4 | 88.73 |
| Professionalism of the staff in our billing office | 87.45 | 88.71 |
| Willingness of the staff in our billing office to address your needs | 87.36 | 88.75 |
| Overall Experience | 93.92 | 92.51 |
| How well did our staff work together to care for you | 95.47 | 93.47 |
| Extent to which our staff eased your entry into the medical facility | 95.46 | 93.60 |
| Appropriateness of Emergency Medical Transportation treatment | 94.98 | 93.39 |
| Extent to which the services received were worth the fees charged | 87.84 | 87.88 |
| Overall rating of the care provided by our Emergency Medical | 94.91 | 93.56 |
| Likelihood of recommending this ambulance service to others | 94.89 | 93.18 |





Top Box Comparisons

The Top Box Analysis displays the number of responses for the entire survey by question and rating. The Top Box itself shows the percentage of "Very Good" responses, the highest rating, for each question. Next to the company rating is the entire EMS DB rating for those same questions.

| | Very Poor | Poor | Fair | Good | Very Good | Company % Very Good | EMS DB % Very Good |
|--|--------------|------|------|------|--------------|---------------------------|-----------------------|
| Overall Company Rating | 34 | 32 | 122 | 500 | 2310 | 77.05% | 79.47% |
| Dispatch | 0 | 2 | 14 | 76 | 295 | 76.23% | 78.52% |
| Helpfulness of the person you called for ambulance service | 0 | 0 | 5 | 20 | 106 | 80.92% | 79.87% |
| Concern shown by the person you called for ambulance service | 0 | 1 | 2 | 28 | 99 | 76.15% | 79.53% |
| Extent to which you were told what to do until the ambulance arrived | 0 | 1 | 7 | 28 | 90 | 71.43% | 76.18% |
| Ambulance | 7 | 7 | 21 | 97 | 383 | 74.37% | 77.77% |
| Extent to which the ambulance arrived in a timely manner | 2 | 1 | 8 | 25 | 94 | 72.31% | 78.12% |
| Cleanliness of the ambulance | 1 | 1 | 2 | 20 | 107 | 81.68% | 83.16% |
| Comfort of the ride | 2 | 5 | 9 | 29 | 83 | 64.84% | 67.86% |
| Skill of the person driving the ambulance | 2 | 0 | 2 | 23 | 99 | 78.57% | 81.93% |
| Medic | 18 | 10 | 37 | 178 | 926 | 79.21% | 82.51% |
| Care shown by the medics who arrived with the ambulance | 2 | 1 | 4 | 15 | 109 | 83.21% | 85.19% |
| Degree to which the medics took your problem seriously | 2 | 1 | 2 | 16 | 110 | 83.97% | 85.50% |
| Degree to which the medics listened to you and/or your family | 2 | 1 | 5 | 19 | 104 | 79.39% | 84.47% |
| Skill of the medics | 0 | 1 | 2 | 20 | 109 | 82.58% | 85.05% |
| Extent to which the medics kept you informed about your treatment | 2 | 1 | 5 | 21 | 102 | 77.86% | 80.75% |





Top Box Comparisons (Continued)

| | Very Poor | Poor | Fair | Good | Very Good | Company % Very Good | EMS DB % Very Good |
|--|--------------|------|------|------|--------------|---------------------------|-----------------------|
| Overall Company Rating | 34 | 32 | 122 | 500 | 2310 | 77.05% | 79.47% |
| Extent to which medics included you in the treatment decisions (if applicable) | 2 | 1 | 3 | 22 | 96 | 77.42% | 80.56% |
| Degree to which the medics relieved your pain or discomfort | 6 | 0 | 8 | 28 | 87 | 67.44% | 75.35% |
| Medics' concern for your privacy | 1 | 2 | 4 | 21 | 100 | 78.12% | 81.23% |
| Extent to which medics cared for you as a person | 1 | 2 | 4 | 16 | 109 | 82.58% | 84.49% |
| Billing Office Staff | 3 | 4 | 19 | 46 | 119 | 62.30% | 67.20% |
| Professionalism of the staff in our billing office | 2 | 2 | 9 | 24 | 61 | 62.24% | 66.93% |
| Willingness of the staff in our billing office to address your needs | 1 | 2 | 10 | 22 | 58 | 62.37% | 67.46% |
| Overall Experience | 6 | 9 | 31 | 103 | 587 | 79.76% | 80.61% |
| How well did our staff work together to care for you | 0 | 1 | 3 | 18 | 106 | 82.81% | 82.18% |
| Extent to which our staff eased your entry into the medical facility | 0 | 0 | 3 | 19 | 100 | 81.97% | 81.85% |
| Appropriateness of Emergency Medical Transportation treatment | 1 | 1 | 4 | 16 | 103 | 82.40% | 82.23% |
| Extent to which the services received were worth the fees charged | 2 | 5 | 11 | 17 | 65 | 65.00% | 72.18% |
| Overall rating of the care provided by our Emergency Medical Transportation service | 1 | 1 | 4 | 17 | 108 | 82.44% | 82.76% |
| Likelihood of recommending this ambulance service to others | 2 | 1 | 6 | 16 | 105 | 80.77% | 82.43% |

